2023

# Monthly Monitoring Report - SEPTEMBER 2023

Compiled by : Regional Services Division, IGNOU Hqrs, Maidan Garhi New Delhi 110068

#### **MMR September 2023**

# Contents

HIGHLIGHTS OF MMR - SEPTEMBER 2023	7
EXECUTIVE SUMMARY	10
MMR SEPTEMBER 2023 – Executive Summary	11
Promotional, Extension and Outreach Activities	11
Table 1 Summary of promotional and publicity activity (Online and offline)	12
Table 2 Summary of efforts made by RCs to reach out to the disadvantaged communities	13
Table 3 Summary of extension activity for sensitizing and collaborative activity by regional centres	15
Press Releases Issued	15
Meetings, Trainings & Orientation Programme at Regional Centre	16
Table 4 Summary of Capacity building and training programme organised by RCs	17
Strengthening/Establishing LSCs and Exam centres	17
Table 5 Summary of strengthening of LSCs related activities	18
Regional Centres and Learners Support Centres Activities	19
Table 6 Summary of IM organised meetings for online and ODL programme	19
Table 7 Summary of academic counselling sessions organised by RCs	20
Table 8 Summary of Project Viva-voce organised by RCs	21
Table 8 Summary of Project Viva-voce organised by RCs  Table 9 Summary of assignment evaluation and awards transmission	22
Monitoring of Study Centres Activities	
Table 10 Summary of monitoring activity (Induction Meetings)	
Table 11 Summary of monitoring activity (Exam related activities)*	25
Student Support Services	25
Table 12 Summary of student support service-related activities	
Research and Academic Development Activities	27
Expenditure of Regional Centres	28
Table 13 Item-wise summary of expenses	28
Expenditures for Functioning of Learner Support Centres	33
Staff strength at the Regional Centres	35
Ratio – Expenditure, Enrolment and Staff	37

Social Media Use	40
Table 14 Summary of use of social media during the month	40
PART I - PROMOTIONAL, EXTENSION AND OUTREACH ACTIVITIES	44
Table 15 Regional centre wise number of promotional and publicity initiatives in SEPTEMBER 2023	45
Table 16 Regional centre wise efforts for reaching out to the disadvantage communities	47
Table 17 Regional centre wise sensitising, collaborative and extension activities for sensitizing learn	ners and
other stakeholders to social and sustainable development issues leading to inclusive society in SEP	TEMBER 2023
	49
Table 18 Regional centre wise number of press releases/ published by Regional Centers in SEPTEM	BER 202351
PART II - MEETINGS, TRAININGS & ORIENTATION PROGRAMME AT	
REGIONAL CENTRE	
Table 19 Regional centre wise number of In-house meetings held in SEPTEMBER 2023	54
Table 20 Regional centre wise number of meeting with Hqrs and RSD - Participated/Interacted in S	
Table 21 Regional centre wise number of capacity building and training programme organised in SE 2023	
PART III – STRENGTHENING OF LSCS & ECS	
Table 22 Regional centre wise expansion/strengthen of study centers in SEPTEMBER 2023	61
PART IV – ACTIVITIES AT RCS & LSCS	63
Table 23 Regional centre wise number of inductions meetings (IM) organized for the students of O	NLINE and
ODL Programme (Face to face & online both) in SEPTEMBER 2023	64
Table 24 Regional centre wise number of academic counseling sessions for theory courses organize centers for ODL Prog (Online & F2f mode), Practical courses for ODL Prog and academic counselling	g for Online
programme in SEPTEMBER 2023	
Table 25 Regional centre wise number of Programme for which Project viva – voce held at Regiona to face mode & Online mode) for ODL programme in SEPTEMBER 2023	
Table 26 Regional centre wise number of assignments received and awards transmitted by RCs/LSC	
mode and online mode for ODL and ONLINE programme in SEPTEMBER 2023	70
PART V – MONITORING OF STUDY CENTRES ACTIVITIES	72
Table 27 Regional centre wise number of Induction Meeting (IM) attended by officials of RC in ON	LINE and face
to face mode in SEPTEMBER 2023	73
Table 28 Regional centre wise number of academic counseling sessions visited/monitored by offici	als of RC in
SEPTEMBER 2023	75
Table 29 Regional centre wise number of TEE centers visited/monitored by RC (Please submit this i	nformation
only if the activity was done in the month for which you are reporting.) in SEPTEMBER 2023	77
PART VI – STUDENT SUPPORT SERVICES	79
Table 30 Regional Centers wise students queries handled through various modes in SEPTEMBER 20	
Table 31 Regional Centre wise total number of students' queries handled in SEPTEMBER2023	
Table 32 Regional Centers wise number of SMSs utilized for students support in SEPTEMBER 2023.	
Table 33 Regional centers wise number of grievance redressal camp(s) organized by RCs/LSCs in or	
to face mode in SEPTEMBER 2023	

PART VII - ACADEMIC ACTIVITIES BY REGIONAL CENTRE	87
Table 34 Regional centers wise number of research and professional development by regional center a	cademics
in SEPTEMBER 2023.	88
PART VIII -ACCOUNTS & FINANCE	90
Table 35: Regional Centre wise total expenditure in SEPTEMBER 2023.	
Table 36 Regional Centre wise expenditure on Salaries of Regular Staff in SEPTEMBER 2023	
Table 37 Regional Centre wise expenditure on salaries of DW staff in SEPTEMBER 2023	
Table 38 Regional Centre wise expenditure on Regional Centre' Security in SEPTEMBER 2023	
Table 39 Regional Centre wise expenditure on rent of Regional Centre' Building in SEPTEMBER 2023	
Table 40 Regional Centre wise expenditure on tours and travels in SEPTEMBER 2023	
Table 41 Regional Centre wise expenditure on meetings/orientations/workshops' in SEPTEMBER 2023.	
Table 42 Regional Centre wise expenditure on Printing/Publicity etc in SEPTEMBER 2023	
Table 43 Regional Centre wise other expenditure in SEPTEMBER 2023.	107
PART IX - EXPENDITURES ON FUNCTIONING OF LEARNER SUPPORT CE	NTERS
	109
Table 44 Regional Centre wise expenditure on payment of salaries of Part-time functionaries of LSCs in	
SEPTEMBER 2023.	
Table 45 Regional Centre wise expenditure on payment for Counseling, Assignment Evaluation, Practic	
SEPTEMBER 2023.	
Table 46 Regional Centre wise expenditure on the functioning (salaries + counseling, assignments, eval	
LSCs in SEPTEMBER 2023.	
PART X - STAFF STRENGTH	116
Table 47 Regional Centre wise staff strength in SEPTEMBER 2023.	117
PART XI – RATIO: EXPENDITURE, ENROLMENT AND STAFF	119
Table 48 Expenditure – staff ratio in the SEPTEMBER 2023	120
Table 48 Expenditure – staff ratio in the SEPTEMBER 2023	121
Table 50 Enrollment (Fresh) – staff ratio in the SEPTEMBER 2023	123
	~
PART XII – USE OF DIGITAL MEDIA PLATFORMS BY REGIONAL CENTRE	
Table 51 Regional Centre wise Digital Media Platforms used	
Table 52 Regional Centre wise links of Facebook Page	
Table 53 Regional Centre wise usage of Facebook in SEPTEMBER 2023	
Table 54 Regional Centre wise Twitter Handles and their links	
Table 55 Regional Centre wise usage of Twitter in SEPTEMBER 2023	134
Table 56 Regional Centre wise links of Youtube Channel	
Table 57 Regional Centre wise usage of Youtube	138
Annexure I Other Events organized by the RC	140
Bhopal	141
Bhubaneswar	149
Bijapur	153
Darbhanga	163
Delhi 2	168
Guwahati	173

Jaipur	175
Jorhat	181
Koraput	182
NOIDA	183
Patna, Darbhanga and Bhagalpur	188
Raipur	192
Ranchi	194
Srinagar	201
Varanasi	202
Vatakara	205
nnexure II Item-wise Expenditure of Regional Centers	209



#### **Monthly Monitoring Report for the month of SEPTEMBER 2023**

The Regional Services Division (RSD) regularly monitors the activities undertaken by the 57 Regional Centres. The RCs undertake various routine activities throughout the year such as promotional-publicity, admissions, examinations, strengthening of learner support centers, monitoring of learner support centers, conduct of academic counselling sessions and induction meetings. RSD obtains monthly data of all the above stated activities from Regional Centers and compiles them as monthly monitoring reports. In addition, the academics of the RC participate in different research and professional development activities which are also collected and compiled in the MMR.

In the last one-two years, the University has transitioned from the ODL to Online mode of programme delivery for which learner support is provided through a wide range of electronic media and digital platforms by the RCs. Further various schemes of the GOI are implemented by the RCs which are UBA, SBA, EBSB, AKAM, HGT etc. In view of this, the MONTHLY MONITORING REPORT format has been modified from January 2023 in line with new activities including the requirement of NAAC matrices which have been shared by CIQA.

**Report on activities**: Regional Centers ask to share reports of activity/events like Promotional, Induction, Coordinator meetings, Orientation Programme, Seminar, Extension outreach programme, UBA, ECP, innovation etc with GEOTAG pictures in MS Word format.

The Monthly Monitoring Report (MMR) for the month of **SEPTEMBER 2023** has been compiled by the RSD. The MMR has been presented under various subheadings outlining the Academic Activities of Regional Centers and Learner Support Centers. Further, various Finance & Accounts related matters, i.e., expenditures incurred by Regional Centers and Learner Support Centers have been analyzed. The major components of analysis outlined in the reports have been mentioned below:

- **1.) Promotional, Extension, Outreach Activities & Press release:** The analysis includes Digital promotional initiatives/activities like use of digital platforms to enhance outreach. Other analyses include the number of press / media publicity releases. Further, the analysis includes meetings/orientation programs through digital platforms for LSC functionaries.
- **2.) Meeting Training & Orientation Programme:** In this section, the information about inhouse meetings, meetings with hqrs, capacity building of LSCs functionaries and orientation programme of the academic counsellors are included. In addition, training programme orgnised for academic counselros and students of handling of Learning Management System (LMS) is also included.
- **3.)** Strengthening/Establishing LSCs and Exam centres: This part consists of the opening of new LSC in the region, activation of new programme at the existing study centers, and

- empanelment of academic counsellors. Besiudes, establishment of exam centers are included whenever activity carried out.
- **4.) Regional Centres and Learners Support Centres Activities:** The section covers a large number of activities such as induction meetings organised, holding academic counselling sessions for theory and practical courses, project viva-voce held, and assignments submitted and awards transmitted to the hqrs for ODL as well as online programme.
- 5.) Monitoring of Study Centres & Exam Centers Activities: The section includes participation of regional centers officials during induction meetings, monitoring of counselling sessions held at Learner Support Centers as well as in online mode for ODL and online programme, virtual and physical monitoring of exam centers during the examinations.
- **6.) Student Support Activities**: This part consists of the number of student queries handled, utilization of SMS for communication with students and grievance redressal camps organised by regional centers.
- **7.) Research & Academic Development Activity:** This point of analysis encompassed Faculty Development Programme, Webinar/Seminar organized/participated, Radio/TV program etc.
- **8.)** Expenditure of Regional Centers (Accounts & Finance): The expenditure incurred for operations of Regional Centers and Learner Support Centers have been analyzed. For the Regional Centre, the points of analysis included Regular Staff Salary, Daily Wage payment, Security, Building Rent, Travel and hiring of taxi, Printing/Publicity, Meeting/workshop/Orientation Programme etc. For the Learner Support Centers, the expenditure was analyzed on the basis of Salary of Part Time functionaries and Counseling, Assignment Evaluation, Practical's etc
- **9.) Staff Strength at Regional Centers:** This part of the report consists of staff strength including academic, non-academic, daily wagers and security personnels posted at regional center.
- **10.) Ratio-Staff, Enrollment, & Expenditure:** Ratio between Staff-enrollment, Staff-expenditure; and Enrollment-expenditure are included.
- **11.**) **Use of social media:** In this section details about the use of various digital and social media by the Regional Centers are included.
- **12.) Other Events**: In addition to the above sections, brief reports on the various events that were held during reporting month were included in the "Other Events" section of MMR.

# **Highlights of MMR - SEPTEMBER 2023**

Particulars	Numbers
Number of general publicity initiative/activities to enhance outreach - Face to face	94
Number of general publicity initiative/activities to enhance outreach - <b>ONLINE</b> mode	646
Number of programme specific publicities - Face to face mode	30
Number of programme specific publicities - <b>ONLINE</b> mode	101
Efforts for reaching out to the persons who do not have access to higher education	
(Disadvantaged communities egPH, SC/ST, Women etc.) - Face to face mode	25
Efforts for reaching out to the persons who do not have access to higher education	
(Disadvantaged communities egPH, SC/ST, Women etc.) - ONLINE	15
Extension activities for sensitizing learners and other stakeholders to social and	
sustainable development issues leading to inclusive society - Face to face mode	24
Extension activities for sensitizing learners and other stakeholders to social and	
sustainable development issues leading to inclusive society - <b>ONLINE</b> mode	11
Collaborative extension and outreach Programs (If any)	20
Number of press releases/ published	220
In-house meetings at RC	188
No. of Meeting with Hqrs and RSD - Participated/Interacted	179
Number of Coordinators Meetings organized by RC	28
Number of orientation Programmer for academic counselors (ACs) organized by RC	8
Number of orientation Programme for study centers functionaries organized by RC	10
Training programme organized for handling of Learning Management System (LMS) for	F 1.05
academic counselors, Students and RC functionaries.	4
Number of New Study Centers notified/opened	4
Number of New Programmes activated at existing LSCs	W 1
Number of new academic counselors empaneled in the reporting month	547
Number of exam centers established for online examinations and ODL exams in the	206
region (If the activity was done during the reporting month)	200
Number of Exam centers for Entrance test established in the region (If the activity was	0
done during the reporting month)	_
· · · · · · · · · · · · · · · · · · ·	
Number of inductions meetings organized for the students of <b>ONLINE</b> Programme.	27
Number of inductions meetings organized for students of <b>ODL</b> Prog ( <b>ONLINE</b> mode)	100
Number of inductions meetings organized for ODL Prog - (Face to face mode)	44
Number of academic counseling sessions for theory courses organized by study centers	7723
for ODL Prog - (ONLINE modes)	
Number of academic counseling sessions for theory courses organized by study centers	2532
for ODL Prog - ( <u>Face to face</u> mode)	
Number of academic counseling sessions for practical courses organized by study	2415
centers for <b>ODL</b> Prog	
Number of counseling sessions organized for <b>ONLINE</b> Programme	187
Number of Programme for which Project viva – voce held at Regional Center (Face to	275
<u>face mode &amp; Online mode</u> ) - ODL Prog.	

Number of Programme for which Project viva – voce held for <b>ONLINE</b> Prog.	17
Number of Assignments received by RCs/LSCs in Offline mode	1859484
Number of Assignments received by RCs/LSCs in Online mode	401712
No. of Assignments awards transmitted to Hqrs during reporting month	1483435
Number of Assignments submitted by students of <b>ONLINE</b> Programme	6429
Number of Assignments awards transmitted to Hqrs during reporting month (ONLINE	2400
Programme)	
Number of Induction Meeting(s) attended by officials of RC (ONLINE mode)	117
Number of Induction Meeting(s) attended by officials of RC (Face to face mode)	59
Number of academic counseling sessions visited/monitored by officials of RC.	359
Number of TEE centers visited/monitored by RC (If the activity was done during the	2
reporting month)	
Number of TEEP centers visited/monitored by RC (Please submit this information only	27
if the activity was done in the month for which you are reporting)	
Number of entrance exam centers visited/monitored by RC (If the activity was done	0
during the reporting month)	
By Post	9398
Email	119573
Phone	47476
i-GRAM	44555
Face-to-Face Queries	59923
Face Book	841
Twitter	568
RTI	125
Court Cases	18
Any other	2217
Total	284694
Number of Grievance Redressal Camp(s) organized by RCs/LSCs - (ONLINE mode)	48
Number of Grievance Redressal Camp(s) organized by RCs/LSCs - (face to face mode)	21
Total	69
IGNOU programmes for New Admission	187052
Deficiency in the Fresh Admission Forms	83041
Confirmation of New Admission	1909
Information regarding Induction Meeting	18330
Submission of Re - registration	74217
Confirmation of Re - registration	22384
Face to Face Counseling schedule	24014
Collection of study material	12014
Submission of assignment	15825
Term End Examination Hall Ticket	44669
Practical Examinations	14278
Project Viva Voce, workshop	472
Declaration of the term end examination result	0
Placement activities	13125
Convocation/degree	258083

Any other	59417
Total	828830
Systemic Research Activity (ies) performed on strengthening of the Open and Distance	4
Learning	
Research Article(s) Published	7
Conference Organized	11
Conference Attended	48
Faculty Development Programme(s) Organized	1
Faculty Development Programme(s) Attended	1
Participation in Interactive Radio Counseling Session (Gyan Vani/ AIR)	17
Participation in Doordarshan/ Other Electronic Media Channel programmes	20
Participation in Career Counseling Programme	1
Total	110
Regular Staff Salary	68845111
Daily Wage payment	11230018
Security	2445037
Building Rent	4490283
Travel and hiring of taxi	373843
Meeting/ workshop/Orientation Programme etc	97375
Printing/Publicity	464889
LSC/PSC/SSC Payments (Salary of Part Time functionaries)	34225216
LSC/PSC/SSC Payments (Counselling, Assignment Evaluation, Practical's etc)	51021474
Other Expenditure	53450250
Total	226643496
Academic Staff	141
Non Academic Staff	377
Daily Wage staff Engaged at Regional Centre	394
Daily Wage staff Engaged at Ware House	24
Security Guard	161
Total	1097
Number of Posts on the RC Facebook Page for the month:	3996
Total Number of Likes on the RC Facebook Page:	173545
Total Number of followers of the RC Facebook Page:	257758
Number of posts on Twitter for the month:	8895
Total Number of followers of the RC Twitter handle:	45870
Number of posts on Youtube during the month:	121
Total Number of subscribers of the RC Youtube channel:	163198

• Data from RC Jodhpur has not been received till 16.11.2023 (15:31hrs)



#### **MMR SEPTEMBER 2023 – Executive Summary**

The analysis for MMR SEPTEMBER 2023 is completely based on the data provided by the Regional Centres. As per the practice, the data for the Monthly Monitoring Report (MMR) was received through a filled-in format as well as through the Google Form. Both were received online. The MMR format which was in used earlier has been modified from SEPTEMBER 2023. Some new features have been included in the MMR format.

The data received from 57 Regional Centres have been analysed in this Executive Summary for MMR- SEPTEMBER 2023. The analysis has been done under various subheadings for Promotional, extension and outreach activities of the Regional Centres, and Learner Support Centres. Further, various Finance & Accounts related matters, i.e., expenditures incurred by Regional Centres and Learner Support Centres have been analysed. Information related to academic and professional development of the academics of the regional centres has been also compiled and analysed. Immediately following the Executive Summary, data tables pertaining to various activities have been provided. Thereafter, a brief summary of the events held across the country has been provided along with the pictures of those programs.

# **Promotional, Extension and Outreach Activities**

During the month of SEPTEMBER 2023, Regional Centres organized various promotional and publicity activities. During this time general publicity initiative/activities to enhance outreach, programme specific publicities, efforts for reaching out to the persons who do not have access to higher education like disadvantaged communities e.g., PH, SC/ST, Women etc have been organised by the Regional Centres.

Summary of general and specific publicity and promotional activities carried out in face-to-face mode and online mode has been given in

Table 1. A total of <u>871</u> such activities have been undertaken across all 57 Regional Centres. The list of top ten regional centres in has been given in Figure 1.

Regional centre-wise **general and specific publicity and promotional derives** carried out in online mode as well as face to face have been given in Table 15. Summary of total number such activities has been given in Table 1.

Table 1 Summary of promotional and publicity activity (Online and offline)

S. No.	Particulars	Number	% of total
1	Number of general publicity initiative/activities to enhance outreach -		
	Face to face mode	94	10.79
2	Number of general publicity initiative/activities to enhance outreach -		
	ONLINE mode	646	74.17
3	Number of programme specific publicities - Face to face mode	30	3.44
4	Number of programme specific publicities - ONLINE mode	101	11.6
	Total	871	100

Top ten RCs in organising promotional and publicity drives during SEPTEMBER 2023 has been given in Figure 1.

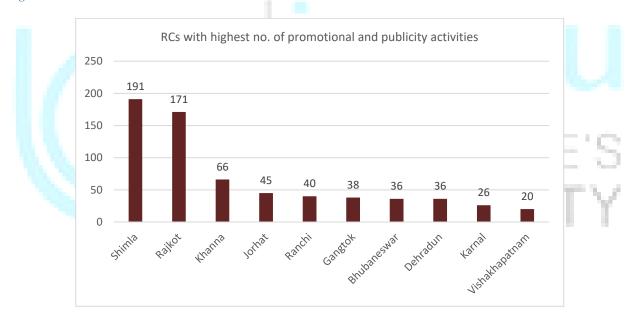
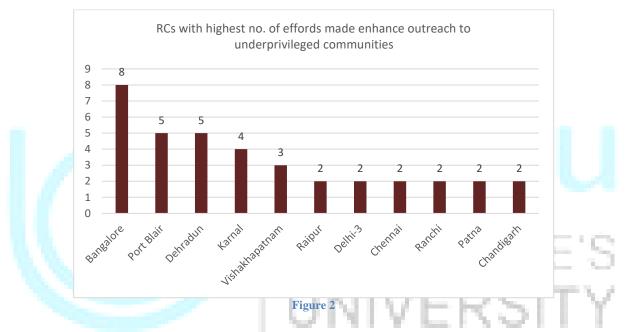


Figure 1

The efforts to enhance <u>outreach to underprivileged communities like PH, SC/ST, women</u>, etc. are another component in this area. This item has been included separately in the MMR format from January 2023. Summary of such activities is given in Table 2. A total <u>40</u> such activities were carried out by the RCs. Figure 2 depicts the outreach efforts made by the top ten centres. RC wise efforts for reaching out to the disadvantaged communities in online mode as well as face to face have been given in Table 16.

Table 2 Summary of efforts made by RCs to reach out to the disadvantaged communities

S. No.	Particulars	Numbers	% of total
1.	Efforts for reaching out to the persons who do not have access to higher education (Disadvantaged communities egPH, SC/ST, Women etc.) - Face to face mode	25	62.5
2.	Efforts for reaching out to the persons who do not have access to higher education (Disadvantaged communities egPH, SC/ST, Women etc.) - ONLINE mode	15	37.5
	Total	40	100



In addition, <u>extension activities for sensitizing learners and other stakeholders to social and sustainable development issues</u> leading to an inclusive society, as well as extension and outreach programs carried out by the regional centres in collaboration both in online and face-to-face modes, were also considered in the MMR for SEPTEMBER 2023. A total <u>55</u> such activities were reported by the RCs (<u>Table 3</u>). RC wise number of activities has been given in <u>Table 17</u> Regional centre wise <u>sensitising</u>, <u>collaborative and extension activities for sensitizing learners and other</u>

stakeholders to social and sustainable development issues leading to inclusive society in SEPTEMBER 2023

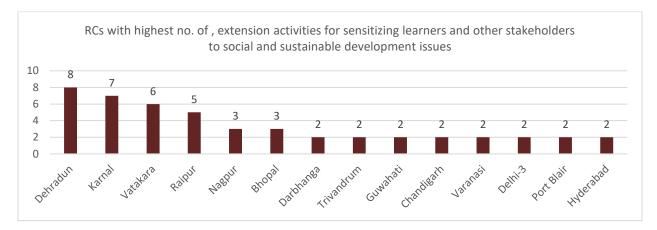
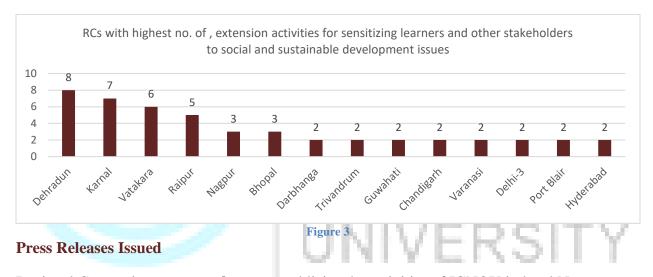


Figure 3 depicts the list of top ten regional centres organised extension activities higher side.



**Table 3** Summary of extension activity for sensitizing and collaborative activity by regional centres.

S. No.	Particulars	Numbers	% of total
1.	Extension activities for sensitizing learners and other		
	stakeholders to social and sustainable development issues		
	leading to inclusive society - Face to face mode	24	43.64
2.	Extension activities for sensitizing learners and other stakeholders to social and sustainable development issues		
	leading to inclusive society - ONLINE mode	11	20
3.	Collaborative extension and outreach Programs (If any)	20	36.36
	Total	55	100



Regional Centres issue **press releases** to publicize the activities of IGNOU in local Newspapers. List of top ten Regional Centres are given in Figure 4. A total of 220 press releases/media coverages were reported during SEPTEMBER 2023 across the Regional Centres (Table 18).

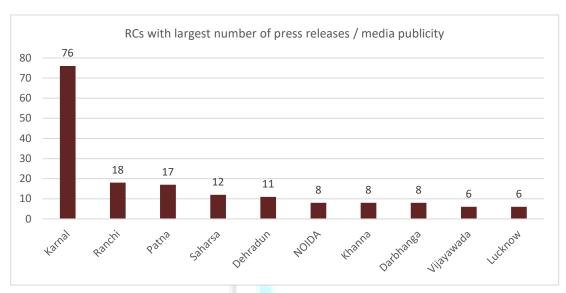


Figure 4

#### Meetings, Trainings & Orientation Programme at Regional Centre

In order to deliberate on various activities at the regional centres, all regional centres had 188 official in-house meetings during SEPTEMBER 2023 (Table 19). Regional Centres having highest number of in-house meetings are given in Figure 5.

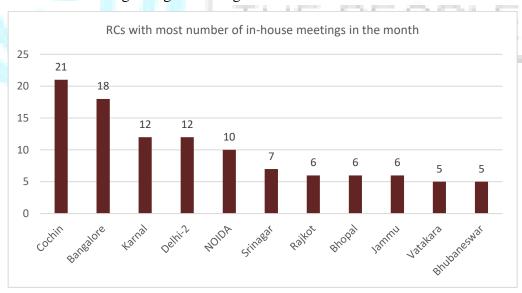


Figure 5

<u>Capacity building and the orientation</u> of part-time functionaries appointed in the learner support centres (LSC) are some of the key activities of regional centres. During the month of SEPTEMBER 2023, a total of <u>50</u> such activities were undertaken across the regional centres (Table 21). This category involves meetings and orientation of coordinators and PICs of study centres, training of other part-time functionaries, orientation of academic counsellors and a new item which has been included in the MMR from January 2023 is the training programme organized by regional centres for handling of Learning Management System (LMS). The training on LMS were organised by regional centres Chandigarh, Dehradun, Siliguri. List of the regional centres who organised the highest number of such activities is given in Figure 6.

**Table 4** Summary of Capacity building and training programme organised by RCs

S. No.	Particulars	Numbers	% of Total
1	Number of Coordinators Meetings organized by RC	28	0.56
2	Number of orientation Programmer for academic counselors (ACs) organized by RC	8	0.16
3	Number of orientation Programme for study centers functionaries organized by RC	10	0.2
4	Training programme organized for handling of Learning Management System (LMS) for academic counselors, Students and RC functionaries.	40	0.08
	Total	50	100

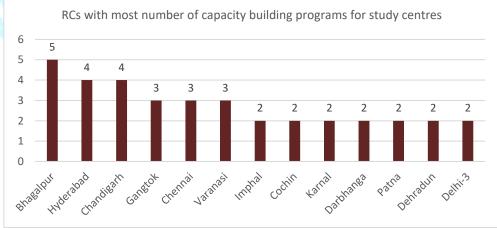


Figure 6

#### Strengthening/Establishing LSCs and Exam centres

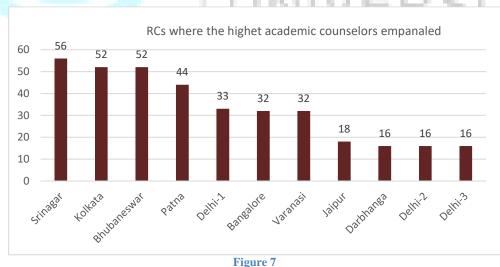
The items, which have been undertaken in this section, are - Number of new study centres notified/opened, New Programmes activated at existing LSCs, Number of new academic

counsellors empanelled, Number of entrance exam centres and term end exam centres established (If the activity was done) in the month for which the report has been submitted. Summary of the activities has been given in Table 5 Summary of strengthening of LSCs related activities.

**Table 5** Summary of strengthening of LSCs related activities

S. no.	Particulars	Numbers	% of total
1.	Number of new study centers notified/opened	4	0.53
2.	Number of new programmes activated at existing study centers	1	0.13
3.	Number of new academic counselors empaneled in the reporting month	547	72.16
4.	Number of exam centers established for online examinations and ODL exams in the region (Please submit this information only if the activity was done in the month for which you are reporting.)	206	27.18
5.	Number of Exam centers for Entrance test established in the region (Please submit this information only if the activity was done in the month for which you are reporting.)	0	0
	Total	758	100

RC wise information related to above activities has been given in Table 22. During the reporting period, a total of 547 academic counsellors were appointed across the regional centres. A list of the top ten regional centres under this category has been given in Figure 7.



Regional centres establish <u>exam centres</u> in their respective regions for holding term end exams or conduct of entrance exam for various academic programme. No activity related to exams has been reported during the month.

#### **Regional Centres and Learners Support Centres Activities**

<u>Induction meeting (IM)</u> is an important event in IGNOU which is held at the Learner Support Centres (LSC) for newly enrolled students. The goal of this meeting is to familiarize newly admitted students with the open and distance learning system and the way it functions.

During the Corona pandemic, the Learner Support Centres organized this activity virtually. Since all COVID-19 restrictions and prohibitions have been lifted across the country. Face to face and physical activities have been restored to normalcy in the institutions and colleges. Accordingly, some of the LSCs also conducted the IM in face-to-face mode. In addition, induction meetings were also organized separately for the students who had enrolled in an online academic programme. Regional centre-wise details of IM have been given in Table 23.

A total 171 induction meetings (IM) were organised during the SEPTEMBER 2023 (Table 6), whereas total 27 inductions meetings were organized in face to face for ODL Programme. A total of 100 IMs were organized for students of the ODL program in Online mode during SEPTEMBER 2023. The university offers academic programme in two different modes – ONLINE mode and Offline (ODL mode). Hence, the Regional Centres were also asked to provide data for the IM organised for the students enrolled in online programme. The regional centres were organised 44 induction meetings for online academic programme. List of top regional centres who have organised the largest number of IM for the students has been given in Figure 8.

Table 6 Summary of IM organised meetings for online and ODL programme

S. No.	Particulars	Total	% of total
1.	Number of inductions meetings organized for ODL Prog - Face to face mode	27	15.79
2.	Number of inductions meetings organized for students of ODL Prog - ONLINE mode	100	58.48
3.	Number of inductions meetings organized for the students of ONLINE Programme.	44	25.73
	Total	171	100

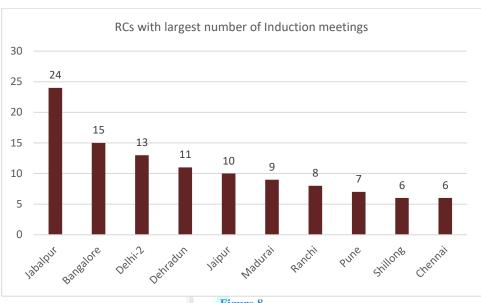


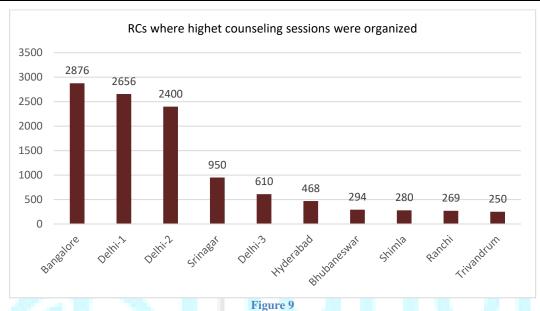
Figure 8

Academic Counselling sessions - The number of academic counselling sessions organised for theory courses for the Open and Distance Learning (ODL) programme in online and face-to-face modes; number of academic counselling sessions organised for practical courses for the ODL program; and the number of academic counselling sessions organised for the online programme are the items that have been taken into consideration separately. As far as the number of academic counselling sessions is concerned, a total 12857 such sessions were organised across the regional centres in the month of SEPTEMBER 2023. Item-wise summary of academic counselling sessions held across the country has been given in Table 7. RC wise details of academic counselling sessions organised for ODL Prog (Online and f2f mode), Practical courses for ODL Prog and academic counselling for Online programme have been given in Table 24. A list of the top regional centres where the maximum number of academic counselling sessions were organized for the ODL program, online program, and for practical courses is given in Figure 9.

Table 7 Summary of academic counselling sessions organised by RCs

S. No.	Particulars	Total no. of	% of total
		sessions	
1	Number of academic counseling sessions for theory courses organized by study centers for ODL Prog -Face to face mode	7723	60.07
2	Number of academic counseling sessions for theory courses organized by study centers for ODL Prog - ONLINE mode	2532	19.69
3	Number of academic counseling sessions for practical courses organized by study centers for ODL Prog	2415	18.78

4	Number of academic counseling sessions organized for ONLINE Programme	187	1.45
	Total	12857	100



<u>Project Viva-voce</u> - During the reporting month, regional centres organised viva – voce for the students of 695 different academic programmes by 57 regional centres. Out of which 275 project viva-voce ware held for the ODL programme and 17 viva-voce for online programme (

Table 8). The list of top regional centres where highest number of project viva-voce was is given

S. No.	Particulars	Total	% of total
1.	Number of ODL Programme for which Project viva – voce held	275	94.18
	at RC - Face to face mode & ONLINE mode	2/5	71.10
2.	Number of ONLINE Programme for which Project viva – voce	17	5.82
	held	1,	2.02
	Total	292	100

in

Figure 10. RC wise status of conduct of Project Viva-voce has been given in Table 25.

Table 8 Summary of Project Viva-voce organised by RCs.

S. No.	Particulars	Total	% of total
3.	Number of ODL Programme for which Project viva – voce held at RC - Face to face mode & ONLINE mode	275	94.18
4.	Number of ONLINE Programme for which Project viva – voce held	17	5.82
	Total	292	100

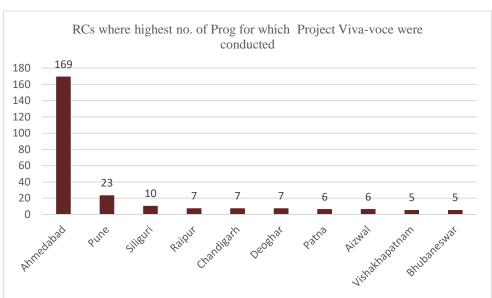


Figure 10

Assignments - The status of evaluation assignments is another item that has been assessed under - number of assignments received by RCs/LSCs, and number of assignment awards transmitted to Hqrs for the ODL programme and online programme during the reporting month. Regional centres have provided information related to assignments received by RCs/LSCs for ODL programme in both offline and online mode separately. Separate data was collected for awards sent by regional centres to the SED as well as assignments received at RCs/LSCs. A separate section has been also created in the MMR format to obtain the status of assignments for the Online Programme. Regional centre-wise status of assignments received and awards transmitted, has been provided in the Table 26. Figure 11 shows the list of top regional centres in terms of handling assignments during the month. Summary of status of assignment received and awards transmitted has been given in Table 9.

Table 9 Summary of assignment evaluation and awards transmission

S. No.	Particulars	Total
1.	Number of Assignments received by RCs/LSCs in OFFLINE mode	1859484
	(Please give total figure of the region)	
2.	Number of Assignments received by RCs/LSCs in ONLINE mode	401712
	(Please give total figure of the region)	
3.	No. of Assignments awards transmitted to Hqrs during reporting month	1483435
4.	Number of Assignments submitted by students of ONLINE Programme	6429
5	Number of Assignments awards transmitted to Hqrs during reporting	2400
3.	month (Online Programme)	2400
	Total	3753460

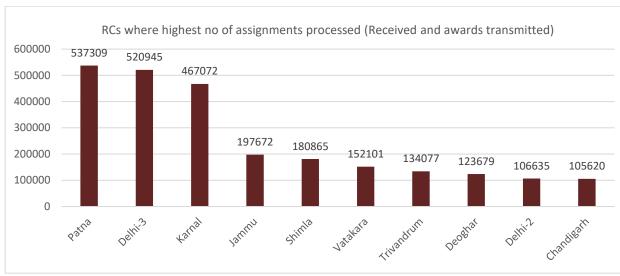


Figure 11

#### **Monitoring of Study Centres Activities**

Monitoring Activities by RCs - Monitoring of functioning of Study Centres is one of the important activities of Regional Centres. Monitoring of academic counselling sessions is an important component of this category. The participation of RCs in the induction meeting (IM) is very important part, as academics from the RCs address the new learners during the <u>induction meeting</u>. In the reporting month, a total 176 IM were addressed and attended by the academics of the regional centres. Top regional centres where the highest number of academics were attended IM have been given in **Error! Reference source not found.**. Regional centres-wise status of induction m eetings attended, academic counselling sessions visited, visit of exam and entrance exam centres has been provided in Table 27. Data of monitoring of academic activities of the study centres has been summarised in Table 10 and Table 11.

**Table 10** Summary of monitoring activity (Induction Meetings)

S. No.	Particulars	Numbers	% of total
	Number of Induction Meeting(s) attended by officials of RC		
1.	(ONLINE mode)	117	66.48
	Number of Induction Meeting(s) attended by officials of RC		
2.	(Face to face mode)	59	33.52
	Total	176	100

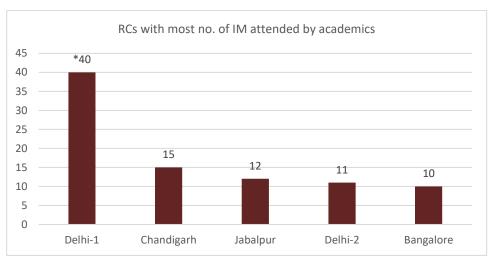


Figure 12

In the month of SEPTEMBER 2023, out of the total of 12857 <u>academic counselling</u> sessions were organised (Table 7). Out of which 359 academic counselling sessions were monitored by the academics of the regional centres, constitutes 2.79% of the total academic counselling sessions (12857) organised (Table 7). Top-ten Regional Centres where the largest number of academic counselling sessions were monitored have been given in Figure 12. Regional centres wise number of sessions monitored has been given in the Table 28.

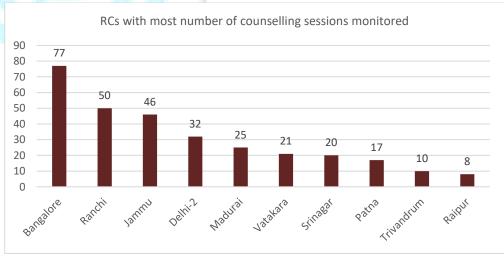


Figure 13

When activity occurs in their respective regions, officials from the regional centres actively participate in visit/monitoring term-end exams (both theory and practical) and entrance examination-related activities. During the period of report, a total 87 such exam centres monitoring

<sup>\*</sup>Clarification from RC Delhi 1 is awaited

activities were carried out by the officials of RCs (Table 11). RC Wise number of exam monitoring visits have been given in the Table 29.

Table 11 Summary of monitoring activity (Exam related activities)\*

S. No.	Particulars	Numbers	% of total
1	Number of TEE centers visited/monitored by RC (Please submit this information only if the activity was done in the month for which you are reporting.)	2	6.9
2	Number of TEEP centers visited/monitored by RC (Please submit this information only if the activity was done in the month for which you are reporting.)	27	93.1
3	Number of entrance exam centers visited/monitored by RC (Please submit this information only if the activity was done in the month for which you are reporting.)	0	0
	Total	29	100

\*Clarification has been sought from RCs

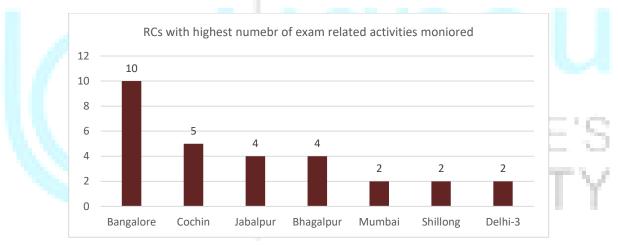


Figure 14

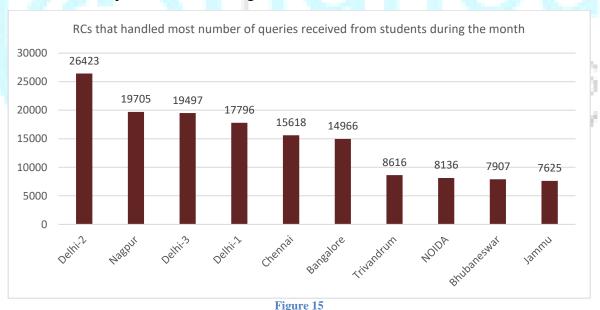
# **Student Support Services**

Resolving students queries by regional centres (Table 30 and Table 31), use of SMS to communicate with the students (Table 32) and holding grievance redressal camps/sessions to interact with the student Table 33 are the parameters which have been analysed in this part of the report. Summary of such activities carried out by the regional centre are given in Table 12.

Table 12 Summary of student support service-related activities

S. No.	Particulars	Numbers	% of total
1.	Total queries	284694	25.57
2.	Total SMS used	828830	74.43
3.	Total grievance	69	0.01
4.	Total items	1113593	100

Handling of student queries and grievances are crucial for effective student support services. All regional centres answer students' issues face-to-face in person as well as via email, telephone, post, Facebook, and other means (Table 30). Table 30 and Table 31 shows the RC-wise information regarding the handling of the total number of students' queries at each regional centre in the month of SEPTEMBER 2023. Across all Regional centres, a total of 284694 queries were handled/addressed, or responded to. The list of top-ten regional centres that attended the maximum number of students' queries is shown in Figure 15. These ten regional centres handled 51.38% of the total number of queries received at regional centres



<u>Use of SMS</u> is an important mode of communication for the regional centres. It is used to communicate important messages to the learners urgently. For this purpose, Regional Centres use the bulk SMS facilities. During the month of SEPTEMBER 2023, a total of 828830 SMS was sent to the students to communicate various types of information to the learners. **Error! Reference s ource not found.** Figure 16 shows the list the regional centres that have used the SMS service the most frequently during the month. RC wise use of SMS has been given in the Table 32.

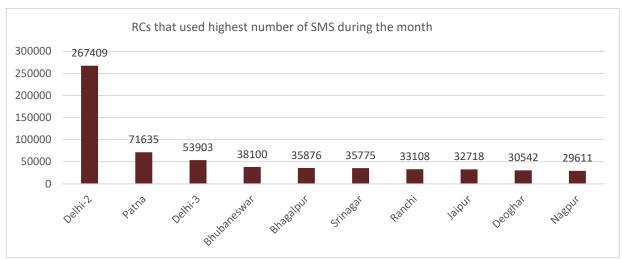
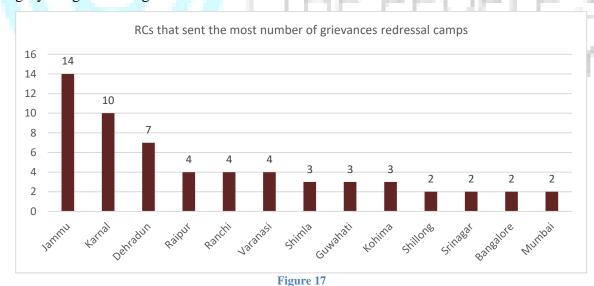


Figure 16

Receiving and resolving student grievances is a crucial part of student support services. During the month, regional centres organized online and face to face mode (offline) grievance redressal camps to address students queries and problems related to their studies. In the month of SEPTEMBER 2023, all together 74 such camps were held by the regional centres (Table 33). Out of 69, 21 have been organised in face-to-face mode and 48 virtual/online sessions had been hold by the regional centres to resolve students' grievances. The list of top ten regional centres in this category are given in Figure 17.



**Research and Academic Development Activities** 

Regional Centre wise Research and Academic Development activities have been given in Table 40. During the month of SEPTEMBER, 2023, Regional Centres reported a total of 110 different

Research and Academic Development activities including Faculty Development Programme, Webinar/Seminar organized/participated, Radio/TV program and so on (Table 34). Indeed, the top ten regional centres (Figure 18) reported a total 83 such activities accounting for 75.45% of the total during SEPTEMBER 2023.

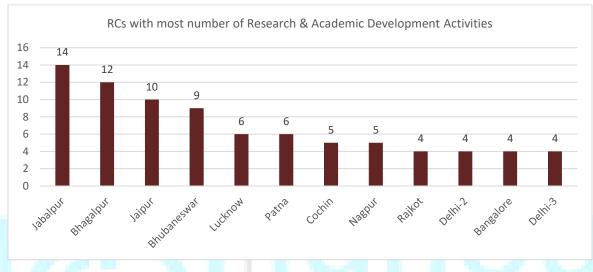


Figure 18

#### **Expenditure of Regional Centres**

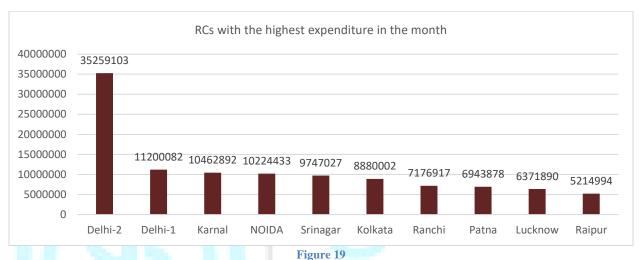
This section of the report deals with the expenses of Regional Centres incurred to meet the functioning of Regional Centres during SEPTEMBER 2023. The analysis includes the Regional Centre wise total expenditure as well as item-wise expenditures during SEPTEMBER 2023. The data is provided in Table 35 to 46. Item-wsie summary of expenses has been given in the Table 13. In SEPTEMBER 2023, a total expenditure of Rs. 226643496/- was incurred across the regional centres (Table 13 and Table 35).

Table 13 Item-wise summary of expenses

S. No.	Particulars	Amount (In Rs.)	% of total
1	Regular Staff Salary	68845111	30.38
2	Daily Wage payment	11230018	4.95
3	Security	2445037	1.08
4	Building Rent	4490283	1.98
5	Travel and hiring of taxi	373843	0.16
6	Meeting/ workshop/Orientation Programme etc	97375	0.04
7	Printing/Publicity	464889	0.21
8	LSC/PSC/SSC Payments (Salary of Part Time		
	functionaries)	34225216	15.1
9	LSC/PSC/SSC Payments (Counselling, Assignment		
	Evaluation, Practical's etc)	51021474	22.51

10	Other Expenditure	53450250	23.58
11	Total expenditures	226643496	100

Figure 19 shows the names of the top-ten regional centres that accounted for about 49.18% of total expenditure incurred across all the regional centres (Figure 19). Some of the RCs with lowest expenses have been given in the **Error! Reference source not found.**. RC **Jodhpur** did not send M MR for the month of SEPTEMBER 2023.



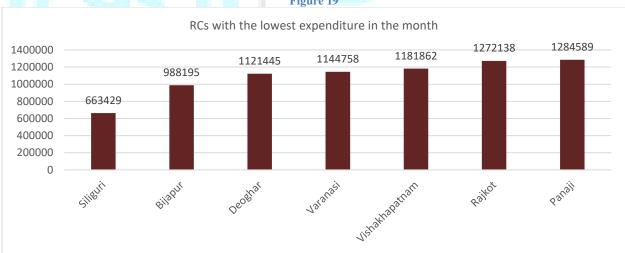


Figure 20

Table 36 shows the expenditure incurred on the payment of <u>salaries to regular staff</u> of the regional centres. Percentage of expenditure incurred on the payment of staff salaries at respective regional centres has been given in the corresponding column of the Table 36. Top-ten regional centres that had the highest expenditure for paying staff salaries are given in Figure 21. Across all regional centres, a total of Rs. 68845111/- was spent for the payment of staff salaries which accounted for 30.38% of total expenditure (Rs. 226643496/-) of the regional centres.

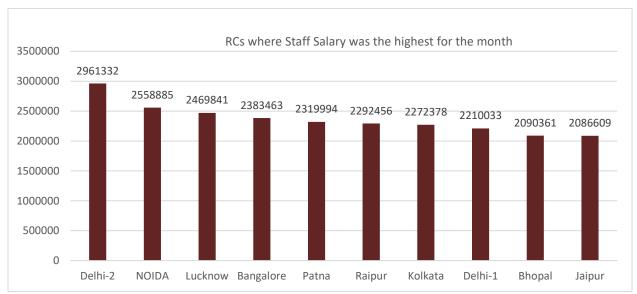


Figure 21

Payment towards the salaries of <u>daily wager</u> staff working at the Regional Centres is the next item which has been analysed. Regional Centre wise data on the payment of daily wagers' salaries has been given in Table 37. A total of Rs. 11230018/- has been paid towards the salaries of daily wagers across the Regional Centres which was 4.95% of the total expenditure of Rs. 226643496/. Top-ten regional centres who have spent highest amount under this category are listed in Figure 22. Nine regional centres reported nil expenditure in this category.



Figure 22

Expenditure for the arrangement of <u>security</u> is another item of expense at the regional centres. regional centre wise expenditure under this head has been given in Table 38. It shows that a sum of Rs. 2445037/- was spent by all the regional centres, which accounted for 1.08% of total expenditure (Rs. 226643496/-) of all regional centres. Under this category, the top-ten regional

centres who spent the highest amount of their total expenditure on security arrangements have been given in Figure 23. There were 29 regional centres that reported nil expenses for security arrangements Table 38

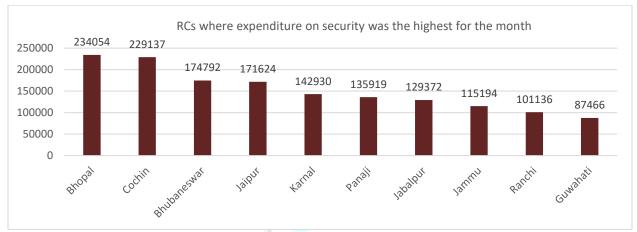


Figure 23

There are Regional Centres which are operational in <u>rented building</u>. Regional Centre wise expenses towards the rent of hiring buildings are given in Table 39 Regional Centre wise expenditure on rent of Regional Centre' Building in SEPTEMBER 2023.. Analysis of data indicates that a sum of Rs. 4490283/- was spent for paying the rent of buildings by the regional centres, which accounted for 1.98% of total expenditure (Rs. 226643496/-) on regional centres functioning. There are 37 regional centres who reported nil expenditure in this category. Top-ten regional centres who spent the highest amount on building rent are listed in Figure 24.



Figure 24

Expenses on <u>tours and travel</u>, and hiring taxis are other items of expenditures of regional centres. In this regard, regional centre wise expenditure incurred during SEPTEMBER 2023 is given in

Table 40. It shows that Rs. 373843/- was spent to meet the expenses of tours and travels at all the regional centres, which was mere 0.16% of the total expenditure of Rs. 226643496/- wherein 27 regional centres reported nil expenditure for this item. Figure 25 shows the regional centres with the highest expenditure towards "Travel & Hiring of Taxi".

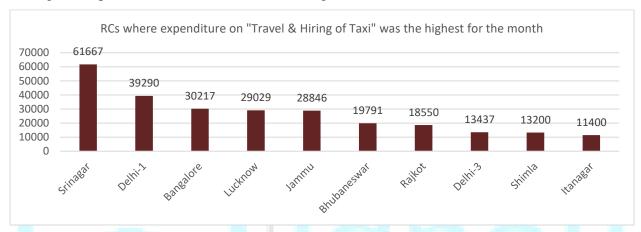


Figure 25

Next item of analysis is expenditure on <u>meetings</u>, <u>workshops</u>, <u>and orientation</u> programs. Regional Centre wise detailed analysis has been given in Table 41. A total of Rs 97375/- was spent at all the regional centres which was only 0.04% of total expenditure of Rs. 226643496/-. Top regional centres reported expenses under this category are given in Figure 26. Fifty-one regional centres were made nil expenditure under this category.

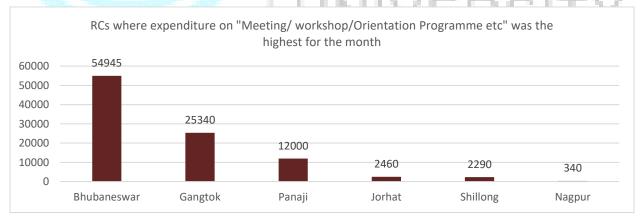


Figure 26

Another item of analysis is expenses on **printing of promotional and publicity items** which has been given in Table 42. In this item, all the regional centres spent Rs. 464889/- which is 0.21% of the total of Rs. 226643496/-. No expenses were made by thirty-four regional centres for this item. Top-ten regional centres who spent the highest for this item have been given in Figure 27.

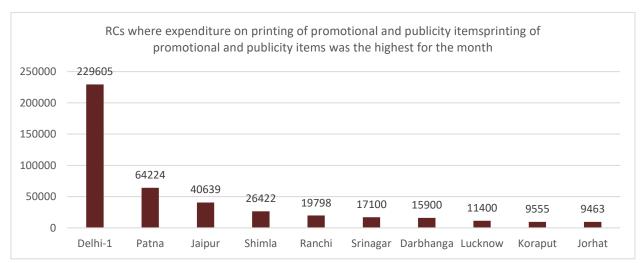


Figure 27

Miscellaneous expenditures of Regional Centres have been categorized as Other Expenditure. Regional Centre wise expenditure under this category have been given in **Table 43**. It accounted for Rs. 53450250/- across all the Regional Centres, which was 23.58% of the total expenditure of Rs. 226643496/-. The Regional Centres whose expenses were highest under this item have been given in **Error! Reference source not found.** 

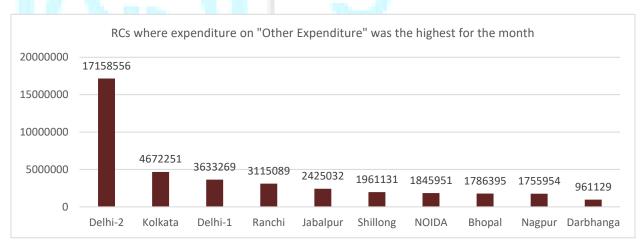
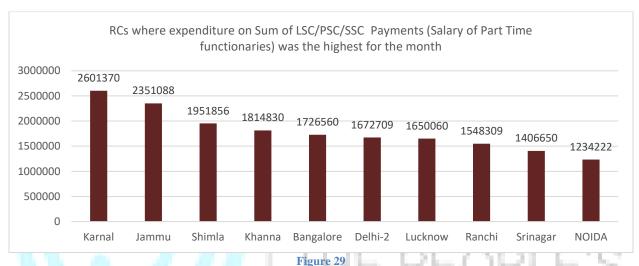


Figure 28

#### **Expenditures for Functioning of Learner Support Centres**

Expenses on the operations and functions of the Learners Support Centres are an important component of the university's expense. The expenses are made for salaries of part time functionaries (PTFs) of study centres as well as payments for academic counselling sessions, evaluation, and other administrative activities. Expenditures incurred for these activities are given in table 44 to 46.

As far as salaries of part-time functionaries of study centres is concerned, a sum of Rs. 34225216/-was spent by all the regional centres during SEPTEMBER 2023 which accounted for 15.1% of total expenditure of Rs. 226643496/- incurred across the regional centres (Table 44). Top-ten regional centres who incurred maximum expenses towards payment of salaries for the Part Time Functionaries have been given in Figure 29Error! Reference source not found. Forteen regional centres made nil payment on salaries of part-time functionaries of study centres during SEPTEMBER 2023.



Regional Centre wise payments made for counselling and evaluation of assignments are given in Table 45. The regional centres spent Rs. 51021474/- on payment of academic counsellors and for assignments evaluation, which accounted for 22.51% of the total expenditures of Rs. 226643496/. Figure 30 illustrates the top-ten regional centres who spent the highest amount for counselling and evaluation of assignments during SEPTEMBER 2023. No expenditure was reported by the eight regional centres for this activity in SEPTEMBER 2023.

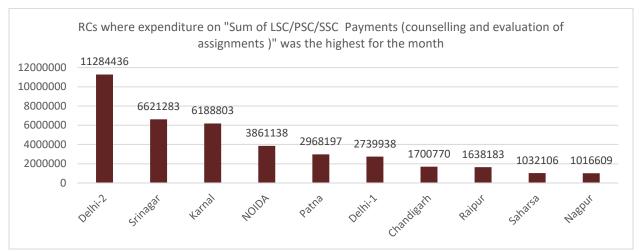


Figure 30

Regional Centre wise <u>sum of the expenditure incurred for the study centres' functioning</u> (including staff salaries and Counselling and evaluation) has been given in Table 46. The table indicates that Rs 85246690/- was spent across all the regional centres to meet the operational expenditures of the study centres, which accounted for 37.61% of the total expenditure of Rs. 226643496/-. Top-ten regional centres that had the highest expense towards functioning of study centres have been given in Figure 31.

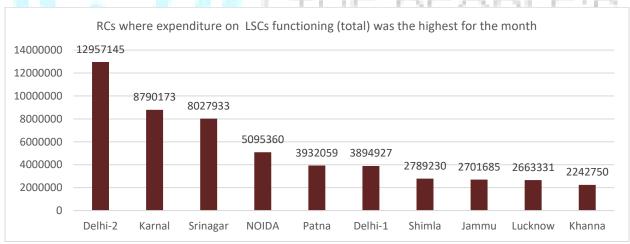


Figure 31

# **Staff strength at the Regional Centres**

In this section, the number of staff posted at the regional centres has been described. Category wise staff strength of all 56 Regional Centres has been given in Table 47, as no details received from the RC Jodhpur. A total of 1097 staff were posted across the regional centres comprising of 141 academic staff, 377 non-academic staff and the rest included daily wage staff and security staff.

Top-ten regional centres with largest number of staff have been shown in Figure 32. Regional centres functioning with minimum number of staff members are given in the Figure 33.



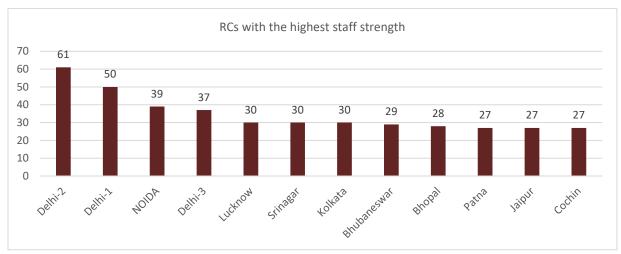
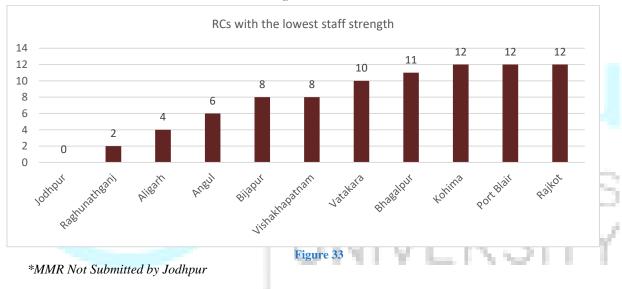


Figure 32



## Ratio - Expenditure, Enrolment and Staff

The ratio is defined as the relation between two numbers which shows how much bigger one quantity is than another. In this study the ratio between expenditure and staff, expenditure and enrolment, enrolment and staff has been calculated in order to measure the magnitude of regional centres' expenditure corresponding to staff posted as well as corresponding to the number of learners enrolled.

The higher the **Expenditure-to-Staff ratio**, the greater the expenditure per staff member at the Regional Centre, and *vice-versa*. The highest ratio was found in regional centre Delhi 2, while the lowest was found in regional centre Siliguri (Table 48). Figure 34 shows the regional centres with

the highest expenditure-to-staff ratio while Figure 35 depicts the regional centres with the lowest expenditure-to-staff ratio.

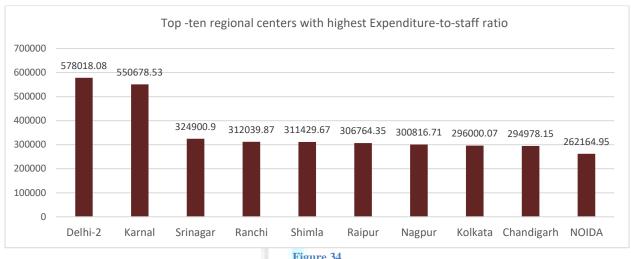


Figure 34

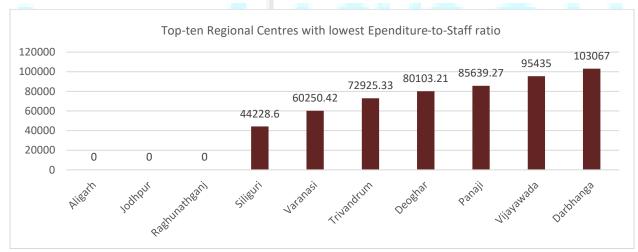


Figure 35

\*No data from RC Jodhpur

The higher the **Expenditure to enrolment ratio** as with other determined ratios, the more money that regional centre spends on each learner and vice-versa. Regional centre-wise expenditure to enrolment ratio has been given in the Table 49.

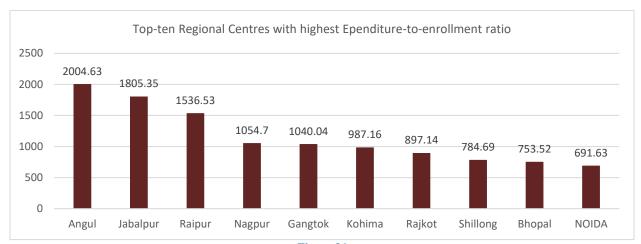


Figure 36

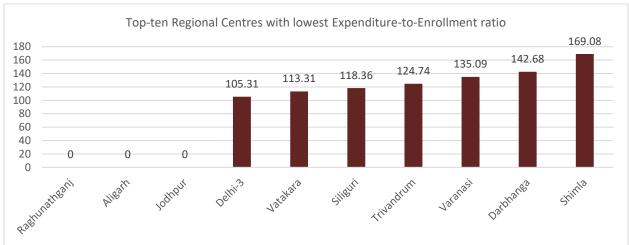


Figure 37

Similarly, Regional Centre wise **Enrolment to staff ratio** shows the workload in terms of the number of learners per staff member at each regional centre. The higher the Enrolment to staff ratio, the more the workload on the regional centre staff, and vice-versa (Figure 38 and **Error! R eference source not found.** Table 50). Regional centre Vatakara had the greatest ratio while regional centre Angul has the lowest (Table 50). Figure 38 shows the top ten regional centres with the highest enrolment-to-staff ratio while **Error! Reference source not found.** depicts the top ten regional centres with the lowest enrolment-to-staff ratio.

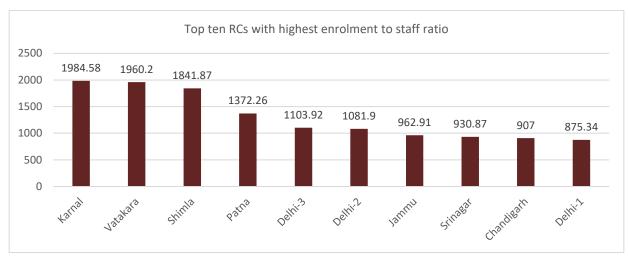
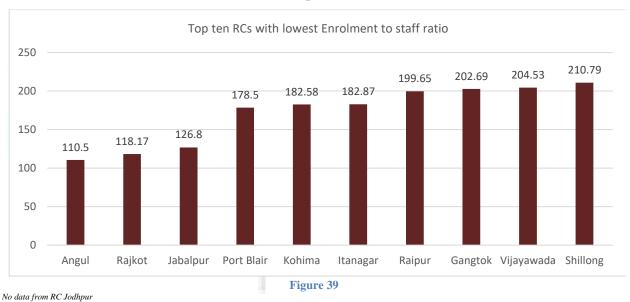


Figure 38



## Social Media Use

Details regarding to use of social media like Facebook, twitter, YouTube by the regional centres have been obtained. Analysis of data for the month of SEPTEMBER in respect use of above three social media platform has been placed from table 50 to 56.

Table 14 Summary of use of social media during the month

S. no.	Details of Social media platform	Numbers
1	Number of Posts on the RC Facebook Page for the month:	3996
2	Total Number of Likes on the RC Facebook Page:	173545
3	Total Number of followers of the RC Facebook Page:	257758
4	Number of posts on Twitter for the month:	8895
5	Total Number of followers of the RC Twitter handle:	45870
6	Number of posts on YouTube during the month:	121

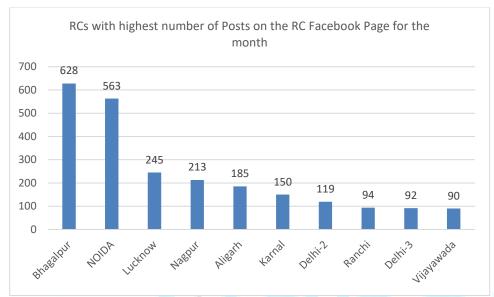


Figure 40

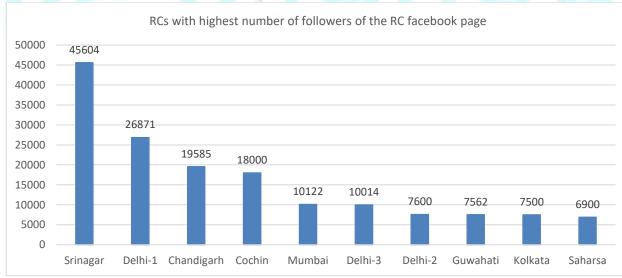


Figure 41

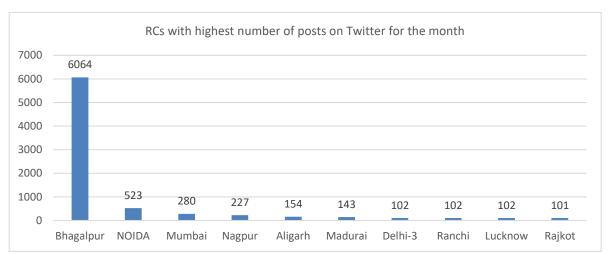


Figure 42

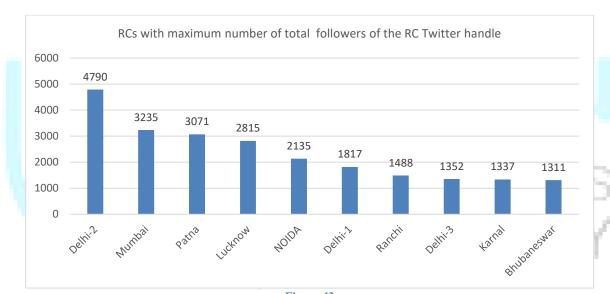


Figure 43

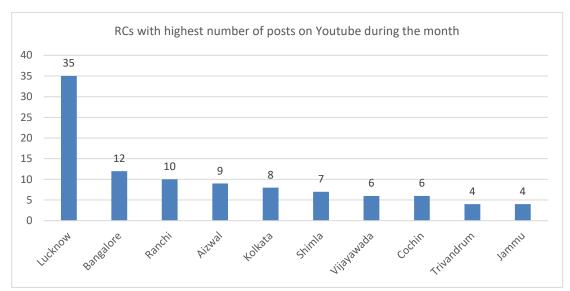


Figure 44

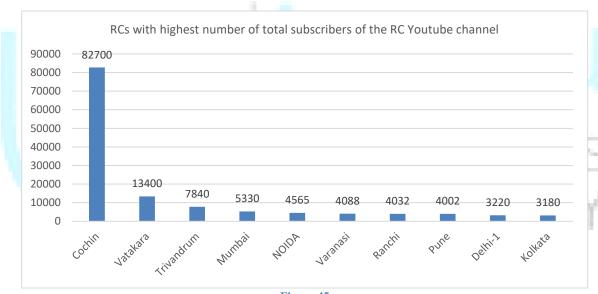


Figure 45

PART I – Promotional, Extension and Outreach Activities

THE PEOPLE'S

UNIVERSITY

**Table 15** Regional centre wise number of promotional and publicity initiatives in SEPTEMBER 2023.

S.No.	Name of Regional Center	Number of general publicity initiative/activities to enhance outreach - Face to face mode	Number of general publicity initiative/activities to enhance outreach - ONLINE mode	Number of Program specific publicities - Face to	Number of programme specific publicities - ONLINE	Total	% of total
				face mode	mode		
1	Agartala	2	8	0	0	10	1.15
2	Ahmedabad	0	0	0	0	0	0
3	Aizwal	0	0	0	0	0	0
4	Aligarh	0	0	0	0	0	0
5	Angul	1	0	0	0	1	0.11
6	Bangalore	12	0	6	0	18	2.07
7	Bhagalpur	0	1	0	0	1	0.11
8	Bhopal	1	1	0	0	2	0.23
9	Bhubaneswar	9	25	0	2	36	4.13
10	Bijapur	1	2	0	1	4	0.46
11	Chandigarh	1	1	1	1	4	0.46
12	Chennai	0	10	0	2	12	1.38
13	Cochin	0	2	0	0	2	0.23
14	Darbhanga	4	0	4	0	8	0.92
15	Dehradun	2	17	1	16	36	4.13
16	Delhi-1	1	0	0	0	1	0.11
17	Delhi-2	0	0	0	0	0	0
18	Delhi-3	1	1	1	1	4	0.46
19	Deoghar	0	0	0	0	0	0
20	Gangtok	0	38	0	0	38	4.36
21	Guwahati	0	13	0	0	13	1.49
22	Hyderabad	1	2	1	1	5	0.57
23	Imphal	0	0	0	0	0	0
24	Itanagar	0	0	0	0	0	0
25	Jabalpur	0	0	0	0	0	0
26	Jaipur	0	3	0	0	3	0.34
27	Jammu	2	6	1	1	10	1.15
28	Jodhpur	0	0	0	0	0	0
29	Jorhat	0	45	0	0	45	5.17
30	Karnal	17	5	2	2	26	2.99
31	Khanna	0	58	0	8	66	7.58
32	Kohima	0	0	0	1	1	0.11
33	Kolkata	0	1	0	0	1	0.11
34	Koraput	0	1	0	1	2	0.23
35	Lucknow	2	0	0	0	2	0.23
36	Madurai	0	14	0	0	14	1.61
37	Mumbai	2	0	0	0	2	0.23
38	Nagpur	1	12	1	0	14	1.61
39	NOIDA	0	1	0	1	2	0.23
40	Panaji	0	0	0	0	0	0
41	Patna	3	0	0	0	3	0.34
42	Port Blair	1	0	3	0	4	0.46

43	Pune	4	0	0	3	7	0.8
44	Raghunathganj	0	0	0	0	0	0
45	Raipur	3	3	4	4	14	1.61
46	Rajkot	0	153	0	18	171	19.63
47	Ranchi	4	4	0	32	40	4.59
48	Saharsa	5	7	0	0	12	1.38
49	Shillong	3	3	2	0	8	0.92
50	Shimla	0	191	0	0	191	21.93
51	Siliguri	0	0	0	0	0	0
52	Srinagar	0	2	0	0	2	0.23
53	Trivandrum	0	0	0	0	0	0
54	Varanasi	4	5	0	3	12	1.38
55	Vatakara	0	0	0	0	0	0
56	Vijayawada	0	2	2	0	4	0.46
57	Vishakhapatnam	7	9	1	3	20	2.3
		94	646	30	101	871	100



Table 16 Regional centre wise efforts for reaching out to the disadvantage communities

S. No.	Regional Center	Efforts for reaching out to the persons who do not have access to higher education (Disadvantaged communities egPH, SC/ST, Women etc.) - Face to face mode	Efforts for reaching out to the persons who do not have access to higher education (Disadvantaged communities egPH, SC/ST, Women etc.) - ONLINE mode	Total	% of total
1	Agartala	0	0	0	0
2	Ahmedabad	0	0	0	0
3	Aizwal	0	0	0	0
4	Aligarh	0	0	0	0
5	Angul	0	0	0	0
6	Bangalore	8	0	8	20
7	Bhagalpur	0	0	0	0
8	Bhopal	0	0	0	0
9	Bhubaneswar	0	0	0	0
10	Bijapur	0	0	0	0
11	Chandigarh	1	1	2	5
12	Chennai	0	2	2	5
13	Cochin	0	0	0	0
14	Darbhanga	1	0	1	2.5
15	Dehradun	0	5	5	12.5
16	Delhi-1	0	0	0	0
17	Delhi-2	0	0	0	0
18	Delhi-3	1	1	2	5
19	Deoghar	0	0	0	0
20	Gangtok	0	0	0	0
21	Guwahati	0	0	0	0
22	Hyderabad	0	0	0	0
23	Imphal	0	0	0	0
24	Itanagar	0	0	0	0
25	Jabalpur	0	0	0	0
26	Jaipur	0	0	0	0
27	Jammu	0	0	0	0
28	Jodhpur	0	0	0	0
29	Jorhat	0	0	0	0
30	Karnal	2	2	4	10
31	Khanna	0	0	0	0
32	Kohima	0	1	1	2.5
33	Kolkata	0	0	0	0
34	Koraput	0	0	0	0
35	Lucknow	0	0	0	0
36	Madurai	0	0	0	0
37	Mumbai	0	0	0	0
38	Nagpur	0	0	0	0
39	NOIDA	0	0	0	0
40	Panaji	0	0	0	0
41	Patna	2	0	2	5

42	Port Blair	5	0	5	12.5
43	Pune	0	0	0	0
44	Raghunathganj	0	0	0	0
45	Raipur	2	0	2	5
46	Rajkot	0	0	0	0
47	Ranchi	2	0	2	5
48	Saharsa	1	0	1	2.5
49	Shillong	0	0	0	0
50	Shimla	0	0	0	0
51	Siliguri	0	0	0	0
52	Srinagar	0	0	0	0
53	Trivandrum	0	0	0	0
54	Varanasi	0	0	0	0
55	Vatakara	0	0	0	0
56	Vijayawada	0	0	0	0
57	Vishakhapatnam	0	3	3	7.5
	TOTAL	25	15	40	100



## I G N O U THE PEOPLE'S UNIVERSITY

**Table 17** Regional centre wise sensitising, collaborative and extension activities for sensitizing learners and other stakeholders to social and sustainable development issues leading to inclusive society in SEPTEMBER 2023

S. No.	Regional Center	Extension activities for	Extension activities for	Collaborative	Total	% of
B. 110.	regional conter	sensitizing learners and	sensitizing learners and	extension	Total	total
		other stakeholders to social	other stakeholders to social	and outreach		
		and sustainable	and sustainable	Programs (If		
		development issues leading	development issues	any)		
		to inclusive society -	leading to inclusive society			
		Face to face mode	- ONLINE mode			
1	Agartala	0	0	0	0	0
2	Ahmedabad	0	0	0	0	0
3	Aizwal	0	0	0	0	0
4	Aligarh	0	0	0	0	0
5	Angul	0	0	0	0	0
6	Bangalore	0	0	0	0	0
7	Bhagalpur	0	0	0	0	0
8	Bhopal	1	1	1	3	5.45
9	Bhubaneswar	0	0	1	1	1.82
10	Bijapur	0	0	0	0	0
11	Chandigarh	1	1	0	2	3.64
12	Chennai	0	0	0	0	0
13	Cochin	0	1	0	1	1.82
14	Darbhanga	2	0	0	2	3.64
15	Dehradun	1	2	5	8	14.55
16	Delhi-1	0	0	0	0	0
17	Delhi-2	0	0	0	0	0
18	Delhi-3	1	10.114/201	0	2	3.64
19	Deoghar	0	0	0	0	0
20	Gangtok	0	0	0	0	0
21	Guwahati	0	0	2	2	3.64
22	Hyderabad	1	1	0	2	3.64
23	Imphal	0	0	0	0	0
24	Itanagar	0	0	0	0	0
25	Jabalpur	0	0	1	1	1.82
26	Jaipur	0	0	0	0	0
27	Jammu	0	0	1	1	1.82
28	Jodhpur	0	0	0	0	0
29	Jorhat	0	0	0	0	0
30	Karnal	5	0	2	7	12.73
31	Khanna	0	0	0	0	0
32	Kohima	0	0	0	0	0
33	Kolkata	0	0	0	0	0
34	Koraput	0	1	0	1	1.82
35	Lucknow	1	0	0	1	1.82
36	Madurai	0	1	0	1	1.82
37	Mumbai	0	0	0	0	0

38	Nagpur	1	0	2	3	5.45
39	NOIDA	0	0	0	0	0
40	Panaji	0	0	0	0	0
41	Patna	0	0	0	0	0
42	Port Blair	1	0	1	2	3.64
43	Pune	0	0	0	0	0
44	Raghunathganj	0	0	0	0	0
45	Raipur	2	2	1	5	9.09
46	Rajkot	0	0	0	0	0
47	Ranchi	0	0	0	0	0
48	Saharsa	0	0	0	0	0
49	Shillong	0	0	0	0	0
50	Shimla	0	0	0	0	0
51	Siliguri	0	0	0	0	0
52	Srinagar	0	0	0	0	0
53	Trivandrum	0	0	2	2	3.64
54	Varanasi	1	0	1	2	3.64
55	Vatakara	6	0	0	6	10.91
56	Vijayawada	0	0	0	0	0
57	Vishakhapatnam	0	0	0	0	0
	TOTAL	24	11	20	55	100



Table 18 Regional centre wise number of press releases/ published by Regional Centers in SEPTEMBER 2023

S.No.	Regional Centre	Number of press releases/ published	% of total press releases during the month
1	Agartala	2	0.91
2	Ahmedabad	1	0.45
3	Aizwal	3	1.36
4	Aligarh	3	1.36
5	Angul	0	0
6	Bangalore	0	0
7	Bhagalpur	4	1.82
8	Bhopal	1	0.45
9	Bhubaneswar	2	0.91
10	Bijapur	3	1.36
11	Chandigarh	4	1.82
12	Chennai	0	0
13	Cochin	2	0.91
14	Darbhanga	8	3.64
15	Dehradun	11	5
16	Delhi-1	0	0
17	Delhi-2	0	0
18	Delhi-3	0	0
19	Deoghar Deoghar	1	0.45
20	Gangtok	0	0.43
21	Guwahati		
22			
	Hyderabad	1 0	0.45
23	Imphal		U
24	Itanagar	0	0
25	Jabalpur	0	0
26	Jaipur	0	0
27	Jammu	3	1.36
28	Jodhpur	0	0
29	Jorhat	0	0
30	Karnal	76	34.55
31	Khanna	8	3.64
32	Kohima	0	0
33	Kolkata	0	0
34	Koraput	0	0
35	Lucknow	6	2.73
36	Madurai	0	0
37	Mumbai	0	0
38	Nagpur	2	0.91
39	NOIDA	8	3.64
40	Panaji	0	0
41	Patna	17	7.73
42	Port Blair	4	1.82
43	Pune	2	0.91
44	Raghunathganj	0	0
45	Raipur	2	0.91
46	Rajkot	0	0

47	Ranchi	18	8.18
48	Saharsa	12	5.45
49	Shillong	0	0
50	Shimla	4	1.82
51	Siliguri	0	0
52	Srinagar	0	0
53	Trivandrum	0	0
54	Varanasi	4	1.82
55	Vatakara	1	0.45
56	Vijayawada	6	2.73
57	Vishakhapatnam	1	0.45
	TOTAL	220	100



PART II - Meetings, Trainings & Orientation Programme at **Regional Centre** THE PEOPLE'S UNIVERSITY

Table 19 Regional centre wise number of In-house meetings held in SEPTEMBER 2023

S. No.	Regional Center	In-house meetings at RC	% of total
1	Agartala	1	0.53
2	Ahmedabad	2	1.06
3	Aizwal	0	0
4	Aligarh	0	0
5	Angul	0	0
6	Bangalore	18	9.57
7	Bhagalpur	4	2.13
8	Bhopal	6	3.19
9	Bhubaneswar	5	2.66
10	Bijapur	2	1.06
11	Chandigarh	3	1.6
12	Chennai	4	2.13
13	Cochin	21	11.17
14	Darbhanga	1	0.53
15	Dehradun	1111	0.53
16	Delhi-1	2	1.06
17	Delhi-2	12	6.38
18	Delhi-3	2	1.06
19	Deoghar	1	0.53
20	Gangtok	3	1.6
21	Guwahati	1-1	0.53
22	Hyderabad	2	1.06
23	Imphal	2	1.06
24	Itanagar		0.53
25	Jabalpur	3	1.6
26	Jaipur	2	1.06
27	Jammu	6	3.19
28	Jodhpur	0	0
29	Jorhat	1	0.53
30	Karnal	12	6.38
31	Khanna	2	1.06
32	Kohima	1	0.53
33	Kolkata	1	0.53
34	Koraput	2	1.06
35	Lucknow	2	1.06
36	Madurai	0	0
37	Mumbai	1	0.53
38	Nagpur	3	1.6
39	NOIDA	10	5.32
40	Panaji	0	0
41	Patna	2	1.06

42	Port Blair	1	0.53
43	Pune	3	1.6
44	Raghunathganj	0	0
45	Raipur	4	2.13
46	Rajkot	6	3.19
47	Ranchi	4	2.13
48	Saharsa	1	0.53
49	Shillong	3	1.6
50	Shimla	2	1.06
51	Siliguri	1	0.53
52	Srinagar	7	3.72
53	Trivandrum	0	0
54	Varanasi	4	2.13
55	Vatakara	5	2.66
56	Vijayawada	3	1.6
57	Vishakhapatnam	2	1.06
	TOTAL	188	100



S. No.	Regional Center	No. of Meeting with Hqrs and RSD - Participated/Interacted	% of total
1	Agartala	4	2.23
2	Ahmedabad	3	1.68
3	Aizwal	1	0.56
4	Aligarh	0	0
5	Angul	0	0
6	Bangalore	21	11.73
7	Bhagalpur	12	6.7
8	Bhopal	4	2.23
9	Bhubaneswar	7	3.91
10	Bijapur	1	0.56
11	Chandigarh	6	3.35
12	Chennai	4	2.23
13	Cochin		0.56
14	Darbhanga	1	0.56
15	Dehradun	1	0.56
16	Delhi-1	2	1.12
17	Delhi-2	18	10.06
18	Delhi-3	4	2.23
19	Deoghar	THE DEA	0.56
20	Gangtok		0.56
21	Guwahati	3	1.68
22	Hyderabad	1/4 //	2.23
23	Imphal	OTTIVE	0.56
24	Itanagar	4	2.23
25	Jabalpur	2	1.12
26	Jaipur	1	0.56
27	Jammu	1	0.56
28	Jodhpur	0	0
29	Jorhat	3	1.68
30	Karnal	5	2.79
31	Khanna	3	1.68
32	Kohima	0	0
33	Kolkata	1	0.56
34	Koraput	1	0.56
35	Lucknow	2	1.12
36	Madurai	2	1.12
37	Mumbai	7	3.91
38	Nagpur	1	0.56
39	NOIDA	4	2.23

40	Panaji	0	0
41	Patna	5	2.79
42	Port Blair	6	3.35
43	Pune	0	0
44	Raghunathganj	0	0
45	Raipur	4	2.23
46	Rajkot	1	0.56
47	Ranchi	0	0
48	Saharsa	3	1.68
49	Shillong	3	1.68
50	Shimla	3	1.68
51	Siliguri	1	0.56
52	Srinagar	1	0.56
53	Trivandrum	0	0
54	Varanasi	3	1.68
55	Vatakara	2	1.12
56	Vijayawada	6	3.35
57	Vishakhapatnam	4	2.23
	TOTAL	179	100



**Table 21** Regional centre wise number of capacity building and training programme organised in SEPTEMBER 2023

S.	Regional	Number of	Number of	Number of	Training programme	Total	% of
No.	Center	Coordinators	orientation	orientation	organized for handling		total
		Meetings	Programmer for	Programme for	of Learning		
		organized by	academic	study centers	Management System		
		RC	counselors (ACs)	functionaries	(LMS) for academic		
			organized by RC	organized by	counselors, Students		
	A 1	0	0	RC	and RC functionaries.	0	
1	Agartala	0	0	0	0	0	0
2	Ahmedabad	0	0	1	0	l	2
3	Aizwal	0	0	0	0	0	0
4	Aligarh	0	0	0	0	0	0
5	Angul	0	0	0	0	0	0
6	Bangalore	0	1	0	0	1	2
7	Bhagalpur	4	0	1	0	5	10
8	Bhopal	1	0	0	0	1	2
9	Bhubaneswar	1	0	0	0	1	2
10	Bijapur	1	0	0	0	1	2
11	Chandigarh	1	1	1	1	4	8
12	Chennai	3	0	0	0	3	6
13	Cochin	0	2	0	0	2	4
14	Darbhanga	1	0	1	0	2	4
15	Dehradun	1	0	0		2	4
16	Delhi-1	1	0	0	0	1	2
17	Delhi-2	0	0	0	0	0	0
18	Delhi-3	2	0	0	0	2	4
19	Deoghar	0	0	0	0	0	0
20	Gangtok	0	0	3	0	3	6
21	Guwahati	0	0	0	0	0	0
22	Hyderabad	2	2	0	0	4	8
23	Imphal	1	1	0	0	2	4
24	Itanagar	0	0	0	0	0	0
25	Jabalpur	0	0	0	0	0	0
26	Jaipur	0	0	0	0	0	0
27	Jammu	0	0	0	0	0	0
28	Jodhpur	0	0	0	0	0	0
29	Jorhat	0	0	0	0	0	0
30	Karnal	2	0	0	0	2	4
31	Khanna	0	0	0	0	0	0
32	Kohima	1	0	0	0	1	2
33	Kolkata	0	0	0	0	0	0
34	Koraput	0	0	0	0	0	0
35	Lucknow	0	0	0	0	0	0
36	Madurai	0	0	0	0	0	0
37	Mumbai	1	0	0	0	1	2

38	Nagpur	0	0	0	0	0	0
39	NOIDA	0	0	0	0	0	0
40	Panaji	0	0	0	0	0	0
41	Patna	1	0	1	0	2	4
42	Port Blair	0	0	0	0	0	0
43	Pune	0	0	0	0	0	0
44	Raghunathganj	0	0	0	0	0	0
45	Raipur	0	1	0	0	1	2
46	Rajkot	0	0	0	0	0	0
47	Ranchi	0	0	0	0	0	0
48	Saharsa	1	0	0	0	1	2
49	Shillong	0	0	0	0	0	0
50	Shimla	0	0	1	0	1	2
51	Siliguri	0	0	0	1	1	2
52	Srinagar	0	0	0	0	0	0
53	Trivandrum	0	0	0	0	0	0
54	Varanasi	1	0	1	1	3	6
55	Vatakara	0	0	0	0	0	0
56	Vijayawada	1	0	0	0	1	2
57	Vishakhapatnam	1	0	0	0	1	2
	TOTAL	28	8	10	4	50	100



PART III – Strengthening of LSCs & ECs THE PEOPLE'S UNIVERSITY

Table 22 Regional centre wise expansion/strengthen of study centers in SEPTEMBER 2023

	ible 22 Regional c				Centers in SEr			o
S. NO.	Name of Regional	Number of new	Number of	Number	Number of	Number of	Total	% of total
	Center	study centers	new	of new	exam centers	Exam		
		notified/opened	programmes	academic		centers for		
			activated at	counselors	established for	Entrance		
			existing study	empaneled in the	online examinations	test		
			centers	reporting	and ODL	established		
				month	exams in the	in the		
				month	region	region		
1	Agartala	0	0	2	0	0	2	0.26
2	Ahmedabad	0	0	0	1	0	1	0.13
3	Aizwal	0	0	0	0	0	0	0
4	Aligarh	0	0	0	0	0	0	0
5	Angul	0	0	10	0	0	10	1.32
6	Bangalore	0	0	32	0	0	32	4.22
7	Bhagalpur	0	0	5	0	0	5	0.66
8	Bhopal	0	0	10	0	0	10	1.32
9	Bhubaneswar	0	0	52	0	0	52	6.86
10	Bijapur	0	0	1	0	0	1	0.13
11	Chandigarh	1	1	6	9	0	17	2.24
12	Chennai	0	0	6	0	0	6	0.79
13	Cochin	0	0	10	0	0	10	1.32
14	Darbhanga	0	0	16	0	0	16	2.11
15	Dehradun	0	0	14	0	0	14	1.85
16	Delhi-1	0	0	33	0	0	33	4.35
17	Delhi-2	0	0	16	0	0	16	2.11
18	Delhi-3	0	0	16	27	0	43	5.67
19	Deoghar	0	0	2	0	0	2	0.26
20	Gangtok	0	0	0	0	0	0	0
21	Guwahati	0	0	2	0	0	2	0.26
22	Hyderabad	0	0	12	0	0	12	1.58
23	Imphal	0	0	0	11	0	11	1.45
24	Itanagar	0	0	0	0	0	0	0
25	Jabalpur	1	0	0	0	0	1	0.13
26	Jaipur	0	0	18	0	0	18	2.37
27	Jammu	0	0	4	0	0	4	0.53
28	Jodhpur	0	0	0	0	0	0	0
29	Jorhat	0	0	0	0	0	0	0
30	Karnal	1	0	15	0	0	16	2.11
31	Khanna	0	0	8	0	0	8	1.06
32	Kohima	0	0	0	1	0	1	0.13
33	Kolkata	0	0	52	27	0	79	10.42
34	Koraput	0	0	0	0	0	0	0
35	Lucknow	0	0	15	10	0	25	3.3
36	Madurai	0	0	8	0	0	8	1.06
37	Mumbai	0	0	5	0	0	5	0.66
38	Nagpur	0	0	6	10	0	10	1.32
39 40	NOIDA	0	0	1	7	0	6 8	0.79
40	Panaji	0	0	44	0	0	44	1.06 5.8
41	Patna Port Blair	1	0	0	0	0	1	
42	ron diaif	1	U	U	U	U	1	0.13

43	Pune	0	0	4	19	0	23	3.03
44	Raghunathganj	0	0	0	1	0	1	0.13
45	Raipur	0	0	4	14	0	18	2.37
46	Rajkot	0	0	6	0	0	6	0.79
47	Ranchi	0	0	4	21	0	25	3.3
48	Saharsa	0	0	3	0	0	3	0.4
49	Shillong	0	0	4	0	0	4	0.53
50	Shimla	0	0	1	28	0	29	3.83
51	Siliguri	0	0	4	0	0	4	0.53
52	Srinagar	0	0	56	0	0	56	7.39
53	Trivandrum	0	0	4	0	0	4	0.53
54	Varanasi	0	0	32	0	0	32	4.22
55	Vatakara	0	0	0	20	0	20	2.64
56	Vijayawada	0	0	4	0	0	4	0.53
57	Vishakhapatnam	0	0	0	0	0	0	0
	Total	4	1	547	206	0	758	100





**Table 23** Regional centre wise number of inductions meetings (IM) organized for the students of ONLINE and ODL Programme (Face to face & online both) in SEPTEMBER 2023.

S. No.	Name of Regional Center	Number of inductions meetings organized for ODL Prog - Face to face mode	Number of inductions meetings organized for students of ODL Prog ONLINE mode	Number of inductions meetings organized for the students of ONLINE Programme.	Total	% of total
1	Agartala	0	0	0	0	0
2	Ahmedabad	1	1	0	2	1.17
3	Aizwal	0	0	0	0	0
4	Aligarh	0	0	0	0	0
5	Angul	0	0	0	0	0
6	Bangalore	7	4	4	15	8.77
7	Bhagalpur	0	1	0	1	0.58
8	Bhopal	0	3	0	3	1.75
9	Bhubaneswar	0	4	0	4	2.34
10	Bijapur	0	3	0	3	1.75
11	Chandigarh	1	1	0	2	1.17
12	Chennai	0	3	3	6	3.51
13	Cochin	0	2	0	2	1.17
14	Darbhanga	0	1	0	1	0.58
15	Dehradun	0	7	4	11	6.43
16	Delhi-1	1	8	4	1	0.58
17	Delhi-2	1	8	4	13	7.6
18	Delhi-3	0	1	0	1	0.58
19	Deoghar	0	2	0	2	1.17
20	Gangtok	0	0	0	0	0
21	Guwahati	0	1	0	1	0.58
22	Hyderabad	1	1	0	2	1.17
23	Imphal	0	0	0	0	0
24	Itanagar	0	0	0	0	0
25	Jabalpur	0	12	12	24	14.04
26	Jaipur	2	6	2	10	5.85
27	Jammu	1	0	0	1	0.58
28	Jodhpur	0	0	0	0	0
29	Jorhat	0	1	1	2	1.17
30	Karnal	1	2	0	3	1.75
31	Khanna	0	0	0	0	0
32	Kohima	0	1	1	2	1.17
33	Kolkata	0	0	0	0	0
34	Koraput	0	2	0	2	1.17
35	Lucknow	0	0	0	0	0
36	Madurai	4	3	2	9	5.26
37	Mumbai	0	1	1	2	1.17
38	Nagpur	0	3	0	3	1.75
39	NOIDA	0	0	1	1	0.58
40	Panaji	1	1	1	3	1.75
41	Patna	0	2	0	2	1.17
42	Port Blair	0	0	0	0	0
43	Pune	3	3	1	7	4.09
44	Raghunathganj	0	0	0	0	0

45	Raipur	0	1	1	2	1.17
46	Rajkot	0	0	0	0	0
47	Ranchi	0	4	4	8	4.68
48	Saharsa	0	0	0	0	0
49	Shillong	0	6	0	6	3.51
50	Shimla	0	1	0	1	0.58
51	Siliguri	1	2	0	3	1.75
52	Srinagar	0	2	0	2	1.17
53	Trivandrum	3	0	0	3	1.75
54	Varanasi	0	1	1	2	1.17
55	Vatakara	0	1	1	2	1.17
56	Vijayawada	0	1	0	1	0.58
57	Vishakhapatnam	0	0	0	0	0
	TOTAL	27	100	44	171	100



**Table 24** Regional centre wise number of academic counseling sessions for theory courses organized by study centers for ODL Prog (Online & F2f mode), Practical courses for ODL Prog and academic counselling for Online programme in SEPTEMBER 2023

		elling for Online pro		1		- 1	0. 0. 1
S. No.	Name of Regional	Number of		Number of	Number of	Total	% of total
	Center	academic	academic	academic	counseling	counselling	
		counseling sessions	counseling	counseling	sessions	organised	
		for theory courses	sessions for	sessions for	organized		
		organized by study		practical	for		
		centers for ODL		courses	ONLINE		
		Prog - (ONLINE	study centers for	organized by	Programme		
		modes)	ODL Prog -	study centers			
			(face to face mode)	for ODL Prog			
1	Agartala	36	56	47	0	139	1.08
2	Ahmedabad	0	0	0	0	0	0
3	Aizwal	0	0	0	0	0	0
4	Aligarh	0	0	42	0	42	0.33
5	Angul	0	63	10	0	73	0.57
6	Bangalore	2724	101	24	27	2876	22.37
7	Bhagalpur	0	0	0	0	0	0
8	Bhopal	0	17	0	0	17	0.13
9	Bhubaneswar	0	283	0	11	294	2.29
10	Bijapur	0	0	0	4	4	0.03
11	Chandigarh	6	0	6	15	27	0.21
12	Chennai	0	10	6	0	16	0.12
13	Cochin	0	14	0	0	14	0.11
14	Darbhanga	0	0	0	0	0	_ 0
15	Dehradun	32	5	70	14	121	0.94
16	Delhi-1	2656	0	0	0	2656	20.66
17	Delhi-2	491	968	915	26	2400	18.67
18	Delhi-3	220	16	374	0	610	4.74
19	Deoghar	17	6	6	0	29	0.23
20	Gangtok	15	0	0	0	15	0.12
21	Guwahati	0	0	25	0	25	0.12
22	Hyderabad	0	438	0	30	468	3.64
23	Imphal	21	0	0	0	21	0.16
24	Itanagar	0	0	0	0	0	0.10
25	Jabalpur	0	0	2	0	2	0.02
26	Jaipur	0	8	0	0	8	0.02
27	Jammu	62	46	0	0	108	0.84
28	Jodhpur	0	0	0	0	0	0.04
29	Jorhat	48	0	10	0	58	0.45
30	Karnal	4	6	12	0	22	0.17
31	Khanna	0	10	106	0	116	0.17
32	Knaima	8	0	0	0	8	0.06
33	Kolima	0	135	0	0	135	1.05
34	Koraput	0	0	0	0	0	0
35	Lucknow	0	0	0	0	0	0
36	Madurai	0	25	0	0	25	0.19
37	Mumbai	0	0	7	0	7	0.19
38		0	9	18	0	27	0.05
39	NOIDA	0	19		0	19	
37	NOIDA	l U	19	0	U	19	0.15

40	Panaji	0	1	0	0	1	0.01
41	Patna	127	95	0	0	222	1.73
42	Port Blair	38	0	16	0	54	0.42
43	Pune	0	0	0	0	0	0
44	Raghunathganj	0	0	0	0	0	0
45	Raipur	8	20	108	8	144	1.12
46	Rajkot	0	0	0	0	0	0
47	Ranchi	96	50	92	31	269	2.09
48	Saharsa	0	0	42	0	42	0.33
49	Shillong	0	22	0	0	22	0.17
50	Shimla	0	0	280	0	280	2.18
51	Siliguri	32	10	0	0	42	0.33
52	Srinagar	950	0	0	0	950	7.39
53	Trivandrum	100	50	100	0	250	1.94
54	Varanasi	0	31	24	0	55	0.43
55	Vatakara	6	0	16	21	43	0.33
56	Vijayawada	16	0	48	0	64	0.5
57	Vishakhapatnam	10	18	9	0	37	0.29
	TOTAL	7723	2532	2415	187	12857	100



**Table 25** Regional centre wise number of Programme for which Project viva – voce held at Regional Center (Face to face mode & Online mode) for ODL programme in SEPTEMBER 2023

Regiona	al Center (Face to fa	ce mode & Online m	node) for ODL progra	amme in SE	EPTEMBER 2023
S.	Name of Regional	Number of ODL	Number of	Total	% of total
NO.	Center	Programme for	ONLINE		
		which Project viva	Programme for		
		– voce held at RC	which Project viva		
		- Face to face	<ul><li>voce held</li></ul>		
		mode & ONLINE			
1	A , 1	mode	0	0	0
1	Agartala	0	0	0	
2	Ahmedabad	169	0	169	57.88
3	Aizwal	6	0	6	2.05
4	Aligarh	0	0	0	0
5	Angul	0	0	0	0
6	Bangalore	1	2	3	1.03
7	Bhagalpur	0	0	0	0
8	Bhopal	0	0	0	0
9	Bhubaneswar	5	0	5	1.71
10	Bijapur	0	0	0	0
11	Chandigarh	7	0	7	2.4
12	Chennai	0	0	0	0
13	Cochin	0	3	3	1.03
14	Darbhanga	0	0	0	0
15	Dehradun	0	0	-0	0
16	Delhi-1	1	1 1 1	2	0.68
17	Delhi-2	3	0	3	1.03
18	Delhi-3	3	0	3	1.03
19	Deoghar	7	0	7	2.4
20	Gangtok	0	0	0	0
21	Guwahati	3	0	3	1.03
22	Hyderabad	4	0	4	1.37
23	Imphal	0	0	0	0
24	Itanagar	0	0	0	0
25	Jabalpur	1	0	1	0.34
26	Jaipur	1	0	1	0.34
27	Jammu	0	0	0	0
28	Jodhpur	0	0	0	0
29	Jorhat	2	0	2	0.68
30	Karnal	1	0	1	0.34
31	Khanna	1	0	1	0.34
32	Kohima	2	0	2	0.68
33	Kolima	1	0	1	0.34
34		0	0	0	0.34
	Koraput	3	0	3	1.03
35	Lucknow	0			
36	Madurai	U	0	0	0

37	Mumbai	3	0	3	1.03
38	Nagpur	0	0	0	0
39	NOIDA	0	0	0	0
40	Panaji	0	0	0	0
41	Patna	6	0	6	2.05
42	Port Blair	0	0	0	0
43	Pune	23	0	23	7.88
44	Raghunathganj	0	0	0	0
45	Raipur	1	6	7	2.4
46	Rajkot	0	0	0	0
47	Ranchi	2	0	2	0.68
48	Saharsa	4	0	4	1.37
49	Shillong	1	0	1	0.34
50	Shimla	0	0	0	0
51	Siliguri	5	5	10	3.42
52	Srinagar	0	0	0	0
53	Trivandrum	4	0	4	1.37
54	Varanasi	0	0	0	0
55	Vatakara	0	0	0	0
56	Vijayawada	0	0	0	0
57	Vishakhapatnam	5	0	5	1.71
	Total	275	17	292	100



**Table 26** Regional centre wise number of assignments received and awards transmitted by RCs/LSCs in offline mode and online mode for ODL and ONLINE programme in SEPTEMBER 2023.

1 Aga 2 Ahr 3 Aiz 4 Alig 5 Ang 6 Ban 7 Bha 8 Bho 9 Bhu 10 Bija 11 Cha 12 Che 13 Coc 14 Dar 15 Deh 16 Dell 17 Dell	ngalore agalpur opal ubaneswar apur andigarh ennai	Number of Assignments received by RCs/LSCs in OFFLINE mode 18092 26320 1944 0 463 12000 11888 21427 0 3298	Number of Assignments received by RCs/LSCs in ONLINE mode  0 0 0 0 0 0 0 0 0 0	No. of Assignments awards transmitted to Hqrs during reporting month 17938 26320 1944 324 463 4287 13157	Number of Assignments submitted by students of ONLINE Programme  0 0 0 0 0 0 0 0 0	Number of Assignments awards OF ONLINE Programme transmitted to Hqrs during reporting month 0 0 0 0 0 0	36030 52640 3888 324 926	0.96 1.4 0.1
1 Aga 2 Ahr 3 Aiz 4 Alig 5 Ang 6 Ban 7 Bha 8 Bho 9 Bhu 10 Bija 11 Cha 12 Che 13 Coc 14 Dar 15 Deh 16 Del 17 Del	gartala medabad zwal igarh igul ngalore agalpur opal ubaneswar apur andigarh ennai	received by RCs/LSCs in OFFLINE mode 18092 26320 1944 0 463 12000 11888 21427 0 3298	received by RCs/LSCs in ONLINE mode  0 0 0 0 0 0 0 0 0 0 0 0 0 0 0 0 0 0 0	awards transmitted to Hqrs during reporting month 17938 26320 1944 324 463 4287 13157	submitted by students of ONLINE Programme  0 0 0 0 0 0 0 0	awards OF ONLINE Programme transmitted to Hqrs during reporting month 0 0 0 0 0	52640 3888 324 926	0.96 1.4 0.1 0.01
2 Ahr 3 Aiz 4 Alig 5 Ang 6 Ban 7 Bha 8 Bho 9 Bhu 10 Bija 11 Cha 12 Che 13 Coc 14 Dar 15 Deh 16 Del 17 Del	medabad zwal igarh igul ngalore agalpur opal ubaneswar apur andigarh ennai	RCs/LSCs in OFFLINE mode  18092 26320 1944 0 463 12000 11888 21427 0 3298	RCs/LSCs in ONLINE mode  0 0 0 0 0 0 0 0 0 0 0 0 0 0 0 0 0 0 0	transmitted to Hqrs during reporting month 17938 26320 1944 324 463 4287 13157	students of ONLINE Programme  0 0 0 0 0 0 0	ONLINE Programme transmitted to Hqrs during reporting month 0 0 0 0 0	52640 3888 324 926	1.4 0.1 0.01
2 Ahr 3 Aiz 4 Alig 5 Ang 6 Ban 7 Bha 8 Bho 9 Bhu 10 Bija 11 Cha 12 Che 13 Coc 14 Dar 15 Deh 16 Del 17 Del	medabad zwal igarh igul ngalore agalpur opal ubaneswar apur andigarh ennai	OFFLINE mode  18092 26320 1944 0 463 12000 11888 21427 0 3298	ONLINE mode  0 0 0 0 0 0 0 0 0 0 0	to Hqrs during reporting month 17938 26320 1944 324 463 4287 13157	ONLINE Programme  0 0 0 0 0 0 0 0	Programme transmitted to Hqrs during reporting month 0 0 0 0 0 0 0 0 0 0 0 0 0 0 0 0 0 0 0	52640 3888 324 926	1.4 0.1 0.01
2 Ahr 3 Aiz 4 Alig 5 Ang 6 Ban 7 Bha 8 Bho 9 Bhu 10 Bija 11 Cha 12 Che 13 Coc 14 Dar 15 Deh 16 Del 17 Del	medabad zwal igarh igul ngalore agalpur opal ubaneswar apur andigarh ennai	mode  18092 26320 1944 0 463 12000 11888 21427 0 3298	0 0 0 0 0 0 0 0	during reporting month 17938 26320 1944 324 463 4287 13157	Programme  0 0 0 0 0 0 0 0 0 0	transmitted to Hqrs during reporting month 0 0 0 0 0 0	52640 3888 324 926	1.4 0.1 0.01
2 Ahr 3 Aiz 4 Alig 5 Ang 6 Ban 7 Bha 8 Bho 9 Bhu 10 Bija 11 Cha 12 Che 13 Coc 14 Dar 15 Deh 16 Del 17 Del	medabad zwal igarh igul ngalore agalpur opal ubaneswar apur andigarh ennai	18092 26320 1944 0 463 12000 11888 21427 0 3298	0 0 0 0 0 0 0	reporting month 17938 26320 1944 324 463 4287 13157	0 0 0 0 0	Hqrs during reporting month 0 0 0 0 0 0 0 0 0 0 0 0 0 0 0 0 0 0 0	52640 3888 324 926	1.4 0.1 0.01
2 Ahr 3 Aiz 4 Alig 5 Ang 6 Ban 7 Bha 8 Bho 9 Bhu 10 Bija 11 Cha 12 Che 13 Coc 14 Dar 15 Deh 16 Del 17 Del	medabad zwal igarh igul ngalore agalpur opal ubaneswar apur andigarh ennai	26320 1944 0 463 12000 11888 21427 0 3298	0 0 0 0 0 0	month 17938 26320 1944 324 463 4287 13157	0 0 0 0	reporting month 0 0 0 0 0 0 0	52640 3888 324 926	1.4 0.1 0.01
2 Ahr 3 Aiz 4 Alig 5 Ang 6 Ban 7 Bha 8 Bho 9 Bhu 10 Bija 11 Cha 12 Che 13 Coc 14 Dar 15 Deh 16 Del 17 Del	medabad zwal igarh igul ngalore agalpur opal ubaneswar apur andigarh ennai	26320 1944 0 463 12000 11888 21427 0 3298	0 0 0 0 0 0	17938 26320 1944 324 463 4287 13157	0 0 0 0	0 0 0 0 0	52640 3888 324 926	1.4 0.1 0.01
2 Ahr 3 Aiz 4 Alig 5 Ang 6 Ban 7 Bha 8 Bho 9 Bhu 10 Bija 11 Cha 12 Che 13 Coc 14 Dar 15 Deh 16 Del 17 Del	medabad zwal igarh igul ngalore agalpur opal ubaneswar apur andigarh ennai	26320 1944 0 463 12000 11888 21427 0 3298	0 0 0 0 0 0	26320 1944 324 463 4287 13157	0 0 0 0	0 0 0 0	52640 3888 324 926	1.4 0.1 0.01
3 Aiz 4 Alig 5 Ang 6 Ban 7 Bha 8 Bho 9 Bhu 10 Bija 11 Cha 12 Che 13 Coc 14 Dar 15 Deh 16 Deli 17 Deli	zwal igarh igarh gul ngalore agalpur opal ubaneswar apur andigarh ennai	1944 0 463 12000 11888 21427 0 3298	0 0 0 0 0	1944 324 463 4287 13157	0 0 0 0	0 0 0	3888 324 926	0.1 0.01
4 Alig 5 Ang 6 Ban 7 Bha 8 Bho 9 Bhu 10 Bija 11 Cha 12 Che 13 Coc 14 Dar 15 Deh 16 Deli 17 Deli	igarh igul ngalore agalpur opal ubaneswar apur andigarh ennai	0 463 12000 11888 21427 0 3298	0 0 0 0	324 463 4287 13157	0 0 0	0 0 0	324 926	0.01
5 Ang 6 Ban 7 Bha 8 Bho 9 Bhu 10 Bija 11 Cha 12 Che 13 Coc 14 Dar 15 Deh 16 Deli 17 Deli	gul ngalore agalpur opal ubaneswar apur andigarh ennai	463 12000 11888 21427 0 3298	0 0 0 0	463 4287 13157	0	0	926	
6 Ban 7 Bha 8 Bho 9 Bhu 10 Bija 11 Cha 12 Che 13 Coc 14 Dar 15 Deh 16 Deli 17 Deli	ngalore agalpur opal ubaneswar apur andigarh ennai	12000 11888 21427 0 3298	0 0 0	4287 13157	0	0		0.02
7 Bha 8 Bho 9 Bhu 10 Bija 11 Cha 12 Che 13 Coc 14 Dar 15 Deh 16 Deli 17 Deli	agalpur opal ubaneswar apur andigarh ennai	11888 21427 0 3298	0	13157			4	0.02
8 Bhu 9 Bhu 10 Bija 11 Cha 12 Che 13 Coc 14 Dar 15 Deh 16 Del 17 Del	opal ubaneswar apur andigarh ennai	21427 0 3298	0		6	6	16287	0.43
9 Bhu 10 Bija 11 Cha 12 Che 13 Coc 14 Dar 15 Deh 16 Deli 17 Deli	ubaneswar apur andigarh ennai	0 3298		C7.4	U	U	25057	0.67
10         Bija           11         Cha           12         Che           13         Coc           14         Dar           15         Deh           16         Deli           17         Deli	apur andigarh ennai	3298	0	674	250	50	22401	0.6
11         Cha           12         Che           13         Coc           14         Dar           15         Deh           16         Deli           17         Deli	andigarh ennai		U .	6245	110	80	6435	0.17
11         Cha           12         Che           13         Coc           14         Dar           15         Deh           16         Dell           17         Dell	andigarh ennai		0	287	8	0	3593	0.1
12         Che           13         Coc           14         Dar           15         Deh           16         Deli           17         Deli	ennai	55420	0	50200	0	0	105620	2.81
13         Coc           14         Dar           15         Deh           16         Del           17         Del		489	32	3271	0	0	3792	0.1
14         Dar           15         Deh           16         Del           17         Del		48819	0	39313	15	0	88147	2.35
15 Deh 16 Deli 17 Deli	rbhanga	19304	0	20933	0	0	40237	1.07
16 Dell 17 Dell	hradun	41791	0	13800	0	0	55591	1.48
17 Dell		0	0	0	0	0	0	0
	lhi-2	70	0	104863	1218	484	106635	2.84
18 Dell	lhi-3	46322	230376	242885	652	710	520945	13.88
	oghar	60000	59331	4348	0	0	123679	3.3
	ngtok	20467	20467	20467	20	0	61421	1.64
	wahati	2674	0	2872	0	0	5546	0.15
	derabad	22949	0	22949	0	0	45898	1.22
	phal	11824	0	11760	0	0	23584	0.63
	nagar	34314	0	30814	0	0	65128	1.74
	palpur	622	0	622	0	0	1244	0.03
26 Jaip		10394	0	2240	674	0	13308	0.35
	nmu	127936	0	69736	0	0	197672	5.27
	dhpur	0	0	0	0	0	0	0
29 Jorh	•	4170	0	4170	0	0	8340	0.22
30 Kar		355738	0	111334	0	0	467072	12.44
	anna	42446	0	41484	0	0	83930	2.24
	hima	12108	0	12108	0	0	24216	0.65
	olkata	28082	24	27492	0	0	55598	1.48
	oraput	156	0	4242	0	0	4398	0.12
	cknow	4310	0	7450	0	0	11760	0.12
	adurai	681	0	1771	44	0	2496	0.07
	ımbai	16250	0	8000	144	0	24394	0.65
	gpur	12469	0	11562	0	0	24031	0.63
	gpur DIDA	15251	0	14894	1304	883	32332	0.86
			0		0			
40 Pan 41 Patr	•	14748 236918	31631	1363 268549	211	0	16111 537309	0.43 14.32

42	Port Blair	1802	0	1802	0	0	3604	0.1
43	Pune	21237	0	21213	0	0	42450	1.13
44	Raghunathganj	3214	19	3113	19	2	6367	0.17
45	Raipur	9000	8872	8872	0	0	26744	0.71
46	Rajkot	5230	0	5148	31	21	10430	0.28
47	Ranchi	22553	52	8871	3	77	31556	0.84
48	Saharsa	86351	8	15378	12	7	101756	2.71
49	Shillong	2976	0	2976	0	0	5952	0.16
50	Shimla	122436	30778	27592	59	0	180865	4.82
51	Siliguri	8438	0	8429	0	0	16867	0.45
52	Srinagar	0	18000	17929	0	0	35929	0.96
53	Trivandrum	70000	0	62800	1200	77	134077	3.57
54	Varanasi	43625	0	4182	161	3	47971	1.28
55	Vatakara	101226	2100	48757	18	0	152101	4.05
56	Vijayawada	9555	22	9555	159	0	19291	0.51
57	Vishakhapatnam	9687	0	9687	111	0	19485	0.52
60	Total	1859484	401712	1483435	6429	2400	3753460	100



PART V – Monitoring of Study Centres Activities

THE PEOPLE'S

UNIVERSITY

Table 27 Regional centre wise number of Induction Meeting (IM) attended by officials of RC in ONLINE and face to face mode in SEPTEMBER 2023

S. No.	Regional Center	Number of Induction Meeting(s) attended by officials of RC - ONLINE mode	Number of Induction Meeting(s) attended by officials of RC - Face to face mode	Total	% of total
1	Agartala	0	0	0	0
2	Ahmedabad	0	0	0	0
3	Aizwal	0	0	0	0
4	Aligarh	0	0	0	0
5	Angul	0	0	0	0
6	Bangalore	5	5	10	5
7	Bhagalpur	1	0	1	1
8	Bhopal	3	0	3	3
9	Bhubaneswar	4	0	4	4
10	Bijapur	3	0	3	3
11	Chandigarh	15	0	15	15
12	Chennai	3	0	3	3
13	Cochin	2	0	2	2
14	Darbhanga	1	0	1	1
15	Dehradun	7	0	7	7
16	Delhi-1	2	38	40	2
17	Delhi-2	11	0	11	11
18	Delhi-3	3	0	3	3
19	Deoghar	1	0	1	1
20	Gangtok	0	0	0	0
21	Guwahati	1	0	1	1
22	Hyderabad	2	2	4	2
23	Imphal	0	0	0	0
24	Itanagar	0	0	0	0
25	Jabalpur	12	0	12	12
26	Jaipur	6	2	8	6
27	Jammu	0	1	1	0
28	Jodhpur	0	0	0	0
29	Jorhat	1	0	1	1
30	Karnal	0	2	2	0
31	Khanna	0	0	0	0
32	Kohima	1	0	1	1
33	Kolkata	0	0	0	0
34	Koraput	2	0	2	2
35	Lucknow	0	0	0	0
36	Madurai	5	0	5	5
37	Mumbai	1	0	1	1
38	Nagpur	3	2	5	3
39	NOIDA	1	0	1	1

40	Panaji	1	0	1	1
41	Patna	2	0	2	2
42	Port Blair	0	0	0	0
43	Pune	3	0	3	3
44	Raghunathganj	0	0	0	0
45	Raipur	2	2	4	2
46	Rajkot	0	0	0	0
47	Ranchi	2	4	6	2
48	Saharsa	0	0	0	0
49	Shillong	5	0	5	5
50	Shimla	1	0	1	1
51	Siliguri	0	0	0	0
52	Srinagar	0	0	0	0
53	Trivandrum	2	0	2	2
54	Varanasi	1	1	2	1
55	Vatakara	1	0	1	1
56	Vijayawada	1	0	1	1
57	Vishakhapatnam	0	0	0	0
	TOTAL	117	59	176	117

## THE PEOPLE'S UNIVERSITY

**Table 28** Regional centre wise number of academic counseling sessions visited/monitored by officials of RC in SEPTEMBER 2023

S. No.	Regional Center	Number of academic counseling sessions visited/monitored by officials of RC	% of total
1	Agartala	0	0
2	Ahmedabad	2	0.56
3	Aizwal	0	0
4	Aligarh	0	0
5	Angul	0	0
6	Bangalore	77	21.45
7	Bhagalpur	0	0
8	Bhopal	0	0
9	Bhubaneswar	0	0
10	Bijapur	4	1.11
11	Chandigarh	0	0
12	Chennai	6	1.67
13	Cochin	6	1.67
14	Darbhanga	0	0
15	Dehradun	5	1.39
16	Delhi-1	0	
17	Delhi-2	32	8.91
18	Delhi-3	0	0
19	Deoghar	1 1	0.28
20	Gangtok	0	0
21	Guwahati	0	0
22	Hyderabad	0	0
23	Imphal	0	0
24	Itanagar	0	0
25	Jabalpur	0	0
26	Jaipur	4	1.11
27	Jammu	46	12.81
28	Jodhpur	0	0
29	Jorhat	0	0
30	Karnal	0	0
31	Khanna	0	0
32	Kohima	0	0
33	Kolkata	0	0
34	Koraput	0	0
35	Lucknow	0	0
36	Madurai	25	6.96

37	Mumbai	2	0.56
38	Nagpur	0	0
39	NOIDA	4	1.11
40	Panaji	0	0
41	Patna	17	4.74
42	Port Blair	0	0
43	Pune	0	0
44	Raghunathganj	0	0
45	Raipur	8	2.23
46	Rajkot	0	0
47	Ranchi	50	13.93
48	Saharsa	0	0
49	Shillong	5	1.39
50	Shimla	5	1.39
51	Siliguri	0	0
52	Srinagar	20	5.57
53	Trivandrum	10	2.79
54	Varanasi	7	1.95
55	Vatakara	21	5.85
56	Vijayawada	2	0.56
57	Vishakhapatnam	0	0
	TOTAL	359	100



Table 29 Regional centre wise number of TEE centers visited/monitored by RC (Please submit this information only if the activity was done in the month for which you are reporting.) in SEPTEMBER 2023

S. NO.	Name of Regional Center	Number of TEE centers visited/monitored by RC	Number of TEEP centers visited/monitored by RC	Number of entrance exam centers visited/monitored by RC	Total	% of total
1	Agartala	0	0	0	0	0
2	Ahmedabad	0	0	0	0	0
3	Aizwal	0	0	0	0	0
4	Aligarh	0	0	0	0	0
5	Angul	0	0	0	0	0
6	Bangalore	0	10	0	10	34.48
7	Bhagalpur	0	4	0	4	13.79
8	Bhopal	0	0	0	0	0
9	Bhubaneswar	0	0	0	0	0
10	Bijapur	0	0	0	0	0
11	Chandigarh	0	0	0	0	0
12	Chennai	0	0	0	0	0
13	Cochin	0	5	0	5	17.24
14	Darbhanga	0	0	0	0	0
15	Dehradun	0	0	0	0	0
16	Delhi-1	0	0	0	0	0
17	Delhi-2	0	0	0	0	0
18	Delhi-3	2	0	0	2	6.9
19	Deoghar	0	0	0	0	0
20	Gangtok	0	0	0	0	0
21	Guwahati	0	0	0	0	0
22	Hyderabad	0	0	0	0	0
23	Imphal	0	0	0	0	0
24	Itanagar	0	0	0	0	0
25	Jabalpur	0	4	0	4	13.79
26	Jaipur	0	0	0	0	0
27	Jammu	0	0	0	0	0
28	Jodhpur	0	0	0	0	0
29	Jorhat	0	0	0	0	0
30	Karnal	0	0	0	0	0
31	Khanna	0	0	0	0	0
32	Kohima	0	0	0	0	0
33	Kolkata	0	0	0	0	0
34	Koraput	0	0	0	0	0
35	Lucknow	0	0	0	0	0
36	Madurai	0	0	0	0	0
37	Mumbai	0	2	0	2	6.9
38	Nagpur	0	0	0	0	0

39	NOIDA	0	0	0	0	0
40	Panaji	0	0	0	0	0
41	Patna	0	0	0	0	0
42	Port Blair	0	0	0	0	0
43	Pune	0	0	0	0	0
44	Raghunathganj	0	0	0	0	0
45	Raipur	0	0	0	0	0
46	Rajkot	0	0	0	0	0
47	Ranchi	0	0	0	0	0
48	Saharsa	0	0	0	0	0
49	Shillong	0	2	0	2	6.9
50	Shimla	0	0	0	0	0
51	Siliguri	0	0	0	0	0
52	Srinagar	0	0	0	0	0
53	Trivandrum	0	0	0	0	0
54	Varanasi	0	0	0	0	0
55	Vatakara	0	0	0	0	0
56	Vijayawada	0	0	0	0	0
57	Vishakhapatnam	0	0	0	0	0
60	Total	2	27	0	29	100





Table 30 Regional Centers wise students queries handled through various modes in SEPTEMBER 2023.

~ 1	SEPTEMBER.			DI		-	-		F	- C		m . 1
S.	Name of Regional	By	Email	Phone	i-	Face-to-	Face	Twitter	RTI	Court	Any	Total queries
No.	Center	Post			GRAM	Face	Book			Cases	other	handled
						Queries						
1.	Agartala	154	319	459	212	777	0	0	0	0	0	1921
2.	Ahmedabad	189	2064	320	870	41	0	0	2	0	0	3486
3.	Aizwal	76	241	624	69	0	0	0	0	0	0	1010
4.	Aligarh	24	275	76	227	102	214	154	0	0	0	1072
5.	Angul	20	230	350	26	120	22	15	0	0	0	783
6.	Bangalore	98	10917	1001	1700	1250	0	0	0	0	0	14966
7.	Bhagalpur	52	506	478	260	416	0	0	0	0	0	1712
8.	Bhopal	27	4250	1420	392	675	12	10	1	0	0	6787
9.	Bhubaneswar	420	4450	785	651	1581	5	3	12	0	0	7907
10.	Bijapur	86	195	806	106	155	4	1	0	0	0	1353
11.	Chandigarh	28	1656	57	760	1050	5	0	0	0	0	3556
12.	Chennai	57	12151	2181	459	768	0	0	2	0	0	15618
13.	Cochin	551	2825	151	1063	1312	0	0	1	0	0	5903
14.	Darbhanga	232	660	875	313	573	0	0	4	0	0	2657
15.	Dehradun	51	832	630	737	1043	0	0	4	4	0	3301
16.	Delhi-1	955	6779	0	4537	5517	0	0	8	0	0	17796
17.	Delhi-2	257	8185	318	6710	10920	0	10	23	0	0	26423
18.	Delhi-3	392	6247	2275	3808	6749	4	10	11	0	1	19497
19.	Deoghar	90	500	1500	409	565	_ 0	0	0	0	0	3064
20.	Gangtok	20	75	500	72	432	0	0	0	0	0	1099
21.	Guwahati	220	1126	656	486	1272	0	0	3	0	0	3763
22.	Hyderabad	115	2648	2781	828	0	0	0	1	0	0	6373
23.	Imphal	59	95	697	75	108	0	0	0	0	0	1034
24.	Itanagar	0	140	150	60	300	0	0	0	1	0	651
25.	Jabalpur	6	140	395	231	172	0	0	0	0	2200	3144
26.	Jaipur	219	1497	467	535	55	17	14	0	0	0	2804
27.	Jammu	710	1058	2200	1222	2375	30	30	0	0	0	7625
28.	Jodhpur	0	0	0	0	0	0	0	0	0	0	0
29.	Jorhat	27	538	1092	213	264	30	15	1	1	0	2181
30.	Karnal	550	2010	1200	1955	700	0	0	8	1	0	6424
31.	Khanna	146	1259	2154	790	373	0	0	1	0	0	4723
32.	Kohima	0	42	53	175	44	164	0	1	0	0	479
33.	Kolkata	180	2944	1563	1163	586	0	0	1	0	0	6437
34.	Koraput	76	134	512	276	181	0	0	2	1	0	1182
35.	Lucknow	153	1614	567	1289	300	10	1	3	0	0	3937
36.	Madurai	23	482	173	206	65	76	161	0	0	0	1186
37.	Mumbai	67	3100	50	904	553	40	92	5	0	0	4811
38.	Nagpur	92	16913	1630	295	729	31	13	2	0	0	19705
39.	NOIDA	479	2752	212	1542	3126	8	7	10	0	0	8136
40.	Panaji	104	227	889	164	384	0	0	0	0	0	1768
41.	Patna	62	863	500	2264	1364	0	0	8	5	0	5066
42.	Port Blair	110	135	1050	62	184	0	0	0	0	0	1541
43.	Pune	412	323	247	448	318	0	0	0	1	0	1749
44.	Raghunathganj	21	143	281	10	53	17	0	0	0	0	525
45.	Raipur	52	342	247	178	237	54	0	1	1	0	1112
46.	Rajkot	141	292	0	234	101	0	0	0	0	0	768
47.	Ranchi	144	2243	1270	717	1618	7	4	3	0	16	6022
48.	Saharsa	687	519	395	196	332	7	3	1	0	0	2140
49.	Shillong	36	786	275	245	447	11	10	0	0	0	1810
50.	Shimla	17	3642	1670	879	530	0	0	0	3	0	6741
51.	Siliguri	103	861	825	263	924	1	1	0	0	0	2978
52.	Srinagar	6	1495	1008	833	3819	0	0	2	0	0	7163
53.	Trivandrum	425	2103	3625	464	1976	21	1	1	0	0	8616
54.	Varanasi	3	1170	1865	680	1867	50	12	2	0	0	5649
55.	Vatakara	152	1921	1266	646	198	0	0	0	0	0	4183
56.	Vijayawada	2	278	457	206	119	0	0	0	0	0	1062
57.	Vishakhapatnam	20	381	248	440	203	1	1	1	0	0	1295
	TOTAL	9398	119573	47476	44555	59923	841	568	125	18	2217	284694

Table 31 Regional Centre wise total number of students' queries handled in SEPTEMBER2023.

S. No.	Regional Centre	Total queries handled	% of total
1	Agartala	1921	0.67
2	Ahmedabad	3486	1.22
3	Aizwal	1010	0.35
4	Aligarh	1072	0.38
5	Angul	783	0.28
6	Bangalore	14966	5.26
7	Bhagalpur	1712	0.6
8	Bhopal	6787	2.38
9	Bhubaneswar	7907	2.78
10	Bijapur	1353	0.48
11	Chandigarh	3556	1.25
12	Chennai	15618	5.49
13	Cochin	5903	2.07
14	Darbhanga	2657	0.93
15	Dehradun	3301	1.16
16	Delhi-1	17796	6.25
17	Delhi-2	26423	9.28
18	Delhi-3	19497	6.85
19	Deoghar	3064	1.08
20	Gangtok	1099	0.39
21	Guwahati	3763	1.32
22	Hyderabad	6373	2.24
23	Imphal	1034	0.36
24	Itanagar	651	0.23
25	Jabalpur	3144	7 11 11 1
26	Jaipur	2804	0.98
27	Jammu	7625	2.68
28	Jodhpur	0	0
29	Jorhat	2181	0.77
30	Karnal	6424	2.26
31	Khanna	4723	1.66
32	Kohima	479	0.17
33	Kolkata	6437	2.26
34	Koraput	1182	0.42
35	Lucknow	3937	1.38
36	Madurai	1186	0.42
37	Mumbai	4811	1.69
38	Nagpur	19705	6.92
39	NOIDA	8136	2.86
40	Panaji	1768	0.62
41	Patna	5066	1.78

42	Port Blair	1541	0.54
43	Pune	1749	0.61
44	Raghunathganj	525	0.18
45	Raipur	1112	0.39
46	Rajkot	768	0.27
47	Ranchi	6022	2.12
48	Saharsa	2140	0.75
49	Shillong	1810	0.64
50	Shimla	6741	2.37
51	Siliguri	2978	1.05
52	Srinagar	7163	2.52
53	Trivandrum	8616	3.03
54	Varanasi	5649	1.98
55	Vatakara	4183	1.47
56	Vijayawada	1062	0.37
57	Vishakhapatnam	1295	0.45
		284694	100



Table 32 Regional Centers wise number of SMSs utilized for students support in SEPTEMBER 2023.

Center         used           1         Agartala         0           2         Ahmedabad         0           3         Aizwal         0           4         Aligarh         0           5         Angul         0           6         Bangalore         0           7         Bhagalpur         35876           8         Bhopal         0           9         Bhubaneswar         38100           10         Bijapur         10109	0 0 0 0 0 0 4.33 0 4.6 1.22 0.09 0.79 0 1.49 0.09
2       Ahmedabad       0         3       Aizwal       0         4       Aligarh       0         5       Angul       0         6       Bangalore       0         7       Bhagalpur       35876         8       Bhopal       0         9       Bhubaneswar       38100         10       Bijapur       10109	0 0 0 0 4.33 0 4.6 1.22 0.09 0.79 0 1.49
3       Aizwal       0         4       Aligarh       0         5       Angul       0         6       Bangalore       0         7       Bhagalpur       35876         8       Bhopal       0         9       Bhubaneswar       38100         10       Bijapur       10109	0 0 0 4.33 0 4.6 1.22 0.09 0.79 0 1.49
4       Aligarh       0         5       Angul       0         6       Bangalore       0         7       Bhagalpur       35876         8       Bhopal       0         9       Bhubaneswar       38100         10       Bijapur       10109	0 0 4.33 0 4.6 1.22 0.09 0.79 0 1.49
5       Angul       0         6       Bangalore       0         7       Bhagalpur       35876         8       Bhopal       0         9       Bhubaneswar       38100         10       Bijapur       10109	0 4.33 0 4.6 1.22 0.09 0.79 0 1.49
6       Bangalore       0         7       Bhagalpur       35876         8       Bhopal       0         9       Bhubaneswar       38100         10       Bijapur       10109	4.33 0 4.6 1.22 0.09 0.79 0 1.49
7       Bhagalpur       35876         8       Bhopal       0         9       Bhubaneswar       38100         10       Bijapur       10109	0 4.6 1.22 0.09 0.79 0 1.49
8         Bhopal         0           9         Bhubaneswar         38100           10         Bijapur         10109	4.6 1.22 0.09 0.79 0 1.49
9         Bhubaneswar         38100           10         Bijapur         10109	1.22 0.09 0.79 0 1.49
	0.09 0.79 0 1.49
	0.79 0 1.49
11 Chandigarh 778	0.79 0 1.49
12 Chennai 6581	1.49
13 Cochin 0	
14 Darbhanga 12317	
15 Dehradun 773	
16 Delhi-1 0	0
17 Delhi-2 267409	32.26
18 Delhi-3 53903	6.5
19 Deoghar 30542	3.68
20 Gangtok 0	0
21 Guwahati 11824 -	1.43
22 Hyderabad 5227	0.63
23 Imphal 4046	0.49
24 Itanagar 0	0
25 Jabalpur 5822	0.7
26 Jaipur 32718	3.95
27 Jammu 22987	2.77
28 Jodhpur 0	0
29 Jorhat 275	0.03
30 Karnal 15950	1.92
31 Khanna 0	0
32 Kohima 7943	0.96
33 Kolkata 0	0
34 Koraput 3201	0.39
35 Lucknow 6800	0.82
36 Madurai 12044	1.45
37 Mumbai 0	0
38 Nagpur 29611	3.57
39 NOIDA 0	0

		1	
40	Panaji	0	0
41	Patna	71635	8.64
42	Port Blair	0	0
43	Pune	1518	0.18
44	Raghunathganj	0	0
45	Raipur	338	0.04
46	Rajkot	1184	0.14
47	Ranchi	33108	3.99
48	Saharsa	4	0
49	Shillong	10939	1.32
50	Shimla	13875	1.67
51	Siliguri	0	0
52	Srinagar	35775	4.32
53	Trivandrum	8185	0.99
54	Varanasi	21560	2.6
55	Vatakara	0	0
56	Vijayawada	1382	0.17
57	Vishakhapatnam	14491	1.75
	Total	828830	100



Table 33 Regional centers wise number of grievance redressal camp(s) organized by RCs/LSCs in online and face to face mode in SEPTEMBER 2023

S.NO.	Name of Regional Center	Number of Grievance Redressal Camp(s) organized by RCs/LSCs	Number of Grievance Redressal Camp(s) organized by RCs/LSCs	Total	% of total
		- (ONLINE mode)	- (face to face mode)		
1	Agartala	0	0	0	0
2	Ahmedabad	0	0	0	0
3	Aizwal	0	0	0	0
4	Aligarh	0	0	0	0
5	Angul	0	0	0	0
6	Bangalore	2	0	2	2.9
7	Bhagalpur	0	0	0	0
8	Bhopal	0	1	1	1.45
9	Bhubaneswar	0	0	0	0
10	Bijapur	0	0	0	0
11	Chandigarh	0	1	1	1.45
12	Chennai	1	0	1	1.45
13	Cochin	1	0	1	1.45
14	Darbhanga	0	0	0	0
15	Dehradun	6	1	7	10.14
16	Delhi-1	0	0	0	0
17	Delhi-2	0	0	0	0
18	Delhi-3	0	0	0	0
19	Deoghar	0	0	0	0
20	Gangtok	0	0	0	0
21	Guwahati	3	0	3	4.35
22	Hyderabad	0	0	0	0
23	Imphal	0	0	0	0
24	Itanagar	0	0	0	0
25	Jabalpur	# # 11	0	1	1.45
26	Jaipur	0	0	0	0
27	Jammu	6	8	14	20.29
28	Jodhpur	0	0	0	0
29	Jorhat	0	0	0	0
30	Karnal	4	6	10	14.49
31	Khanna	0	1	1	1.45
32	Kohima	3	0	3	4.35
33	Kolkata	0	0	0	0
34	Koraput	0	0	0	0
35	Lucknow	1	0	1	1.45
36	Madurai	1	0	1	1.45
37	Mumbai	2	0	2	2.9
38	Nagpur	0	0	0	0
39	NOIDA	0	0	0	0
40	Panaji	0	0	0	0
41	Patna	1	0	1	1.45
42	Port Blair	0	0	0	0
43	Pune	0	0	0	0
44	Raghunathganj	0	0	0	0
45	Raipur	4	0	4	5.8
46	Rajkot	0	0	0	0
47	Ranchi	4	0	4	5.8
48	Saharsa	0	0	0	0
49	Shillong	2	0	2	2.9
50	Shimla	0	3	3	4.35
51	Siliguri	0	0	0	0

52	Srinagar	2	0	2	2.9
53	Trivandrum	0	0	0	0
54	Varanasi	4	0	4	5.8
55	Vatakara	0	0	0	0
56	Vijayawada	0	0	0	0
57	Vishakhapatnam	0	0	0	0
	Total	48	21	69	100



## Part VII - Academic Activities by Regional Centre



Table 34 Regional centers wise number of research and professional development by regional center academics in SEPTEMBER 2023.

S. NO.	Name of Regional Center	Total R & D activities	% of total R&D
1	Agartala	0	0
2	Ahmedabad	0	0
3	Aizwal	0	0
4	Aligarh	0	0
5	Angul	0	0
6	Bangalore	4	3.64
7	Bhagalpur	12	10.91
8	Bhopal	0	0
9	Bhubaneswar	9	8.18
10	Bijapur	2	1.82
11	Chandigarh	0	0
12	Chennai	0	0
13	Cochin	5	4.55
14	Darbhanga	0	0
15	Dehradun	0	0
16	Delhi-1	0	0
17	Delhi-2	4	3.64
18	Delhi-3	4	3.64
19	Deoghar	0	0
20	Gangtok	1	0.91
21	Guwahati	0	0
22	Hyderabad	0	0
23	Imphal	0	0
24	Itanagar	0	0
25	Jabalpur	14	12.73
26	Jaipur	10	9.09
27	Jammu	1	0.91
28	Jodhpur	0	0
29	Jorhat	1	0.91
30	Karnal	1	0.91
31	Khanna	0	0
32	Kohima	0	0
33	Kolkata	0	0
34	Koraput	2	1.82
35	Lucknow	6	5.45
36	Madurai	0	0
37	Mumbai	0	0
38	Nagpur	5	4.55
39	NOIDA	1	0.91
40	Panaji	0	0
41	Patna	6	5.45
42	Port Blair	1	0.91
43	Pune	3	2.73

44	Raghunathganj	0	0
45	Raipur	3	2.73
46	Rajkot	4	3.64
47	Ranchi	2	1.82
48	Saharsa	0	0
49	Shillong	3	2.73
50	Shimla	3	2.73
51	Siliguri	0	0
52	Srinagar	0	0
53	Trivandrum	0	0
54	Varanasi	0	0
55	Vatakara	0	0
56	Vijayawada	2	1.82
57	Vishakhapatnam	1	0.91
	Total	110	100





 Table 35:
 Regional Centre wise total expenditure in SEPTEMBER 2023.

S. No.	Name of Regional Center	Total expenditures	% of total
1	Agartala	2439476	1.08
2	Ahmedabad	2103214	0.93
3	Aizwal	2126333	0.94
4	Aligarh	0	0.00
5	Angul	1329072	0.59
6	Bangalore	5030329	2.22
7	Bhagalpur	1751382	0.77
8	Bhopal	4767526	2.10
9	Bhubaneswar	3388052	1.49
10	Bijapur	988195	0.44
11	Chandigarh	3834716	1.69
12	Chennai	1826116	0.81
13	Cochin	3294086	1.45
14	Darbhanga	1855206	0.82
15	Dehradun	3335558	1.47
16	Delhi-1	11200082	4.94
17	Delhi-2	35259103	15.56
18	Delhi-3	4301402	1.90
19	Deoghar	1121445	0.49
20	Gangtok	2740512	1.21
21	Guwahati	2813913	1.24
22	Hyderabad	3081917	1.36
23	Imphal	2236757	0.99
24	Itanagar	2415022	1.07
25	Jabalpur	4578365	2.02
26	Jaipur	3170644	1.40
27	Jammu	4376322	1.93
28	Jodhpur	0	0.00
29	Jorhat	2581080	1.14
30	Karnal	10462892	4.62
31	Khanna	4077300	1.80
32	Kohima	2162858	0.95
33	Kolkata	8880002	3.92
34	Koraput	2146892	0.95
35	Lucknow	6371890	2.81
36	Madurai	1759317	0.78
37	Mumbai	2201514	0.97
38	Nagpur	4211434	1.86
39	NOIDA	10224433	4.51
40	Panaji	1284589	0.57
41	Patna	6943878	3.06

42	Port Blair	1336993	0.59
43	Pune	2641357	1.17
44	Raghunathganj	0	0.00
45	Raipur	5214994	2.30
46	Rajkot	1272138	0.56
47	Ranchi	7176917	3.17
48	Saharsa	3547129	1.57
49	Shillong	3969764	1.75
50	Shimla	4671445	2.06
51	Siliguri	663429	0.29
52	Srinagar	9747027	4.30
53	Trivandrum	1750208	0.77
54	Varanasi	1144758	0.51
55	Vatakara	2221126	0.98
56	Vijayawada	1431525	0.63
57	Vishakhapatnam	1181862	0.52
	Total	226643496	100.00

<sup>\*</sup>MMR not received from RC Jodhpur



Table 36 Regional Centre wise expenditure on Salaries of Regular Staff in SEPTEMBER 2023.

S.NO.	Name of	Regular Staff	Total expenditures	% of total
	Regional Center	Salary		, 5 52 15 555
1	Agartala	908570	2439476	37.24
2	Ahmedabad	1345131	2103214	63.96
3	Aizwal	955980	2126333	44.96
4	Aligarh	0	0	#NUM!
5	Angul	266143	1329072	20.02
6	Bangalore	2383463	5030329	47.38
7	Bhagalpur	827461	1751382	47.25
8	Bhopal	2090361	4767526	43.85
9	Bhubaneswar	1858184	3388052	54.85
10	Bijapur	442737	988195	44.8
11	Chandigarh	2023428	3834716	52.77
12	Chennai	1359214	1826116	74.43
13	Cochin	1867520	3294086	56.69
14	Darbhanga	516041	1855206	27.82
15	Dehradun	1719868	3335558	51.56
16	Delhi-1	2210033	11200082	19.73
17	Delhi-2	2961332	35259103	8.4
18	Delhi-3	1399332	4301402	32.53
19	Deoghar	759163	1121445	67.7
20	Gangtok	693486	2740512	25.3
21	Guwahati	1350372	2813913	47.99
22	Hyderabad	1818218	3081917	59
23	Imphal	1027196	2236757	45.92
24	Itanagar	466244	2415022	19.31
25	Jabalpur	1307351	4578365	28.55
26	Jaipur	2086609	3170644	65.81
27	Jammu	856833	4376322	19.58
28	Jodhpur	0	0	#NUM!
29	Jorhat	622747	2581080	24.13
30	Karnal	1201666	10462892	11.49
31	Khanna	863028	4077300	21.17
32	Kohima	726463	2162858	33.59
33	Kolkata	2272378	8880002	25.59
34	Koraput	1036203	2146892	48.27
35	Lucknow	2469841	6371890	38.76
36	Madurai	1255102	1759317	71.34
37	Mumbai	647210	2201514	29.4
38	Nagpur	1076712	4211434	25.57
39	NOIDA	2558885	10224433	25.03
40	Panaji	784259	1284589	61.05
41	Patna	2319994	6943878	33.41
42	Port Blair	861579	1336993	64.44
43	Pune	1520787	2641357	57.58
44	Raghunathganj	0	0	#NUM!

	Total	68845111	226643496	30.38
57	Vishakhapatnam	743071	1181862	62.87
56	Vijayawada	991690	1431525	69.28
55	Vatakara	589150	2221126	26.52
54	Varanasi	1051944	1144758	91.89
53	Trivandrum	1038876	1750208	59.36
52	Srinagar	431887	9747027	4.43
51	Siliguri	633224	663429	95.45
50	Shimla	989774	4671445	21.19
49	Shillong	1616482	3969764	40.72
48	Saharsa	688380	3547129	19.41
47	Ranchi	1529237	7176917	21.31
46	Rajkot	531816	1272138	41.8
45	Raipur	2292456	5214994	43.96

<sup>\*</sup>MMR not received from RC Jodhpur



Table 37 Regional Centre wise expenditure on salaries of DW staff in SEPTEMBER 2023.

S. No.	Name of Regional	Daily Wage	Total Expenditure	% of total
	Center	payment		expenditure
1	Agartala	156200	2439476	6.4
2	Ahmedabad	39588	2103214	1.88
3	Aizwal	157910	2126333	7.43
4	Aligarh	0	0	0
5	Angul	2300	1329072	0.17
6	Bangalore	113371	5030329	2.25
7	Bhagalpur	88201	1751382	5.04
8	Bhopal	229755	4767526	4.82
9	Bhubaneswar	293675	3388052	8.67
10	Bijapur	118773	988195	12.02
11	Chandigarh	74895	3834716	1.95
12	Chennai	12142	1826116	0.66
13	Cochin	0	3294086	0
14	Darbhanga	0	1855206	0
15	Dehradun	99575	3335558	2.99
16	Delhi-1	1192958	11200082	10.65
17	Delhi-2	1108988	35259103	3.15
18	Delhi-3	1241741	4301402	28.87
19	Deoghar	19935	1121445	1.78
20	Gangtok	94462	2740512	3.45
21	Guwahati	201878	2813913	7.17
22	Hyderabad	111658	3081917	3.62
23	Imphal	54020	2236757	2.42
24	Itanagar	536338	2415022	22.21
25	Jabalpur	161662	4578365	3.53
26	Jaipur	164199	3170644	5.18
27	Jammu	562333	4376322	12.85
28	Jodhpur	0	0	0
29	Jorhat	274677	2581080	10.64
30	Karnal	92016	10462892	0.88
31	Khanna	223747	4077300	5.49
32	Kohima	44202	2162858	2.04
33	Kolkata	383146	8880002	4.31
34	Koraput	145808	2146892	6.79
35	Lucknow	157970	6371890	2.48
36	Madurai	62682	1759317	3.56
37	Mumbai	0	2201514	0
38	Nagpur	0	4211434	0
39	NOIDA	508396	10224433	4.97
40	Panaji	154092	1284589	12

	Total	11230018	226643496	4.95
57	Vishakhapatnam	44266	1181862	3.75
56	Vijayawada	118101	1431525	8.25
55	Vatakara	195080	2221126	8.78
54	Varanasi	0	1144758	0
53	Trivandrum	7136	1750208	0.41
52	Srinagar	432233	9747027	4.43
51	Siliguri	0	663429	0
50	Shimla	305978	4671445	6.55
49	Shillong	132686	3969764	3.34
48	Saharsa	162698	3547129	4.59
47	Ranchi	243243	7176917	3.39
46	Rajkot	137435	1272138	10.8
45	Raipur	207872	5214994	3.99
44	Raghunathganj	0	0	0
43	Pune	122678	2641357	4.64
42	Port Blair	145483	1336993	10.88
41	Patna	91836	6943878	1.32

<sup>\*</sup>MMR not received from RC Jodhpur



Table 38 Regional Centre wise expenditure on Regional Centre' Security in SEPTEMBER 2023.

S. No.	Name of Regional	Security	Total	% of total
	Center	•	Expenditure	expnditure
1	Agartala	23664	2439476	0.97
2	Ahmedabad	84888	2103214	4.04
3	Aizwal	0	2126333	0
4	Aligarh	0	0	0
5	Angul	0	1329072	0
6	Bangalore	41252	5030329	0.82
7	Bhagalpur	0	1751382	0
8	Bhopal	234054	4767526	4.91
9	Bhubaneswar	174792	3388052	5.16
10	Bijapur	0	988195	0
11	Chandigarh	0	3834716	0
12	Chennai	69494	1826116	3.81
13	Cochin	229137	3294086	6.96
14	Darbhanga	0	1855206	0
15	Dehradun	0	3335558	0
16	Delhi-1	0	11200082	0
17	Delhi-2	0	35259103	0
18	Delhi-3	0	4301402	0
19	Deoghar	51150	1121445	4.56
20	Gangtok	33516	2740512	1.22
21	Guwahati	87466	2813913	3.11
22	Hyderabad	55016	3081917	1.79
23	Imphal	0	2236757	0
24	Itanagar	46254	2415022	1.92
25	Jabalpur	129372	4578365	2.83
26	Jaipur	171624	3170644	5.41
27	Jammu	115194	4376322	2.63
28	Jodhpur	0	0	0
29	Jorhat	0	2581080	0
30	Karnal	142930	10462892	1.37
31	Khanna	0	4077300	0
32	Kohima	0	2162858	0
33	Kolkata	0	8880002	0
34	Koraput	45483	2146892	2.12
35	Lucknow	85584	6371890	1.34
36	Madurai	55991	1759317	3.18
37	Mumbai	0	2201514	0
38	Nagpur	51143	4211434	1.21
39	NOIDA	0	10224433	0
40	Panaji	135919	1284589	10.58
41	Patna	24102	6943878	0.35
42	Port Blair	0	1336993	0
43	Pune	0	2641357	0
44	Raghunathganj	0	0	0

	Total	2445037	226643496	1.08
57	Vishakhapatnam	0	1181862	0
56	Vijayawada	56888	1431525	3.97
55	Vatakara	0	2221126	0
54	Varanasi	0	1144758	0
53	Trivandrum	0	1750208	0
52	Srinagar	27781	9747027	0.29
51	Siliguri	0	663429	0
50	Shimla	50331	4671445	1.08
49	Shillong	62190	3969764	1.57
48	Saharsa	0	3547129	0
47	Ranchi	101136	7176917	1.41
46	Rajkot	0	1272138	0
45	Raipur	58686	5214994	1.13

<sup>\*</sup>MMR not received from RC Jodhpur



**Table 39** Regional Centre wise expenditure on rent of Regional Centre' Building in SEPTEMBER 2023.

S. No.	Name of Regional Center	<b>Building Rent</b>	Total Expenditure	% of total expenditure
1	Agartala	0	2439476	0
2	Ahmedabad	0	2103214	0
3	Aizwal	49500	2126333	2.33
4	Aligarh	0	0	0
5	Angul	0	1329072	0
6	Bangalore	264173	5030329	5.25
7	Bhagalpur	0	1751382	0
8	Bhopal	0	4767526	0
9	Bhubaneswar	0	3388052	0
10	Bijapur	0	988195	0
11	Chandigarh	0	3834716	0
12	Chennai	119794	1826116	6.56
13	Cochin	0	3294086	0
14	Darbhanga	0	1855206	0
15	Dehradun	0	3335558	0
16	Delhi-1	0	11200082	0
17	Delhi-2	1062000	35259103	3.01
18	Delhi-3	0	4301402	0
19	Deoghar	181418	1121445	16.18
20	Gangtok	117000	2740512	4.27
21	Guwahati	270000	2813913	9.6
22	Hyderabad	0	3081917	0
23	Imphal	0	2236757	-0
24	Itanagar	0	2415022	0
25	Jabalpur	0	4578365	0
26	Jaipur	0	3170644	0
27	Jammu	47310	4376322	1.08
28	Jodhpur	0	0	0
29	Jorhat	0	2581080	0
30	Karnal	0	10462892	0
31	Khanna	0	4077300	0
32	Kohima	0	2162858	0
33	Kolkata	0	8880002	0
34	Koraput	5010	2146892	0.23
35	Lucknow	0	6371890	0
36	Madurai	0	1759317	0
37	Mumbai	292941	2201514	13.31
38	Nagpur	0	4211434	0
39	NOIDA	206450	10224433	2.02
40	Panaji	147828	1284589	11.51
41	Patna	0	6943878	0
42	Port Blair	9028	1336993	0.68
43	Pune	375226	2641357	14.21
44	Raghunathganj	0	0	0
45	Raipur	0	5214994	0
46	Rajkot	0	1272138	0
47	Ranchi	205900	7176917	2.87

	Total	4490283	226643496	1.98
57	Vishakhapatnam	95112	1181862	8.05
56	Vijayawada	0	1431525	0
55	Vatakara	29850	2221126	1.34
54	Varanasi	0	1144758	0
53	Trivandrum	154427	1750208	8.82
52	Srinagar	600000	9747027	6.16
51	Siliguri	0	663429	0
50	Shimla	257316	4671445	5.51
49	Shillong	0	3969764	0
48	Saharsa	0	3547129	0

<sup>\*</sup>MMR not received from RC Jodhpur



Table 40 Regional Centre wise expenditure on tours and travels in SEPTEMBER 2023.

	Name of			
	Regional	Travel and hiring of	Total	% of total
S.NO.	Center	taxi	Expenditure	expenditure
1	Agartala	0	2439476	0
2	Ahmedabad	9408	2103214	0.45
3	Aizwal	0	2126333	0
4	Aligarh	0	0	#NUM!
5	Angul	0	1329072	0
6	Bangalore	30217	5030329	0.6
7	Bhagalpur	0	1751382	0
8	Bhopal	0	4767526	0
9	Bhubaneswar	19791	3388052	0.58
10	Bijapur	1450	988195	0.15
11	Chandigarh	300	3834716	0.01
12	Chennai	5934	1826116	0.32
13	Cochin	0	3294086	0
14	Darbhanga	4400	1855206	0.24
15	Dehradun	0	3335558	0
16	Delhi-1	39290	11200082	0.35
17	Delhi-2	11082	35259103	0.03
18	Delhi-3	13437	4301402	0.31
19	Deoghar	576	1121445	0.05
20	Gangtok	8600	2740512	0.31
21	Guwahati	2170	2813913	0.08
22	Hyderabad	0	3081917	0
23	Imphal	0	2236757	0
24	Itanagar	11400	2415022	0.47
25	Jabalpur	0	4578365	0
26	Jaipur	9985	3170644	0.31
27	Jammu	28846	4376322	0.66
28	Jodhpur	0	0	#NUM!
29	Jorhat	0	2581080	0
30	Karnal	0	10462892	0
31	Khanna	0	4077300	0
32	Kohima	3150	2162858	0.15
33	Kolkata	3100	8880002	0.03
34	Koraput	0	2146892	0
35	Lucknow	29029	6371890	0.46
36	Madurai	10787	1759317	0.61
37	Mumbai	2800	2201514	0.13
38	Nagpur	0	4211434	0
39	NOIDA	9391	10224433	0.09

40	Panaji	1900	1284589	0.15
41	Patna	7180	6943878	0.1
42	Port Blair	0	1336993	0
43	Pune	0	2641357	0
44	Raghunathganj	0	0	#NUM!
45	Raipur	0	5214994	0
46	Rajkot	18550	1272138	1.46
47	Ranchi	3116	7176917	0.04
48	Saharsa	11294	3547129	0.32
49	Shillong	0	3969764	0
50	Shimla	13200	4671445	0.28
51	Siliguri	0	663429	0
52	Srinagar	61667	9747027	0.63
53	Trivandrum	0	1750208	0
54	Varanasi	0	1144758	0
55	Vatakara	0	2221126	0
56	Vijayawada	0	1431525	0
57	Vishakhapatnam	1793	1181862	0.15
	Total	373843	226643496	0.16

<sup>\*</sup>MMR not received from RC Jodhpur



Table 41 Regional Centre wise expenditure on meetings/orientations/workshops' in SEPTEMBER 2023.

S. No.	Name of Regional Center	Meeting/ workshop/Orientation Programme etc	Total Expenditure	% of total expenditure
1	Agartala	0	2439476	0
2	Ahmedabad	0	2103214	0
3	Aizwal	0	2126333	0
4	Aligarh	0	0	0
5	Angul	0	1329072	0
6	Bangalore	0	5030329	0
7	Bhagalpur	0	1751382	0
8	Bhopal	0	4767526	0
9	Bhubaneswar	54945	3388052	1.62
10	Bijapur	0	988195	0
11	Chandigarh	0	3834716	0
12	Chennai	0	1826116	0
13	Cochin	0	3294086	0
14	Darbhanga	0	1855206	0
15	Dehradun	0	3335558	0
16	Delhi-1	0	11200082	0
17	Delhi-2	0	35259103	0
18	Delhi-3	0	4301402	0
19	Deoghar	- 0	1121445	0
20	Gangtok	25340	2740512	0.92
21	Guwahati	0	2813913	0
22	Hyderabad	0	3081917	0
23	Imphal	0	2236757	0
24	Itanagar	0	2415022	0
25	Jabalpur	0	4578365	0
26	Jaipur	0	3170644	0
27	Jammu	0	4376322	0
28	Jodhpur	0	0	#NUM!
29	Jorhat	2460	2581080	0.1
30	Karnal	0	10462892	0
31	Khanna	0	4077300	0
32	Kohima	0	2162858	0
33	Kolkata	0	8880002	0
34	Koraput	0	2146892	0
35	Lucknow	0	6371890	0
36	Madurai	0	1759317	0
37	Mumbai	0	2201514	0
38	Nagpur	340	4211434	0.01
39	NOIDA	0	10224433	0
40	Panaji	12000	1284589	0.93
41	Patna	0	6943878	0
42	Port Blair	0	1336993	0

45 46	Raipur Rajkot	0	5214994 1272138	0
47	Ranchi	0	7176917	0
48	Saharsa	0	3547129	0
49	Shillong	2290	3969764	0.06
50	Shimla	0	4671445	0
51	Siliguri	0	663429	0
52	Srinagar	0	9747027	0
53	Trivandrum	0	1750208	0
54	Varanasi	0	1144758	0
55	Vatakara	0	2221126	0
56	Vijayawada	0	1431525	0
57	Vishakhapatnam	0	1181862	0
	Total	97375	226643496	0.04

<sup>\*</sup>MMR not received from RC Jodhpur



Table 42 Regional Centre wise expenditure on Printing/Publicity etc in SEPTEMBER 2023.

S. No.	Name of Regional Center	Printing/Publicity	Total	% of total
			Expenditure	expenditure
1	Agartala	0	2439476	0
2	Ahmedabad	0	2103214	0
3	Aizwal	0	2126333	0
4	Aligarh	0	0	0
5	Angul	0	1329072	0
6	Bangalore	3200	5030329	0.06
7	Bhagalpur	0	1751382	0
8	Bhopal	0	4767526	0
9	Bhubaneswar	200	3388052	0.01
10	Bijapur	0	988195	0
11	Chandigarh	0	3834716	0
12	Chennai	0	1826116	0
13	Cochin	0	3294086	0
14	Darbhanga	15900	1855206	0.86
15	Dehradun	708	3335558	0.02
16	Delhi-1	229605	11200082	2.05
17	Delhi-2	0	35259103	0
18	Delhi-3	0	4301402	0
19	Deoghar	584	1121445	0.05
20	Gangtok	600	2740512	0.02
21	Guwahati	0	2813913	0
22	Hyderabad	0	3081917	0
23	Imphal	0	2236757	0
24	Itanagar	9150	2415022	0.38
25	Jabalpur	0	4578365	0
26	Jaipur	40639	3170644	1.28
27	Jammu	0	4376322	0
28	Jodhpur	0	0	0
29	Jorhat	9463	2581080	0.37
30	Karnal	0	10462892	0
31	Khanna	0	4077300	0
32	Kohima	6341	2162858	0.29
33	Kolkata	0	8880002	0
34	Koraput	9555	2146892	0.45
35	Lucknow	11400	6371890	0.18
36	Madurai	0	1759317	0
37	Mumbai	0	2201514	0
38	Nagpur	0	4211434	0
39	NOIDA	0	10224433	0
40	Panaji	0	1284589	0

	Total	464889	226643496	0.21
57	Vishakhapatnam	0	1181862	0
56	Vijayawada	0	1431525	0
55	Vatakara	0	2221126	0
54	Varanasi	0	1144758	0
53	Trivandrum	0	1750208	0
52	Srinagar	17100	9747027	0.18
51	Siliguri	0	663429	0
50	Shimla	26422	4671445	0.57
49	Shillong	0	3969764	0
48	Saharsa	0	3547129	0
47	Ranchi	19798	7176917	0.28
46	Rajkot	0	1272138	0
45	Raipur	0	5214994	0
44	Raghunathganj	0	0	0
43	Pune	0	2641357	0
42	Port Blair	0	1336993	0
41	Patna	64224	6943878	0.92

\*MMR not received from RC Jodhpur



Table 43 Regional Centre wise other expenditure in SEPTEMBER 2023.

S. No.	Name of Regional	Other	Total Expenditure	% of total
	Center	Expenditure		expenditure
1	Agartala	125048	2439476	5.13
2	Ahmedabad	83455	2103214	3.97
3	Aizwal	52306	2126333	2.46
4	Aligarh	0	0	#NUM!
5	Angul	567194	1329072	42.68
6	Bangalore	182043	5030329	3.62
7	Bhagalpur	558888	1751382	31.91
8	Bhopal	1786395	4767526	37.47
9	Bhubaneswar	217227	3388052	6.41
10	Bijapur	32635	988195	3.3
11	Chandigarh	35323	3834716	0.92
12	Chennai	90828	1826116	4.97
13	Cochin	619833	3294086	18.82
14	Darbhanga	961129	1855206	51.81
15	Dehradun	102092	3335558	3.06
16	Delhi-1	3633269	11200082	32.44
17	Delhi-2	17158556	35259103	48.66
18	Delhi-3	480926	4301402	11.18
19	Deoghar	34256	1121445	3.05
20	Gangtok	698946	2740512	25.5
21	Guwahati	65590	2813913	2.33
22	Hyderabad	651358	3081917	21.13
23	Imphal	804511	2236757	35.97
24	Itanagar	215887	2415022	8.94
25	Jabalpur	2425032	4578365	52.97
26	Jaipur	246900	3170644	7.79
27	Jammu	64121	4376322	1.47
28	Jodhpur	0	0	0
29	Jorhat	168509	2581080	6.53
30	Karnal	236107	10462892	2.26
31	Khanna	747775	4077300	18.34
32	Kohima	890006	2162858	41.15
33	Kolkata	4672251	8880002	52.62
34	Koraput	737596	2146892	34.36
35	Lucknow	954735	6371890	14.98
36	Madurai	143675	1759317	8.17
37	Mumbai	60034	2201514	2.73
38	Nagpur	1755954	4211434	41.69
39	NOIDA	1845951	10224433	18.05
40	Panaji	26426	1284589	2.06

41	Patna	504483	6943878	7.27
42	Port Blair	217322	1336993	16.25
43	Pune	366131	2641357	13.86
44	Raghunathganj	0	0	#NUM!
45	Raipur	819125	5214994	15.71
46	Rajkot	411909	1272138	32.38
47	Ranchi	3115089	7176917	43.4
48	Saharsa	699331	3547129	19.72
49	Shillong	1961131	3969764	49.4
50	Shimla	239194	4671445	5.12
51	Siliguri	30205	663429	4.55
52	Srinagar	148426	9747027	1.52
53	Trivandrum	518540	1750208	29.63
54	Varanasi	92814	1144758	8.11
55	Vatakara	87596	2221126	3.94
56	Vijayawada	39306	1431525	2.75
57	Vishakhapatnam	66881	1181862	5.66
	Total	53450250	226643496	23.58

\*MMR not received from RC Jodhpur



PART IX – Expenditures On Functioning of Learner Support Centers

THE PEOPLE'S UNIVERSITY

**Table 44** Regional Centre wise expenditure on payment of salaries of Part-time functionaries of LSCs in SEPTEMBER 2023.

S.No.	Name of Regional	LSC/PSC/SSC Payments (Salary	Total Expenditure	% of total
	Center	of Part Time functionaries)		
1	Agartala	593160	2439476	24.32
2	Ahmedabad	517644	2103214	24.61
3	Aizwal	620620	2126333	29.19
4	Aligarh	0	0	0
5	Angul	233310	1329072	17.55
6	Bangalore	1726560	5030329	34.32
7	Bhagalpur	187575	1751382	10.71
8	Bhopal	328570	4767526	6.89
9	Bhubaneswar	514910	3388052	15.2
10	Bijapur	319000	988195	32.28
11	Chandigarh	0	3834716	0
12	Chennai	168710	1826116	9.24
13	Cochin	0	3294086	0
14	Darbhanga	184890	1855206	9.97
15	Dehradun	1010753	3335558	30.3
16	Delhi-1	1154989	11200082	10.31
17	Delhi-2	1672709	35259103	4.74
18	Delhi-3	1113121	4301402	25.88
19	Deoghar	0	1121445	0
20	Gangtok	369781	2740512	13.49
21	Guwahati	540710	2813913	19.22
22	Hyderabad	429937	3081917	13.95
23	Imphal	255420	2236757	11.42
24	Itanagar	126500	2415022	5.24
25	Jabalpur	71960	4578365	1.57
26	Jaipur	0	3170644	0
27	Jammu	2351088	4376322	53.72
28	Jodhpur	0	0	0
29	Jorhat	1206527	2581080	46.75
30	Karnal	2601370	10462892	24.86
31	Khanna	1814830	4077300	44.51
32	Kohima	417890	2162858	19.32
33	Kolkata	961876	8880002	10.83
34	Koraput	0	2146892	0
35	Lucknow	1650060	6371890	25.9
36	Madurai	231080	1759317	13.13
37	Mumbai	1016560	2201514	46.18
38	Nagpur	310676	4211434	7.38
39	NOIDA	1234222	10224433	12.07
40	Panaji	0	1284589	0
41	Patna	963862	6943878	13.88
42	Port Blair	88210	1336993	6.6
43	Pune	0	2641357	0
44	Raghunathganj	0	0	0
45	Raipur	198672	5214994	3.81
46	Rajkot	157830	1272138	12.41
47	Ranchi	1548309	7176917	21.57

	Total	34225216	226643496	15.1
57	Vishakhapatnam	122101	1181862	10.33
56	Vijayawada	225540	1431525	15.76
55	Vatakara	671858	2221126	30.25
54	Varanasi	0	1144758	0
53	Trivandrum	0	1750208	0
52	Srinagar	1406650	9747027	14.43
51	Siliguri	0	663429	0
50	Shimla	1951856	4671445	41.78
49	Shillong	0	3969764	0
48	Saharsa	953320	3547129	26.88

<sup>\*</sup>MMR not received from RC Jodhpur



**Table 45** Regional Centre wise expenditure on payment for Counseling, Assignment Evaluation, Practical's etc in SEPTEMBER 2023.

S.No.	Name of Regional Center	LSC/PSC/SSC Payments (Counselling, Assignment Evaluation, Practical's etc)	Total Expenditure	% of total expenditure
1	Agartala	632834	2439476	25.94
2	Ahmedabad	23100	2103214	1.1
3	Aizwal	290017	2126333	13.64
4	Aligarh	0	0	0
5	Angul	260125	1329072	19.57
6	Bangalore	286050	5030329	5.69
7	Bhagalpur	89257	1751382	5.1
8	Bhopal	98391	4767526	2.06
9	Bhubaneswar	254328	3388052	7.51
10	Bijapur	73600	988195	7.45
11	Chandigarh	1700770	3834716	44.35
12	Chennai	0	1826116	0
13	Cochin	577596	3294086	17.53
14	Darbhanga	172846	1855206	9.32
15	Dehradun	402562	3335558	12.07
16	Delhi-1	2739938	11200082	24.46
17	Delhi-2	11284436	35259103	32
18	Delhi-3	52845	4301402	1.23
19	Deoghar	74363	1121445	6.63
20	Gangtok	698781	2740512	25.5
21	Guwahati	295727	2813913	10.51
22	Hyderabad	15730	3081917	0.51
23	Imphal	95610	2236757	4.27
24	Itanagar	1003249	2415022	41.54
25	Jabalpur	482988	4578365	10.55
26	Jaipur	450688	3170644	14.21
27	Jammu	350597	4376322	8.01
28	Jodhpur	0	0	0
29	Jorhat	296697	2581080	11.5
30	Karnal	6188803	10462892	59.15
31	Khanna	427920	4077300	10.5
32	Kohima	74806	2162858	3.46
33	Kolkata	587251	8880002	6.61
34	Koraput	167237	2146892	7.79
35	Lucknow	1013271	6371890	15.9
36	Madurai	0	1759317	0
37	Mumbai	181969	2201514	8.27
38	Nagpur	1016609	4211434	24.14
39	NOIDA	3861138	10224433	37.76
40	Panaji	22165	1284589	1.73
41	Patna	2968197	6943878	42.75
42	Port Blair	15371	1336993	1.15
43	Pune	256535	2641357	9.71
44	Raghunathganj	0	0	0
45	Raipur	1638183	5214994	31.41
46	Rajkot	14598	1272138	1.15

	Total	51021474	226643496	22.51
57	Vishakhapatnam	108638	1181862	9.19
56	Vijayawada	0	1431525	0
55	Vatakara	647592	2221126	29.16
54	Varanasi	0	1144758	0
53	Trivandrum	31229	1750208	1.78
52	Srinagar	6621283	9747027	67.93
51	Siliguri	0	663429	0
50	Shimla	837374	4671445	17.93
49	Shillong	194985	3969764	4.91
48	Saharsa	1032106	3547129	29.1
47	Ranchi	411089	7176917	5.73

<sup>\*</sup>MMR not received from RC Jodhpur



**Table 46** Regional Centre wise expenditure on the functioning (salaries + counseling, assignments, evaluation) of LSCs in SEPTEMBER 2023.

S. No.	Name of Regional Center	Total expenses on LSCs functioning	Total Expenditure	% of total on LSC functioning
1	Agartala	1225994	2439476	50.26
2	Ahmedabad	540744	2103214	25.71
3	Aizwal	910637	2126333	42.83
4	Aligarh	0	0	0
5	Angul	493435	1329072	37.13
6	Bangalore	2012610	5030329	40.01
7	Bhagalpur	276832	1751382	15.81
8	Bhopal	426961	4767526	8.96
9	Bhubaneswar	769238	3388052	22.7
10	Bijapur	392600	988195	39.73
11	Chandigarh	1700770	3834716	44.35
12	Chennai	168710	1826116	9.24
13	Cochin	577596	3294086	17.53
14	Darbhanga	357736	1855206	19.28
15	Dehradun	1413315	3335558	42.37
16	Delhi-1	3894927	11200082	34.78
17	Delhi-2	12957145	35259103	36.75
18	Delhi-3	1165966	4301402	27.11
19	Deoghar	74363	1121445	6.63
20	Gangtok	1068562	2740512	38.99
21	Guwahati	836437	2813913	29.73
22	Hyderabad	445667	3081917	14.46
23	Imphal	351030	2236757	15.69
24	Itanagar	1129749	2415022	46.78
25	Jabalpur	554948	4578365	12.12
26	Jaipur	450688	3170644	14.21
27	Jammu	2701685	4376322	61.73
28	Jodhpur	0	0	0
29	Jorhat	1503224	2581080	58.24
30	Karnal	8790173	10462892	84.01
31	Khanna	2242750	4077300	55.01
32	Kohima	492696	2162858	22.78
33	Kolkata	1549127	8880002	17.45
34	Koraput	167237	2146892	7.79
35	Lucknow	2663331	6371890	41.8
36	Madurai	231080	1759317	13.13
37	Mumbai	1198529	2201514	54.44
38	Nagpur	1327285	4211434	31.52
39	NOIDA	5095360	10224433	49.84
40	Panaji	22165	1284589	1.73
41	Patna	3932059	6943878	56.63
42	Port Blair	103581	1336993	7.75
43	Pune	256535	2641357	9.71
44	Raghunathganj	0	0	0
45	Raipur	1836855	5214994	35.22
46	Rajkot	172428	1272138	13.55
47	Ranchi	1959398	7176917	27.3

	Total	85246690	226643496	37.61
57	Vishakhapatnam	230739	1181862	19.52
56	Vijayawada	225540	1431525	15.76
55	Vatakara	1319450	2221126	59.4
54	Varanasi	0	1144758	0
53	Trivandrum	31229	1750208	1.78
52	Srinagar	8027933	9747027	82.36
51	Siliguri	0	663429	0
50	Shimla	2789230	4671445	59.71
49	Shillong	194985	3969764	4.91
48	Saharsa	1985426	3547129	55.97

<sup>\*</sup>MMR not received from RC Jodhpur





 Table 47 Regional Centre wise staff strength in SEPTEMBER 2023.

S. No.	Name of Regional Center	Academic Staff	Non Academic Staff	Daily Wage staff Engaged at Regional Centre	Daily Wage staff Engaged at Ware House	Security Guards	Total staff strength
1	Agartala	1	6	8	0	3	18
2	Ahmedabad	2	8	4	2	4	20
3	Aizwal	1	6	6	0	0	13
4	Aligarh	1	1	2	0	0	4
5	Angul	1	3	2	0	0	6
6	Bangalore	4	11	6	0	3	24
7	Bhagalpur	3	3	5	0	0	11
8	Bhopal	5	10	10	0	3	28
9	Bhubaneswar	4	9	10	0	6	29
10	Bijapur	2	0	6	0	0	8
11	Chandigarh	3	7	3	0	0	13
12	Chennai	2	9	0	0	3	14
13	Cochin	4	10	5	0	8	27
14	Darbhanga	2	5	7	0	4	18
15	Dehradun	3	10	4	0	3	20
16	Delhi-1	4	13	24	0	9	50
17	Delhi-2	6	16	34	0	5	61
18	Delhi-3	3	10	20	4	0	37
19	Deoghar	2	4	5	0	3	14
20	Gangtok	1	4	5	0	3	13
21	Guwahati	2	9	7	0	3	21
22	Hyderabad	3	12	3	0	3	21
23	Imphal	2	7	4	0	0	13
24	Itanagar	1	2	12	5	3	23
25	Jabalpur	4	4	6	0	6	20
26	Jaipur	4	14	6	0	3	27
27	Jammu	3	3	10	0	6	22
28	Jodhpur	0	0	0	0	0	0
29	Jorhat	1	4	5	0	3	13
30	Karnal	2	10	3	1	3	19
31	Khanna	2	4	11	0	4	21
32	Kohima	1	8	3	0	0	12
33	Kolkata	4	13	10	0	3	30
34	Koraput	4	3	6	0	3	16
35	Lucknow	5	11	5	0	9	30
36	Madurai	2	8	2	0	3	15
37	Mumbai	2	3	7	0	3	15
38	Nagpur	3	5	3	0	3	14
39	NOIDA	5	13	15	0	6	39
40	Panaji	2	2	8	0	3	15
41	Patna	4	15	4	0	4	27
42	Port Blair	1	5	6	0	0	12
43	Pune	3	7	5	0	0	15

44	Raghunathganj	0	1	1	0	0	2
45	Raipur	2	3	9	0	3	17
46	Rajkot	1	4	7	0	0	12
47	Ranchi	3	9	8	0	3	23
48	Saharsa	1	5	6	0	3	15
49	Shillong	3	10	7	0	4	24
50	Shimla	2	5	6	0	2	15
51	Siliguri	1	5	6	0	3	15
52	Srinagar	2	7	6	12	3	30
53	Trivandrum	4	3	11	0	6	24
54	Varanasi	3	7	6	0	3	19
55	Vatakara	2	1	7	0	0	10
56	Vijayawada	2	6	4	0	3	15
57	Vishakhapatnam	1	4	3	0	0	8
	Total	141	377	394	24	161	1097



PART XI – Ratio: Expenditure, Enrolment and Staff



Table 48 Expenditure – staff ratio in the SEPTEMBER 2023

	Name of	Total		Ratio of
S.No.	Regional Center	Excpenditure	Staff strength	Exp-Staff
1	Agartala	2439476	18	135526.44
2	Ahmedabad	2103214	20	105160.7
3	Aizwal	2126333	13	163564.08
4	Aligarh	0	4	0
5	Angul	1329072	6	221512
6	Bangalore	5030329	24	209597.04
7	Bhagalpur	1751382	11	159216.55
8	Bhopal	4767526	28	170268.79
9	Bhubaneswar	3388052	29	116829.38
10	Bijapur	988195	8	123524.38
11	Chandigarh	3834716	13	294978.15
12	Chennai	1826116	14	130436.86
13	Cochin	3294086	27	122003.19
14	Darbhanga	1855206	18	103067
15	Dehradun	3335558	20	166777.9
16	Delhi-1	11200082	50	224001.64
17	Delhi-2	3 <mark>5</mark> 259103	61	578018.08
18	Delhi-3	4301402	37	116254.11
19	Deoghar	1121445	14	80103.21
20	Gangtok	2740512		210808.62
21	Guwahati	2813913	21	133995.86
22	Hyderabad	3081917	21	146757.95
23	Imphal	2236757	13	172058.23
24	Itanagar	2415022	23	105000.96
25	Jabalpur	4578365	20	228918.25
26	Jaipur	3170644	27	117431.26
27	Jammu	4376322	22	198923.73
28	Jodhpur	0	0	0
29	Jorhat	2581080	13	198544.62
30	Karnal	10462892	19	550678.53
31	Khanna	4077300	21	194157.14
32	Kohima	2162858	12	180238.17
33	Kolkata	8880002	30	296000.07
34	Koraput	2146892	16	134180.75
35	Lucknow	6371890	30	212396.33
36	Madurai	1759317	15	117287.8
37	Mumbai	2201514	15	146767.6
38	Nagpur	4211434	14	300816.71
39	NOIDA	10224433	39	262164.95
40	Panaji	1284589	15	85639.27
41	Patna	6943878	27	257180.67
42	Port Blair	1336993	12	111416.08
43	Pune	2641357	15	176090.47

44	Raghunathganj	0	2	0
45	Raipur	5214994	17	306764.35
46	Rajkot	1272138	12	106011.5
47	Ranchi	7176917	23	312039.87
48	Saharsa	3547129	15	236475.27
49	Shillong	3969764	24	165406.83
50	Shimla	4671445	15	311429.67
51	Siliguri	663429	15	44228.6
52	Srinagar	9747027	30	324900.9
53	Trivandrum	1750208	24	72925.33
54	Varanasi	1144758	19	60250.42
55	Vatakara	2221126	10	222112.6
56	Vijayawada	1431525	15	95435
57	Vishakhapatnam	1181862	8	147732.75
	Total	226643496	1097	206603

Table 49 Expenditure – enrollment (Fresh) ratio in the SEPTEMBER 2023

S. No.	Regional centre	Total	Total enrollment	Expenditure-
		Expenditure		enrollment ratio
1	Agartala	2439476	4065	600.12
2	Ahmedabad	2103214	7288	288.59
3	Aizwal	2126333	3597	591.14
4	Aligarh	0	2275	0
5	Angul	1329072	663	2004.63
6	Bangalore	5030329	10900	461.5
7	Bhagalpur	1751382	5712	306.61
8	Bhopal	4767526	6327	753.52
9	Bhubaneswar	3388052	13908	243.6
10	Bijapur	988195	2237	441.75
11	Chandigarh	3834716	11791	325.22
12	Chennai	1826116	4794	380.92
13	Cochin	3294086	18742	175.76
14	Darbhanga	1855206	13003	142.68
15	Dehradun	3335558	9371	355.94
16	Delhi-1	11200082	43767	255.9
17	Delhi-2	35259103	65996	534.26
18	Delhi-3	4301402	40845	105.31
19	Deoghar	1121445	6333	177.08
20	Gangtok	2740512	2635	1040.04
21	Guwahati	2813913	13332	211.06
22	Hyderabad	3081917	6908	446.14
23	Imphal	2236757	3671	609.3
24	Itanagar	2415022	4206	574.18
25	Jabalpur	4578365	2536	1805.35
26	Jaipur	3170644	11040	287.2
27	Jammu	4376322	21184	206.59

28	Jodhpur	0	4787	0
29	Jorhat	2581080	5949	433.87
30	Karnal	10462892	37707	277.48
31	Khanna	4077300	14870	274.2
32	Kohima	2162858	2191	987.16
33	Kolkata	8880002	22376	396.85
34	Koraput	2146892	4369	491.39
35	Lucknow	6371890	11738	542.84
36	Madurai	1759317	3252	541
37	Mumbai	2201514	7762	283.63
38	Nagpur	4211434	3993	1054.7
39	NOIDA	10224433	14783	691.63
40	Panaji	1284589	3529	364.01
41	Patna	6943878	37051	187.41
42	Port Blair	1336993	2142	624.18
43	Pune	2641357	7151	369.37
44	Raghunathganj	0	459	0
45	Raipur	5214994	3394	1536.53
46	Rajkot	1272138	1418	897.14
47	Ranchi	7176917	17247	416.13
48	Saharsa	3547129	11460	309.52
49	Shillong	3969764	5059	784.69
50	Shimla	4671445	27628	169.08
51	Siliguri	663429	5605	118.36
52	Srinagar	9747027	27926	349.03
53	Trivandrum	1750208	14031	124.74
54	Varanasi	1144758	8474	135.09
55	Vatakara	2221126	19602	113.31
56	Vijayawada	1431525	3068	466.6
57	Vishakhapatnam	1181862	2522	468.62
	Total	226643496	668669	338.95

Table 50 Enrollment (Fresh) – staff ratio in the SEPTEMBER 2023

S. No.	Regional centre	Total enrollment	Staff strength	Enroll-Staff ratio
1	Agartala	4065	18	225.83
2	Ahmedabad	7288	20	364.4
3	Aizwal	3597	13	276.69
4	Aligarh	2275	4	568.75
5	Angul	663	6	110.5
6	Bangalore	10900	24	454.17
7	Bhagalpur	5712	11	519.27
8	Bhopal	6327	28	225.96
9	Bhubaneswar	13908	29	479.59
10	Bijapur	2237	8	279.62
11	Chandigarh	11791	13	907
12	Chennai	4794	14	342.43
13	Cochin	18742	27	694.15
14	Darbhanga	13003	18	722.39
15	Dehradun	9371	20	468.55
16	Delhi-1	43767	50	875.34
17	Delhi-2	65996	61	1081.9
18	Delhi-3	40845	37	1103.92
19	Deoghar	6333	14	452.36
20	Gangtok	2635	13	202.69
21	Guwahati	13332	21	634.86
22	Hyderabad	6908	21	328.95
23	Imphal	3671	13	282.38
24	Itanagar	4206	23	182.87
25	Jabalpur	2536	20	126.8
26	Jaipur	11040	27	408.89
27	Jammu	21184	22	962.91
28	Jodhpur	4787	0	0
29	Jorhat	5949	13	457.62
30	Karnal	37707	19	1984.58
31	Khanna	14870	21	708.1
32	Kohima	2191	12	182.58
33	Kolkata	22376	30	745.87
34	Koraput	4369	16	273.06
35	Lucknow	11738	30	391.27
36	Madurai	3252	15	216.8
37	Mumbai	7762	15	517.47
38	Nagpur	3993	14	285.21
39	NOIDA	14783	39	379.05
40	Panaji	3529	15	235.27
41	Patna	37051	27	1372.26
42	Port Blair	2142	12	178.5
43	Pune	7151	15	476.73

44	Raghunathganj	459	2	229.5
45	Raipur	3394	17	199.65
46	Rajkot	1418	12	118.17
47	Ranchi	17247	23	749.87
48	Saharsa	11460	15	764
49	Shillong	5059	24	210.79
50	Shimla	27628	15	1841.87
51	Siliguri	5605	15	373.67
52	Srinagar	27926	30	930.87
53	Trivandrum	14031	24	584.62
54	Varanasi	8474	19	446
55	Vatakara	19602	10	1960.2
56	Vijayawada	3068	15	204.53
57	Vishakhapatnam	2522	8	315.25
	Total	668669	1097	609.54



PART XII – Use of Digital Media Platforms by Regional Centres

THE PEOPLE'S

UNIVERSITY

Table 51 Regional Centre wise Digital Media Platforms used

S. No.	Regional Centre	Digital Media Platforms used by the Regional Centre/LSC for Online Meetings & Academic Counselling		
1.	Agartala	Google Meet, WhatsApp		
2.	Ahmedabad	Google Meet, Zoom, Facebook, Youtube, Twitter, WhatsApp		
	Aizwal	Google Meet, Zoom, Facebook, Youtube, Twitter, WhatsApp, Telegram and		
3.		Instagram		
4.	Angul	Google Meet, Zoom, Facebook, Youtube, Twitter		
5.	Aligarh	Google Meet		
6.	Bangalore	Google Meet		
7.	Bhagalpur	Google Meet, Zoom, Facebook, Youtube, Twitter, WhatsApp, INSTAGRAM		
8.	Bhopal	Google Meet, Zoom, Facebook, Youtube, Twitter, WhatsApp, Instragram		
9.	Bhubaneswar	Google Meet		
10.	Bijapur	Google Meet, Zoom, Facebook, Youtube, TEACHMINT WEBEX		
11.	Chandigarh	Google Meet, Facebook		
12.	Chennai	Google Meet		
13.	Cochin	Google Meet, Facebook, Youtube, Twitter, Webex		
14.	Darbhanga	Google Meet		
		Google Meet, Zoom, Facebook, Youtube, Twitter, WhatsApp, Telegram,		
15.	Dehradun	Instagram		
16.	Delhi-1	Facebook, Youtube, Twitter		
17.	Delhi-2	Google Meet, Zoom, Facebook		
18.	Delhi-3	Google Meet, Zoom		
19.	Deoghar	Google Meet, Zoom, Facebook, Youtube, Twitter		
20.	Gangtok	Google Meet, Facebook, Youtube, Twitter, WhatsApp, EMAILS		
21.	Guwahati	Google Meet, Zoom, Facebook, Youtube, Twitter, WhatsApp, Instagram		
22.	Hyderabad	Google Meet, Youtube, Twitter, WhatsApp		
23.	Imphal	Google Meet, Zoom, Facebook, Youtube, Twitter, WhatsApp, Telegram		
24.	Itanagar	Google Meet, Zoom		
25.	Jabalpur	Google Meet, WhatsApp, JioChat and JioMeet		
26.	Jaipur	Google Meet, Zoom, Facebook, Youtube, Twitter, WhatsApp		
27.	Jammu	Google Meet, Facebook, Youtube, Twitter, WhatsApp		
		Google Meet, Zoom, Facebook, Youtube, Twitter, WhatsApp, TELEGRAM		
28.	Jodhpur	CHANEL		
29.	Jorhat	Google Meet, Zoom, Facebook, Youtube, Twitter, WhatsApp, Telegram		
30.	Karnal	Google Meet, Zoom, Facebook, Youtube, Twitter, WhatsApp		
31.	Khanna	Google Meet, Youtube		
32.	Kohima	Google Meet		
33.	Kolkata	Google Meet, Zoom, Facebook, Youtube, Twitter		
34.	Koraput	Google Meet, Zoom, Facebook, Youtube, Twitter, WhatsApp		
35.	Lucknow	Google Meet, Zoom, Facebook, Youtube, Twitter, WhatsApp		
36.	Madurai	Google Meet		
37.	Mumbai	Google Meet, Zoom, Facebook, Youtube, Twitter, WhatsApp, TELEGRAM		
		Google Meet, Zoom, Facebook, Youtube, Twitter, WhatsApp, Instagram,		
38.	Nagpur	Telegram		
39.	NOIDA	Google Meet, Zoom, MS Teams		

40.	Panaji	Google Meet		
		Google Meet, Zoom, Facebook, Youtube, Twitter, WhatsApp, Instagram and		
41.	Patna	Telegram		
42.	Port Blair	Google Meet, Facebook, Youtube, Twitter		
43.	Pune			
44.	Raghunathganj	Google Meet, Zoom, Facebook, Youtube, Twitter		
45.	Raipur	Google Meet, Zoom		
46.	Rajkot	Google Meet, Zoom, Facebook, Youtube, Twitter, WhatsApp		
47.	Ranchi	Google Meet, Zoom, Facebook, Youtube, Twitter, WhatsApp, Telegram		
48.	Saharsa	Google Meet		
49.	Shillong	Google Meet, Zoom, Facebook, Youtube, Twitter, WhatsApp, Telegram		
50.	Shimla	Google Meet, CISCO Webex		
51.	Siliguri	Google Meet		
52.	Srinagar	Google Meet		
53.	Trivandrum	Google Meet, Zoom, Facebook, Youtube, Twitter, WhatsApp		
54.	Varanasi	Google Meet, Facebook, Youtube, Twitter, WhatsApp, Telegram		
55.	Vatakara	Google Meet, Facebook, Youtube, Twitter, WhatsApp		
56.	Vijayawada	Google Meet, Zoom, Facebook, Youtube, WhatsApp		
57.	Vishakhapatnam	Google Meet, Zoom, Facebook, Youtube, Twitter		



Table 52 Regional Centre wise links of Facebook Page

<u> </u>	Link of the RC Facebook Page	
Agartala	https://www.facebook.com/rcagartala	
Ahmedabad	https://www.facebook.com/RC-Ahmedabad-IGNOU-104110155535759	
Aizwal	https://www.facebook.com/Ignouaizawlofficial	
Aligarh	https://www.facebook.com/IGNOUALIGARHRC	
č	https://www.facebook.com/IgnourcAngul	
	https://www.facebook.com/rcbangalore.ignou.ac.in	
	https://www.facebook.com/RCBhagalpur1	
<u> </u>	https://www.facebook.com/IGNOU-RC-Bhopal-106097091982988	
	https://www.facebook.com/IGNOURCBBSR/	
	https://www.facebook.com/ignou.bijapur.9	
	https://www.facebook.com/RCCHD	
ÿ	https://www.facebook.com/profile.php?id=100043317313767	
	https://www.facebook.com/IGNOURegionalCentreCochin/	
	https://www.facebook.com/ignourcdarbhanga/	
	https://www.facebook.com/IGNOU-RC-Dehradun-105070502276672	
	https://www.facebook.com/ignourcdelhi1	
	https://www.facebook.com/ignourc2	
	https://www.facebook.com/rcdelhi3	
Deognar	https://www.facebook.com/IGNOU-Regional-Centre-Deoghar-103524659069716/	
Gangtok	https://www.facebook.com/rcgangtok737102	
	https://www.facebook.com/ignou.guwahati	
	www.facebook.com/Ignou Rch /ignou.hyderabadregionalcentre	
	https/www.facebook.com/ignou.imphalrc	
Itanagar	facebook.com/rcitanagarignou https://www.facebook.com/IGNOU-RC-	
	Itanagar-100523476057676	
Jabalpur	https://www.facebook.com/ignourc.jabalpur.7	
Jaipur	https://www.facebook.com/OfficialpageRCJaipur	
Jammu	https://www.facebook.com/ignouregionalcenterjammu/	
Jodhpur	https://www.facebook.com/jodhpurrc	
Jorhat	https://www.facebook.com/IGNOU.Regional.Centre.Jorhat	
Karnal	http://facebook.com/rckarnal10/	
Khanna	https://www.facebook.com/ignoukhanna	
Kohima	https://www.facebook.com/profile.php?id=100078183912435	
Kolkata	www.facebook.com/IGNOUKolkataOfficial	
Koraput	https://www.facebook.com/IGNOU-RC-Koraput-112158028062844	
Lucknow	Ignou RC Lucknow	
Madurai	https://www.facebook.com/ignou.rcmadurai.1	
	https://www.facebook.com/ignourcmumbai/	
	http://www.facebook.com/NagpurRC	
	https://www.facebook.com/NagpurkC	
	https://www.facebook.com/08RCPANAJI	
Patna	https://www.facebook.com/08RCPANAJI https://www.facebook.com/ignourcpatna05,	
	imposition in interest of interest in inte	
	https://www.facebook.com/IGNOURCP	
	Ahmedabad Aizwal Aligarh Angul Bangalore Bhagalpur Bhopal Bhubaneswar Bijapur Chandigarh Chennai Cochin Darbhanga Dehradun Delhi-1 Delhi-2 Delhi-3 Deoghar  Gangtok Guwahati Hyderabad Imphal Itanagar  Jabalpur Jaipur Jammu Jodhpur Jorhat Karnal Khanna Kolima Kolima Kolima Kolima Kolima Kolima Kolima Kolima Mumbai Nagpur NOIDA Panaji	

43.	Pune	https://www.facebook.com/rc.pune.12/	
44.	Raghunathganj	https://www.facebook.com/IGNOURaghunathganj	
45.	Raipur	https://www.facebook.com/ignouraipur.raipurcg	
46.	Rajkot	https://www.facebook.com/IGNOURegionalCentreRajkot	
47.	Ranchi	https://www.facebook.com/ignou32ranchi/	
48.	Saharsa	https://www.facebook.com/profile.php?id=100014288821331 https://www.facebook.com/rcsaharsa	
49.	Shillong	https://www.facebook.com/IGNOUshillong/	
50.	Shimla	https://www.facebook.com/ignouregionalcentreshimla/ https://www.facebook.com/ignourcshimlalive/	
51.	Siliguri	https://www.facebook.com/ignourc.siliguri.9	
52.	Srinagar	https://www.facebook.com/IgnouRegionalCentreSrinagar	
53.	Trivandrum	https://www.facebook.com/ignourctvmofficial/?ref=pages_you_manage	
54.	Varanasi	https://www.facebook.com/ignouvns	
55.	Vatakara	https://www.facebook.com/IGNOU-Regional-Centre-Vatakara-100220378198817/	
56.	Vijayawada	https://www.facebook.com/profile.php?id=100083559002878	
57.	Vishakhapatnam	https://www.facebook.com/IGNOUVisakhapatnam/	



 Table 53 Regional Centre wise usage of Facebook in SEPTEMBER 2023

S. No.	Name of Regional Center	Number of Posts on the RC Facebook Page for the month:	Total Number of Likes on the RC Facebook	Total Number of followers of the RC Facebook Page:
1	A contala	8	Page: 1300	1600
1. 2.	Agartala Ahmedabad	38	180	180
3.		7	999	
	Aizwal			1370
4. 5.	Aligarh	185	188 35	223
	Angul	45		2700
6.	Bangalore	69	1067	1200
7.	Bhagalpur	628	958	1244
8.	Bhopal	0	0	0
9.	Bhubaneswar	54	2330	2384
10.	Bijapur	56	180	449
11.	Chandigarh	65	16602	19585
12.	Chennai	5	47	91
13.	Cochin	11	14000	18000
14.	Darbhanga	23	73	288
15.	Dehradun	43	470	944
16.	Delhi-1	23	22800	26871
17.	Delhi-2	119	6000	7600
18.	Delhi-3	92	4400	10014
19.	Deoghar	23	292	314
20.	Gangtok	8	3815	4237
21.	Guwahati	75	2178	7562
22.	Hyderabad	46	942	3900
23.	Imphal	3	817	850
24.	Itanagar	1	445	778
25.	Jabalpur	47	35	371
26.	Jaipur	78	3100	3700
27.	Jammu	34	2000	2700
28.	Jodhpur	0	0	0
29.	Jorhat	35	4100	4600
30.	Karnal	150	3700	4700
31.	Khanna	33	4500	5390
	Kohima	4	347	641
33.	Kolkata	72	6300	7500
34.	Koraput	63	551	760
	Lucknow	245	5025	5500
	Madurai	77	391	4186
	Mumbai	81	8609	10122
	Nagpur	213	31	1607
	NOIDA	563	2080	2757
	Panaji	33	1228	1516
	Patna	45	3100	3600
	Port Blair	14	970	1042
	Pune	3	3	2500

44.	Raghunathganj	0	100	118
45.	Raipur	35	817	841
46.	Rajkot	69	106	395
47.	Ranchi	94	1608	2022
48.	Saharsa	11	1302	6900
49.	Shillong	16	1000	2265
50.	Shimla	67	3883	4693
51.	Siliguri	19	245	1253
52.	Srinagar	57	34000	45604
53.	Trivandrum	20	3400	3800
54.	Varanasi	46	740	6089
55.	Vatakara	47	15	6100
56.	Vijayawada	90	105	1324
57.	Vishakhapatnam	8	36	778
	Total	3996	173545	257758



Table 54 Regional Centre wise Twitter Handles and their links.

S. No.	Regional Centre	RC Twitter Handle:	Link of the RC Twitter Account:
1.	Agartala	@RcagartalaS	https://twitter.com/RcagartalaS
2.	Ahmedabad	@centre_ignou	https://twitter.com/centre_ignou
3.	Aizwal	@IGNOUAizawl	https://twitter.com/IGNOUAizawl
4.	Aligarh	IGNOUALIGARHRC	http://twitter.com/AligarhRc
5.	Angul	https://twitter.com@IgnourcAngul	https://twitter.com@IgnourcAngul
6.	Bangalore	@IgnouBangalore	https://twitter.com/ignoubangalore
7.	Bhagalpur	@BhagalpurRc	https://twitter.com/BhagalpurRc
8.	Bhopal	@ignou_rcbhopal	@ignou_rcbhopal
9.	Bhubaneswar	IGNOU-	https://twitter.com/rcbhubaneswar
		Bhubaneswar@rcbhubaneswar	•
10.	Bijapur	IgnouB	https://twitter.com/IgnouB
11.	Chandigarh	@chandigarh_rc	https://twitter.com/chandigarh_rc
12.	Chennai	@RCCHENNAI1	https://twitter.com/RCCHENNAI1
13.	Cochin	@IGNOU_RC_Cochin	https://twitter.com/ignou_rc_cochin?lang=en
14.	Darbhanga	@rc_ignou	https://twitter.com/rc_ignou
15.	Dehradun	@DehradunIgnou	https://twitter.com/DehradunIgnou
16.	Delhi-1	@IGNOURCDELHI1	https://twitter.com/IGNOURCDELHI1
17.	Delhi-2	IGNOU Regional Centre Delhi-2.	@ignou_2.
18.	Delhi-3	@ignourcdelhi3	https://twitter.com/ignourcdelhi3
19.	Deoghar	ARVIND MANOJ KUMAR	https://twitter.com/search?q=%40rcdeoghar&
		SINGH	src=typed_query&f=top
20.	Gangtok	@EntryRc	://twitter.com/EntryRc
21.	Guwahati	@GuwahatiIgnou	https://twitter.com/GuwahatiIgnou?t=kMcFc AtI76N1EdJJbrU0Dw&s=09
22.	Hyderabad	@IGNOU_Hyderabad	https://twitter.com/IGNOU_Hyderabad
23.	Imphal	Ignou_Imphal	http/twitter.com/Ignou_Imphal
24.	Itanagar	@ItanagarRc	https://twitter.com/ItanagarRC
25.	Jabalpur	@IGNOURCJABALPUR	https://twitter.com/ignourcjabalpur
26.	Jaipur	IGNOU RC Jaipur @ IgnouRc	https://twitter.com/IgnouRc
27.	Jammu	@ignourcjammu	https://twitter.com/ignourcjammu
28.	Jodhpur	@IgnouJodhpur	https://twitter.com/IgnouJodhpur
29.	Jorhat	: @ignou_jorhat_37	https://mobile.twitter.com/ignou_jorhat_37
30.	Karnal	@karnal_rc	https://twitter.com/karnal_rc
31.	Khanna	@ignourckhanna	https://twitter.com/ignourckhanna
32.	Kohima	0	https://twitter.com/kohima_rc
33.	Kolkata	@IGNOUKolkata	www.twitter.com/IGNOUKolkata
34.	Koraput	https://twitter.com/KoraputRc	https://twitter.com/KoraputRc
35.	Lucknow	@ignoulucknow	https://twitter.com/IGNOULucknow
36.	Madurai	@ignourcmadurai	https://twitter.com/IGNOU-Madurai
37.	Mumbai	@ignoumumbai	https://twitter.com/ignoumumbai?s=08
38.	Nagpur	IGNOU RC NAGPUR @ NagpurRC	https://twitter.com/indira_rc/
39.	NOIDA	@rcnoida	https://twitter.com/rcnoida
40.	Panaji	@RcPanaji	https://twitter.com/RcPanaji
41.	Patna	@ignourcpatna	https://twitter.com/ignourcpatna

42.	Port Blair	@IGNOUPortBlair	https://www.twitter.com/IGNOUPortblair
43.	Pune	@IgnouPune	https://twitter.com/IgnouPune
44.	Raghunathganj	@rcraghunathganj	https://twitter.com/rcraghunathganj
45.	Raipur	@IGNOURaipurRc	https://twitter.com/@IGNOURaipurRc
46.	Rajkot	@IGNOU_RC_Rajkot	https://twitter.com/IGNOU_RC_Rajkot
47.	Ranchi	@32ranchi	https://twitter.com/32rcranchi
48.	Saharsa	@IgnouSaharsa	https://twitter.com/IgnouSaharsa/with_replies
			?lang=en
49.	Shillong	IGNOU RC SHILLONG	https://twitter.com/ignourcshillong
50.	Shimla	@IgnouShimla	https://www.twitter.com/IgnouShimla
51.	Siliguri	0	https://twitter.com/IGNOURCSILIGUR1
52.	Srinagar	IGNOU Rc Srinagar Kashmir	@IGNOURCSRINAGAR
53.	Trivandrum	@rctrivandru1	https://twitter.com/Ignoutrivandru1
54.	Varanasi	@IGNOUVaranasi	https://twitter.com/IGNOUVaranasi
55.	Vatakara	@IVatakara	https://twitter.com/IVatakara
56.	Vijayawada	IGNOU RC VIJAYAWADA	https://twitter.com/RcIgnou
57.	Vishakhapatnam	IGNOU RC, Visakhapatnam	IGNOU RC, Visakhapatnam



**Table 55** Regional Centre wise usage of Twitter in SEPTEMBER 2023

S. No.	Name of		<b>Total Number of followers of the</b>
	Regional Center	Twitter for the month	RC Twitter handle
1.	Agartala	6	116
2.	Ahmedabad	15	340
3.	Aizwal	7	96
4.	Aligarh	154	134
5.	Angul	20	299
6.	Bangalore	69	649
7.	Bhagalpur	6064	438
8.	Bhopal	0	0
9.	Bhubaneswar	32	1311
10.	Bijapur	56	422
11.	Chandigarh	18	587
12.	Chennai	5	1159
13.	Cochin	5	748
14.	Darbhanga	4	178
15.	Dehradun	34	942
16.	Delhi-1	15	1817
17.	Delhi-2	4	4790
18.	Delhi-3	102	1352
19.	Deoghar	26	179
20.	Gangtok	8	252
21.	Guwahati	65	1000
22.	Hyderabad	46	930
23.	Imphal	5	285
24.	Itanagar	0	240
25.	Jabalpur	26	399
26.	Jaipur	67	1072
27.	Jammu	30	650
28.	Jodhpur	0	0
29.	Jorhat	13	711
30.	Karnal	75	1337
31.	Khanna	46	988
32.	Kohima	4	16
33.	Kolkata	69	946
34.	Koraput	0	265
35.	Lucknow	102	2815
36.	Madurai	143	277
37.	Mumbai	280	3235
38.	Nagpur	227	1197
39.	NOIDA	523	2135
40.	Panaji	47	82
41.	Patna	45	3071
42.	Port Blair	16	66

43.	Pune	2	645
44.	Raghunathganj	0	0
45.	Raipur	21	270
46.	Rajkot	101	760
47.	Ranchi	102	1488
48.	Saharsa	13	278
49.	Shillong	2	312
50.	Shimla	42	336
51.	Siliguri	8	100
52.	Srinagar	25	1086
53.	Trivandrum	35	1026
54.	Varanasi	19	904
55.	Vatakara	0	160
56.	Vijayawada	38	390
57.	Vishakhapatnam	14	589
	Total	8895	45870



 Table 56 Regional Centre wise links of Youtube Channel

S. No.	Regional Centre	Link of the RC Youtube page:
1	Agartala	https://www.youtube.com/channel/UCMTj-G3rbjA5jCIqC3DMuqw
2	Ahmedabad	https://www.youtube.com/channel/UCsQoiYAC4N91yYCPFWQKj2Q/featured
3	Aizwal	https://www.youtube.com/c/ignouaizawl
4	Aligarh	https://www.youtube.com/channel/UC_iHIuqavc1mkkanZQCI9EQ
5	Bangalore	: https://www.youtube.com/channel/UCl_csaWUlln-w34jb3jN6RA
6	Bhagalpur	https://www.youtube.com/channel/UCyYpLIW-PVxAnAt0DjgfP5w
7	Bhopal	https://www.youtube.com/channel/UCnKaOo4fwCtnPeqf0Hz2n7A
8	Bhubaneswar	https://www.youtube.com/channel/UCRHjPp9G-0RBR2lStfsIqBQ
9	Bijapur	https://www.youtube.com/channel/UCq61ZIGvMAp0hfPCIp0ba2A
10	Chandigarh	https://www.youtube.com/channel/UChAhidIahOaZKU9RjhbUcjQ
11	Chennai	https://www/youtube.com/channel/UCgV22TOD7nhCfBgyU42sx5rQ
12	Cochin	https://www.youtube.com/channel/UCJ3Yy8UXX3NnaFPeDXycMgQ
13	Darbhanga	https://www.youtube.com/channel/UC5irL5vwTMNutzTVIAbVP4w
14	Dehradun	https://www.youtube.com/channel/UCYr2p0BoA-OSaJPPWtT_qnA
15	Delhi-1	https://www.youtube.com/c/IGNOURCDelhi1-07
16	Delhi-2	IGNOU Regional Centre Delhi-2
17	Delhi-3	https://www.youtube.com/channel/UCB_4cA0tCfeQttOywvkkGHA
18	Deoghar	https://www.youtube.com/channel/UCeFg6FMlb5GBrUM0C05hFbg
19	Gangtok	https://www.youtube.com/channel/UCBaZgKrComCdFSwAUHLFAlA
20	Guwahati	https://youtube.com/channel/UCiWlhVRWaXiziqeat-flI6w
21	Hyderabad	https://www.youtube.com/rchyderabad
22	Imphal	https://www.youtube.com/channel/UCxFE6hc26FDkn-mNMvjutBw
23	Itanagar	https://www.youtube.com/channel/UDE1736RXZlbKzaHeiKK184
24	Jabalpur	https://www.youtube.com/user/IGNOUjabalpur
25	Jaipur	https://www.youtube.com/c/rcjaipurignou23
26	Jammu	https://www.youtube.com/channel/UCLEx1yiX4Aa5ioDOdsmaRkg
27	Jodhpur	https://www.youtube.com/channel/UC8axcSrvR3BZRSPHbW8QQWA
28	Jorhat	https://www.youtube.com/channel/UCuULhycO6VQmJqA3GWfaJ1A
29	Karnal	https://www.youtube.com/channel/UCQLy1RYq_vll1yAWI96C6Qg
30	Khanna	https://www.youtube.com/channel/UCLOKEx3Qek9LwSvyClx5j-Q
31	Kohima	https://www.youtube.com/channel/UCTgXVEb1VbHGXAWXNSQCT2g
32	Kolkata	www.youtube.com/c/IGNOURCKolkataOfficial
33	Koraput	https://www.youtube.com/channel/UC6x_6rT1b-b7g0lb7o1BuIQ/featured
34	Lucknow	https://www.youtube.com/channel/UCaeD75ucKWeeKVmW_AUWAYg
35	Madurai	https://www.youtube.com/channel/UCPpO0bWJRRxEIuTF83swbVw
36	Mumbai	https://www.youtube.com/channel/UCxjWrq2oZYJe_cCb6oW2XuA
37	Nagpur	www.youtube.com/IGNOUNAGPUR
38	NOIDA	https://www.youtube.com/channel/UC1Dlpdo414DaHQwAFdoaffQ
39	Panaji	https://www.youtube.com/channel/UCChfJnu7NJTx1rz6F0nZS9w

40	Patna	https://www.youtube.com/IGNOURCPatna05
41	Port Blair	https://www.youtube.com/channel/UC6JN19_wRe83WxTD_kntW3Q
42	Pune	https://youtube.com/channel/UCWY_PKDE8TW-q8xtghmEheA
43	Raghunathganj	www.youtube.com/channel/UC5jlojY8alRqXaOHR-sRDfg
44	Raipur	https://www.youtube.com/channel/UCebuUcDvbr2oz-zNKtgKzmw
45	Rajkot	https://www.youtube.com/channel/UC6pVAhGJa0M3IZ4iACw4dsg
46	Ranchi	https://www.youtube.com/c/rcranchi32
47	Saharsa	https://www.youtube.com/channel/UChNkll_fvaPrWhM30F2OsFw
48	Shillong	https://www.youtube.com/channel/UCe2e93Yt7QlfmUylwB1uRww
49	Shimla	https://youtube.com/channel/UCzXXy5G9oAV3sb2QKF8HAFw
		https://youtube.com/channel/UCtA7FTkL94QqfoKdQ5Vo4zQ
50	Siliguri	https://www.youtube.com/channel/UCYage4DOztDzl6aNOOA-c7Q
51	Srinagar	IGNOU RC SRINAGAR (Kashmir)
52	Trivandrum	https://www.youtube.com/channel/UCMRjn36VfmRlUSbs5GovBtg
53	Varanasi	https://www.youtube.com/channel/UCFlBOXI2MARPjSjbxvA0QYg
54	Vatakara	https://www.youtube.com/c/RegionalCentreVatakara/videos
55	Vijayawada	https://www.youtube.com/channel/UCvlhyqNlHmxvhxPlOxj41pQ
56	Vishakhapatnam	https://www.youtube.com/c/RCVisakhapatnam



 Table 57 Regional Centre wise usage of Youtube

S. No.	Name of Regional	Number of posts on	Total Number of subscribers of
	Center	Youtube during the month:	the RC Youtube channel:
1.	Agartala	2	137
2.	Ahmedabad	0	0
3.	Aizwal	9	876
4.	Aligarh	0	601
5.	Angul	0	0
6.	Bangalore	12	1010
7.	Bhagalpur	0	177
8.	Bhopal	0	0
9.	Bhubaneswar	0	1443
10.	Bijapur	0	278
11.	Chandigarh	0	1007
12.	Chennai	0	137
13.	Cochin	6	82700
14.	Darbhanga	0	286
15.	Dehradun	0	1057
16.	Delhi-1	0	3220
17.	Delhi-2	0	196
18.	Delhi-3	3	2463
19.	Deoghar	2	16
20.	Gangtok	0	330
21.	Guwahati	0	1360
22.	Hyderabad	2	252
23.	Imphal	0	91
24.	Itanagar	0	162
25.	Jabalpur	0	781
26.	Jaipur	3	1570
27.	Jammu	4	625
28.	Jodhpur	0	0
29.	Jorhat	0	1590
30.	Karnal	0	1150
31.	Khanna	0	1729
32.	Kohima	0	141
33.	Kolkata	8	3180
34.	Koraput	0	57
35.	Lucknow	35	1615
36.	Madurai	0	218
37.	Mumbai	0	5330
38.	Nagpur	2	2690

39.	NOIDA	0	4565
40.	Panaji	0	273
41.	Patna	0	2450
42.	Port Blair	0	13
43.	Pune	0	4002
44.	Raghunathganj	0	0
45.	Raipur	0	12
46.	Rajkot	0	262
47.	Ranchi	10	4032
48.	Saharsa	1	237
49.	Shillong	1	130
50.	Shimla	7	1555
51.	Siliguri	2	65
52.	Srinagar	0	577
53.	Trivandrum	4	7840
54.	Varanasi	1	4088
_55.	Vatakara	0	13400
56.	Vijayawada	6	659
57.	Vishakhapatnam	1	563
	Total	121	163198





## Bhopal

International Webinar on the theme, 'Imbibing Mission LiFE in Higher Education: Special Campaign 3.0' dated 20<sup>th</sup> October 2023;15:00 to 18:00 Hours, IST

## Background:

"G20 New Delhi Leaders' Declaration includes mainstreaming of lifestyles for Sustainable Development (LiFE); it commits collective action to embrace sustainable consumption patterns and mainstream lifestyles for sustainable Development. Higher Education Institutions (HEIs) being centers of 'Knowledge Creation, Dissemination and Acquisition' can contribute in imbibing the principles of Mission LiFE in Higher Education. UGC, India in June 2023 had issued Guidelines & Curriculum Framework for Environmental Education at the undergraduate level; HEIs need to take action to mainstream Mission LiFE in Higher Education and to share the practices adopted in this regard."

Figure 1: Flyer of the Webinar:



Theme: 'Imbibing Mission LiFE in Higher Education: Special Campaign 3.0' dated 20<sup>th</sup> Sub Themes:

- 1. Clean workplace and an efficient country
- 2. Traditional and age-old practices for a sustainable lifestyle
- 3. RRR (Reduce, Reuse Recycle) and sustainable development

- 4. Management of 'waste for the best'
- 5. Sharing/ Documentation of SHS (Cleanliness is Service) activities
- 6. Zero Waste events
- 7. Adopting Lifestyle For Environment (LiFE Actions)
- 8. Sharing of Best Practices

## Resource Persons:

- 1. Mr. Lokendra Thakkar, Coordinator, SKCCC, Officer i/c SWA, Principal EIES, EPCO, Department of Environment, Government of MP, India.
- 2. Prof. Sanchi Shah, Professor, Environment Studies, SOITS, IGNOU, India.

## Participants:

Total 150 learners- National IGNOU Online Learners and International IGNOU Online Learners of E Vidyabharti Project (attached to RC Bhopal) registered for the International and were encouraged to submit an abstract of 250 to 400 words on any of the given sub-themes. The participants were from 14 countries including Mauritius, India, and Germany.

Indira Gandhi National Open University, INDIA							
Time	Regional Centre Bhopal						
	Time of countries of IGNOU Learners, as per IST (Indian Standard Time)						
Sl. No	Countries	Time as per IST	IST TIME				
1	Congo	02.30pm	07.00 pm				
2	Ghana	01.30pm	07.00 pm				
3	Malawi	03.30pm	07.00 pm				
4	Mauritius	05.30pm	07.00 pm				
5	Mozambique	03.30pm	07.00 pm				
6 Nigeria		02.30pm	07.00 pm				
7	Somalia	04.30pm	07.00 pm				
8	South Sudan	03.30pm	07.00 pm				
9 Sudan		03.30pm	07.00 pm				
10 Uganda		04.30pm	07.00 pm				
11	Zambia	03.30pm	07.00 pm				
12	Sierra Leone	01.30pm	07.00 pm				
Reference link <u>https://dateful.com/time-zone-converter</u>							

Registration and abstract submission Google form Link -

https://forms.gle/3BP4BLwsTcLAZ8fR8

Abstract selection for presentations during the webinar was done through the Jury of 5 Academics of RC Bhopal; selected 6 us of 50 Abstracts:

Organising Committee and Jury for abstract selection

Dr. Bini Toms, RD, RC Bhopal

Dr. Anshuman Upadhyay, DD, RC Bhopal

Ms. Kumud Verma, ARD, RC Bhopal

Dr. S. R. Nayak, ARD, RC Bhopal

Dr. Smriti Gargava, ARD, RC Bhopal (Convener)

Table 1:							
		Marking	g of submitted	abstracts			
S.NO.	TITLE	RELEVANCE	CLARITY	CLARITY OF	PRACTICAL	TOTAL	
		TO THEME	OF	LANGUAGE	UTILITY	(50)	
		(20)	THOUGHT	AND	(10)		
			(10)	EXPRESSION			
				(10)			

Following 6 abstracts were selected by the Jury for Presentation during the Webinar –

00	T 7	Table 2	2:				
Selected Abstracts for "Imbibing Mission LiFE in Higher Education: Special Campaign 3.0"							
Date: 20/10/2023, Time: 1500 to 1745 hrs (IST)							
Name	Gendre	Designation /work description/any other	how are you connected with IGNOU?	Programme Name	Nationality		
Mr. Sixpence Manuel	Male	Student	Student- EVB	(MBAOL)	Mozambiqu e		
Mr. Mohammed Buhari	Male	Assistant Lecturer	Student- EVB	MBA OL	Nigeria		
Mr. Aman Kumar	Male	Social Activist, Author, Photographer, Designer and Journalist	Student - IOP	BSWGOL	Indian		
Mr. Jibril Muhammad Abdulkarim	Male	Teacher	Student - EVB	CDM	Nigeria		
Mr. Muhammad Khalid Haruna	Male	Student	Student - EVB	MBAOL	Nigerian		
Ms. Jutta Gabriele Wenzel	Female	volunteer / working with refugees in Germany	Student - IOP	BSWGOL	German		

Schedule of the Webinar:

### Table 3: Webinar Schedule

# Indira Gandhi National Open University Regional Centre Bhopal Presents an

International Webinar on

"Imbibing Mission LiFE in Higher Education: Special Campaign 3.0"

Date: 20/10/2023, Time: 1500 to 1745 hrs (IST) Google meet Link: https://meet.google.com/ppj-turt-csu

TIME ZONE: IST (Indian Standard Time)
Reference link: https://dateful.com/time-zone-converter

Sl.	Time (IST)	Activities	Resource Persons		
1.	14:50	Background and	Dr. Smriti Gargava, ARD, IGNOU		
		Moderation	RC Bhopal		
2.	15:00	Welcome Address	Dr. Bini Toms, RD, IGNOU RC		
			Bhopal		
3.	15:05	Blessings	Dr. S. Mohapatra		
			Pro Vice Chancellor, IGNOU		
4.	15:10	Opening remarks	Dr. U. C. Pandey, Director, RSD,		
			IGNOU		
5.	15:15	Introductions of	Dr. Anshuman Upadhyay, DD,		
		the	IGNOU RC Bhopal		
		speakers/Resource	Ms. Kumud Verma, ARD, IGNOU		
	The state of	Persons	RC Bhopal		
6.	15:20	Speaker I	Mr. Lokendra Thakkar,		
			Coordinator, SKCCC		
14. Th.		## I	Officer i/c SWA, Principal, EIES,		
76.7		<i>P.M</i>	EPCO,		
			Dept. of Environment. GoMP		
7.	15:40	Speaker II	Prof. Shachi Shah Professor,		
			Environmental Studies, SOITS		
			IGNOU		
8.	16:00	Open Session	Learners and Speakers		
9.	16:15	Announcement of	Dr. S. R. Nayak, ARD, RC Bhopal		
		selected			
		Presentations			
10.	16:20	Student	Selected Learners		
		Presentations	Mr. Lokendra Thakkar		
		followed by	Prof. Shachi Shah,		
		Feedback	Dr. U. C. Pandey,		
			Dr. Bini Toms,		
11.	17:45	Vote of Thanks	Dr. Anshuman Upadhyay,		
	iti Gargava, (Co	onvener) contact – <u>sm</u>	nriti@ignou.ac.in 919425008729		
(WA)					

Proceedings:

Google meet Link: https://meet.google.com/ppj-turt-csu

The Webinar Started on the Scheduled time with Welcome address by Dr. Bini Toms, Dr. U C Pandey, DRSD was present for a while during the webinar however, Dr. Mohpatra, PVC could not join due to some urgent travel.

Resource Persons took their sessions with their expertise in through PPTs followed by the through discussion. Mr. Lokendra Thakkar gave a descriptive presentation of Mission LiFE experiences in Madhya Pradesh as well the innovative experiments of EPCO in the area of Mission 3.0. the presentation was very insightful and balanced in sense of practicality. The participants were interested in the programmes of EPCO practiced in MP, India and were keen to know more with hands on experience.

Figure 2: Presentation By Mr. Lokendra Thakkar



Prof. Sachi Shah Presented about the Special Campaign 3.0, she gave a detailed introduction and activities observed by IGNOU in allover India.



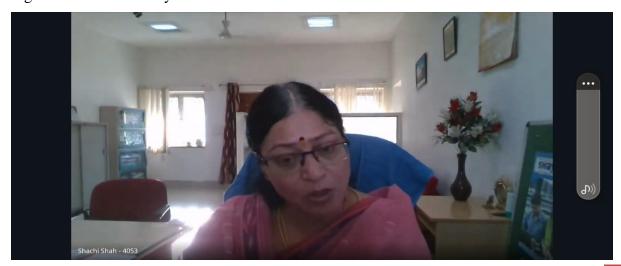


Figure 4: Discussions followed by the Presentations of Resource Persons

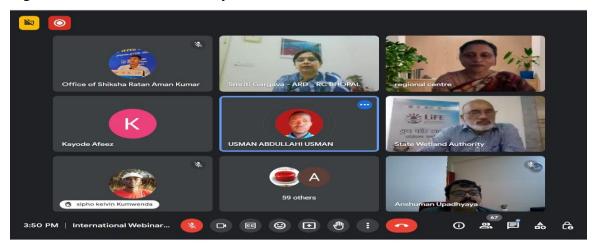


Figure 5: Presentation By Ms. Jutta Gabriele Wenzel

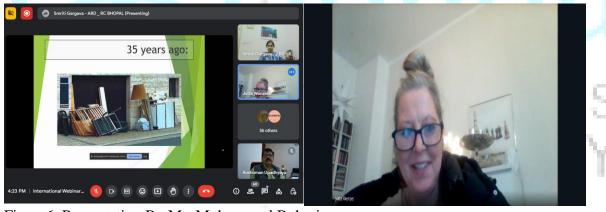


Figure6: Presentation By Mr. Mohammed Buhari



Figure 7: Presentation ByMr. Muhammad Khalid Haruna



Figure8: Presentation By

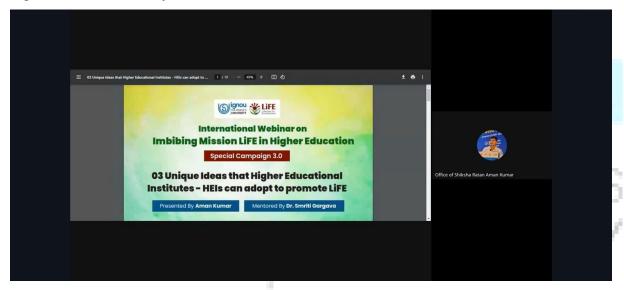


Figure 9: Learners Presentations received Feedback from the Academic Jury

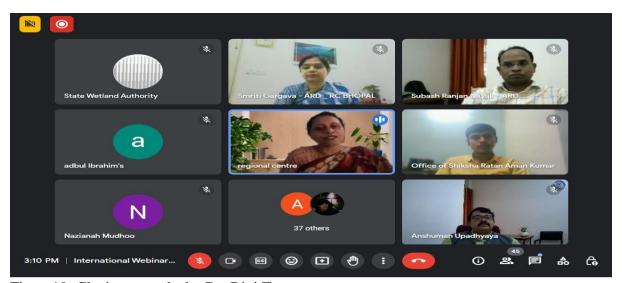


Figure 10: Closing remarks by Dr. Bini Toms



Figure 11: Vote of Thanks by Dr. Anshuman Upadhyay



Webinar Recordings You Tube Link: <a href="https://youtu.be/8NV-FjNUKGg">https://youtu.be/8NV-FjNUKGg</a>

#### Feedback:

The Webinar was found very useful and interactive and learners requested to organise such Webinar time to time on various topics. It was also proposed by the participants to organise a preconference workshop followed by an international Conference on the concerning research topic. Two Presentations of the selected learners could not be done due to internet unavailability in their region.

#### Conclusion:

The Webinar was the first international webinar experience of IGNOU RC Bhopal; however, it was dealing with many international, NRI and National Online Learners through What's App, Google Meetings and Google Classroom, but webinar experience was innovative and encouraging.

#### **Bhubaneswar**

Community Sensitization Program Against Child MarriageKukupangi / 2 October 2023
India reported the highest number of child marriages in the world among other countries where this evil tradition is still in practice. Estimates show around 23.3% of girls between the age group of 20 -24 years have been married before they turned 18. Child marriage must be seen as a serious crime against children those violets their basic human rights. Major girls are forced to turned child brides and face mental trauma, physical and biological stress, loss of education.

Our daughters also undergo child bearing at young age, which exposes them to serious health issues and some even die during child birth. World Health Organisation says minor girls are susceptible to Sexually Transmitted Diseases and turn anemic when married young. The problem is not only confined to few communities or rural areas butis also accepted as social custom in some religions, where girls after reaching puberty are deemed suitable for marriage even before they reach legal age of consent.

In this context a sensitization program for the community members especially womenwas organized in Kukupangi village to make the people aware about the consequences of child marriage and their role in prevention.

#### Location

The sensitization program was organized in Kukupangi village of Hindol block of Dhenkanal district. This is a village with habitation of 384 population dominated by tribal (247). Rest are schedule castes and back ward communities.

Kukupangi village have been selected as one of the adopted villages by Indira Gandhi National

Open University (IGNOU) Regional Centre, Bhubaneswar and assigned the responsibility to Viswa Yuva Kendra, Angul, a voluntary organization working for the development of the region since last three decades to undertake the activities in the village.

Activity



A half day sensitization program was organized on Gandhi Jayanti on 2<sup>nd</sup> October 2023 at 1 p.m. At the outset Ms. MadhusmitaMohapatra,

### **Program**

Coordinator Accessto Justice Program of VYK welcome all the participant and briefed about the objectives of organizing the sensitization program.

Mr. Manoj Kumar Mohapatra, Director VYK the resource person of the event spoke abut the causes, effect, and consequences of child marriage. Dhenkanal is one of the second districts of the state having low sex ratio, high child marriage (more than 25%) and other socialissues like poverty, blind belief, and superstitions among tribal. He told that, Child marriage has a significant negative impact on an individual's physical, mental, emotional, and social development and on education and economic opportunities. Both girls and boys are affected by child marriage, but girls are affected in much larger numbers and with greater intensity.



### Impact on Girls

- Young girls in marriage are unable to take decisions regarding their body which leads to violation of their sexual rights.
- Marriage and pregnancy also force girls to drop out from schoolsand are unable to fulfill their aspirations in life.
- Girls face difficulty in adjusting to new family surroundings, are highly prone to domestic violence and subjected to mental trauma.
- Responsibility of managing family and household work at a young age is a huge psychological burden on girls.
- Child marriage being more common among poor communities, girls also must bear the economic responsibility of the family, pushing her into child-labour.
- Early marriage in case of girl leads to early pregnancy, compromising her rights and choices.
   Further, adolescent girls are physically and mentally not ready for pregnancy and responsibilities of child care.
- Adolescent pregnancies have serious health consequences both for themother as well as the child.
   Infant mortality, maternalmortality, low birthweight, pre-maturity, and poor nutrition are some of the serious negative effects besides a high risk to the girlherself.
- Girls married early are unable to plan their families which results in too early, too closely spaced and too many pregnancies.
- This leads to adverse impact on health and nutrition of the mother and children.



Girls married at a young age are also highly vulnerable to disappearance/neglected, especially if the husband is also young. There are many reported instances where young husbands do not remain committed to the marriage. The marriedgirls are then found themselves in such a critical situation, where she and her children live in a state of abandon/destitute with no support or limited support both form their maternal and in-laws.

### Impact on Boys

- Child marriage has significant psychological impact on the boys due tosudden increase in family responsibility. Patriarchal norms that mandatemen to earn and fulfill the needs of the family resulted in high stress to cope with managing and balancing family responsibility and income and survive and to support his dependents.
- Decline in self-confidence in managing his family, can result in the boytaking refuge in practices like alcohol, drugs, and substance abuse.
- Boys too get deprived of education and skills and are compelled to getinto unskilled low paid jobs at a very young age because of early marriage.
  - Mr. Mohapatra spoke about the laws relating the prevention of Child Marriage. He briefed about the Child Marriage Prohibition Act 2006. Finally, he suggested for a collective action of all section of community members to prevent child marriage from the village. A question answer session was also conducted to clarify doubts among the participants. At theend of the

session a group pledge was taken by all the members.

The program was ended with vote of thanks by Mr. Girija Nandan Sahoo, Project Counselor, Access to Justice Program of Viswa Yuva Kendra.

The program has been supported by Indira Gandhi National Open University (IGNOU) Regional Centre, Bhubaneswar. Kukupangi is a tribal village of Dhenkanal district comes under the jurisdiction of Regional Centre has been adopted under Unnat Bharat Abhiyan, Government of India.

### Bijapur

### Webinar on Human Impact on Environment

Regional Centre Bijapur organized webinar on Human Impacts on Environment under special campaignon 10<sup>th</sup> October 2023 through Google Meet. More than 80 learners were actively participated.





### WEBINAR ON SUSTAINABLE DEVELOPMENT on 12-10-23 @ 3 - 4 p.m

Programme Schedule

3.00 P.M Welcome address: Dr.SK.Zareena ARD

3.05 P.M Presidential Address: Dr.K. Panneerselvam Sr. Regional Director

3.10 P.M Keynote Address:

Resource Person: Dr. Sultan Ahmed Ismail, Member, State Planning Commission, Government of Tamil Nadu.

### 4.10 P.M Interaction: BY PARTICIPANTS

4.25 P.M Vote of Thanks: Sh. Venkat Bhargav Assistant Registrar

Resource Person: Dr Sultan Ahmed Ismail, M.Sc., M.Phil., Ph.D., D.Sc., Dip.Hr. Edn (9.10.1951) is presently Member, State Planning Commission, Government of Tamil Nadu. He is also the Task force member, State Planning Commission, Chhattisgarh Government; and Chairman for the Reconstituted High Level Expert Technical Committee – Hydrocarbon Project, Tamil Nadu Government; and Former Director of the Eco science Research Foundation, Chennai.

Teaching from 25th November 1974 he was the Head of the Department of Zoology and later the Department of Biotechnology, The New College, Chennai.

Has done extensive work (both research and applied) on ecology and environment, earthworms, and organic inputs since 1978. He has been associated with

several institutions, farmers, and self-help groups promoting the concepts of ecology, sustainability, organic concepts, waste management, waste water treatment, etc.

He was awarded the CAST ME award for 1994–95 in the UK, the "Arignar Anna Award" by the Department of Environment of the Government of Tamil Nadu for 2005, the "Award of Excellence" presented by His Excellency Governor of Jharkhand in Dec 2010, the "Friend of Nature Award" by the Rotary Club of Chennai Mitra, Jan 2017; the "Special Contribution Award for outstanding contribution to earthworm industry" at the 1st World Earthworm Industry Forum in China, June 2018; "Champion of Chennai" Award in August 2019, the "Beacon of Hope Award" by AISS, the "Annual Sir J C Bose Award" by the Indian Science Monitor during February 2020; and the Inspiring Humanitarian Award by World Humanitarian Drive UK in May 2021. Classified as one among the "TOP 10" people of Tamil Nadu for 2013 by Anantha Vikathan (leading Tamil Magazine) he has travelled widely in India and abroad, with rich expertise in environmental issues and has addressed more than 50000 people by this time. Member of the Tamil Nadu Curriculum Framework Committee to oversee syllabus revision and implementation for Classes 1 to 12 of the Government of Tamil Nadu (2018); and Chairman of the Scientific Review Committee, Initiative for Research and Innovation in Science (IRIS) program of the Ministry of Science and Technology, Government of India (since 2017); Vice President Preparatory Committee of the World Earthworm Industry Federation; Chairman of Dezhou Dr.Fa Earthworm Standardization Research Center Technical Steering Committee, China. His books "The Earthworm Book" and "Mann Makkal Mahasool (Tamil)" are popular among both academics and others interested in earthworms and soils, while his coordinated "simple tasks concepts" is boon great to science teachers and students with 100 life science experiments which any child can perform without a laboratory. His earthworm book has been translated in Tamil, Chinese and Persian. He has published about 80 research and review papers in National and International M.Phil, and 20 Ph.D, Journals. guided 32 students. Please Google his name for more info about his work.

Welcome address: Dr.SK.Zareena ARD welcomed the Resource Person Dr. Sultan Ahmed Ismail, Member, State Planning Commission, Government of Tamil Nadu., Sr. Regional

Director Dr.K. Panneerselvam, RC Chennai Staff members, Learners for attending the Webinar.

Presidential Address: Dr. K. Panneerselvam Sr. Regional Director Addressed the importance conducting the webinar on sustainable development, Importance of reduce, Reuse, Recycle and importance of swatchathahi seva programme, clearing of records, creating the space and revenue generation through waste disposal, advancement in Special Campaign 3.0.

Resource Person: Dr Sultan Ahmed Ismail, Member, State Planning Commission, Government of Tamil Nadu delivered a thought-provoking lecture with demonstrations through PPT covering the aspects of importance of Soil, Air, Water, difficulties with Pollution, Plastic usage, deteriorating soil health has led to a sharp decline in the production of crops since 1990, quoted a recent report by the Delhi-based Indian Society of Soil Science. Extensive use of chemicals kills bacteria and microorganisms in the soil, making land uncultivable. Earthworms and termites are organisms which help increase soil health. In the olden days, after the harvest, the top portion of the crop was used for human consumption, the middle portion was used as a feed for animals and the bottom portion went back to the soil and supported the growth of microorganisms. But today so much salt is being dumped into the soil that it is losing important microbes and land has become uncultivable. More salt means that the soil demands more water, which has also led to water scarcity in certain areas, The natural composting process goes through

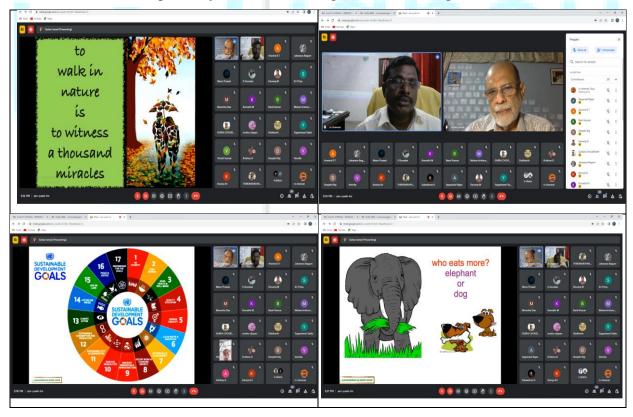
a series of biological sub processes: first action by mesophilic microorganisms on the C-substrate—the metabolic process produces heat (raising the temperature of the compost pile)—resulting in a subsequent second action by thermophilic microorganisms. When all of the C-substrate is depleted, the metabolic activity slows down with the temperature dropping and the mesophilic organisms becoming active while the thermophiles become dormant. This is the cure stage. The whole process in a natural system takes about 30 days (minimum). The 24-hour machines do not produce compost. They produce an end product of pulverised material.

Short-circuiting this natural biological process in composting is not acceptable and claims that this 24- or 48-hour thermal treatment process produces "compost" is misleading and wrong. By analogy, a baby takes 9 months in a mother's womb to be fully formed and delivered. One cannot short-circuit this and have a baby delivered in one or two months. One should not violate

Nature and its processes if we want to be environmentally responsible. The 24-hour composting machines are just waste disposal or waste reduction machines with or without using microorganisms. These materials can be used as feed. Care must be taken that these end products neither reach the soil nor the feed because stabilisation continues till completion of the decomposition of degradable organic compounds and re-organisation of other organic substances, which takes its own time depending on the constituents. There is no microorganism so far found that can hasten this process to be completed in 24 hours. If this "compost" is used without full stabilisation, it may prove to be harmful to the plants and also to the soil. This 24-hour process from machines can be useful probably to reduce the volume of waste for landfilling or for further processing.

Interaction: Learners interacted with the resource persons and clarified the doubts.

Vote of Thanks: Proposed by Sh. Venkat Bhargav, Assistant Registrar.



S.No	Date of activity conducted/planned	Topic	Activity	YouTube link
	20.09.2023 & 21.09.2023	Mission LiFE advocacy based for  1. Energy Saving Actions  2. Water Saving Actions  3. Single Use Plastic Reducing Actions  4. Sustainable Food Systems Adopting Actions  5. Waste Reducing Actions  6. Healthy Lifestyles Adopting Actions  7. E-Waste reducing	Scripts for 7 Videos planned and concept developed	
2	20.09.2023	Actions  Collection of Dry leaves from RC Campus	Collection of Dry leaves from RC Campus (Photo 1 & 2)	
3	21.09.2023	Video 1: Energy Saving Actions- experiences of staff	Wrote script for Video 1, Circular issued involving staff of RC and REC	
4	22.09.2023	Video 1: Energy Saving Actions- experiences of staff	Video prepared and uploaded in the YouTube Channel of RC	https://www.youtube.com/watch?v=3- 4alC0T3fM&list=PL-du1gIra7HLVSrw- 1_ZBPC1N_2daorSf&index=4
5	22.09.2023	Cleaning of roof of bike stand of Regional Centre Building	Cleaning of roof of bike stand of Regional Centre (Photo 3 & 4)	2 Videos prepared (pre-cleaning and after cleaning) and is under editing for uploading in RC YouTube Channel. The link will be sent later.
6	25.09.2023	Repair of nonworking UPS to reuse for office purpose was done	Repair of nonworking UPS to reuse for office	

S.No	Date of activity conducted/planned	Topic	Activity	YouTube link
	conducted planned	in terms with Mission LiFE advocacy 08 Nos. of UPS were repaired.	purpose was done in terms with Mission LiFE advocacy 08 Nos. of UPS were repaired.	
7	26.09.2023	Sought permission from authorities of Changampuzha Park, Edappally to undertake Ek Thaareek=Ek Ghanta 'Shramadaan'	Letter of request of seeking permission from authorities of Changampuzha Park, Edappally placed. Informed H.Qtrs.	
9	28.09.2023	Repair of non working Computer to reuse for office purpose was done in terms with Mission LiFE advocacy 05 Nos. of Computers were repaired.  Video 2: RECYCLE waste	Repair of non working Computer to reuse for office purpose was done in terms with Mission LiFE advocacy 05 Nos. of Computers were repaired. Video prepared and uploaded	https://www.youtube.com/watch?v=GPRkY 6MVCsE&list=PL-du1gIra7HLVSrw-
10	29.09.2023	self Check activity till 04.10.23 of non- working fixtures in all floors by employees under Special Campaign 3.0 - Corporate activity in Office Premises notified through Circular on 29.09.23	in the YouTube Channel of RC Individual Employee Activity of RC/REC/LSC	1_ZBPC1N_2daorSf&index=5
11	29.09.2023	Self Check activity till 04.10.23 of leaking Tap in all floors by employees under special campaign	Individual Employee Activity of RC/REC/LSC	

S.No	Date of activity conducted/planned	Topic	Activity	YouTube link
	- Control of the Cont	3.0 - Corporate activity in Office Premises notified through Circular o n 29.09.23		
12	29.09.2023	Relevance of Special Campaign 3.0 for an Adult Learner and Beyond	Facebook live sessions planned on 22.09.2023 and held on 29.09.2023 Under Innovation club and Special Campaign 3.0 with Dr. J.S. Dorothy as Resource Person	The Facebook live Session was recorded and is under editing for uploading in RC YouTube Channel. The link will be sent later.
13	29.09.2023	Video 3: Recycling green waste from a garden	Video prepared and uploaded in the YouTube Channel of RC	https://www.youtube.com/watch?v=r2PxTz Tb9Lw&list=PL-du1gIra7HLVSrw- 1_ZBPC1N_2daorSf&index=6
14	29.09.2023	Circular issued seeking voluntary participation to undertake Ek Thaareek=Ek Ghanta 'Shramadaan' at Changampuzha Park, Edappally	Circular issued seeking voluntary participation to undertake Ek Thaareek=Ek Ghanta 'Shramadaan' at Changampuzha Park, Edappally	
15	01.10.2023	Ek Thaareek=Ek Ghanta 'Shramadaan' at Changampuzha Park, Edappally executed	Ek Thaareek=Ek Ghanta 'Shramadaan' at Changampuzha Park, Edappally executed	
16	02.10.2023	Documentation in https://swachhata hiseva.com about Ek Thaareek=Ek	Certificate of Appreciation. obtained upon documentation in https://swachha	

S.No	Date of activity conducted/planned	Topic	Activity	YouTube link
		Ghanta 'Shramadaan' executed at Changampuzha Park, Edappally to get Certificate of Appreciation.	tahiseva.com about Ek Thaareek=Ek Ghanta 'Shramadaan' executed at Changampuzha Park, Edappally	
17	02.10.2023	Video 4: REUSE disposable box as storage box	Video prepared and uploaded in the YouTube Channel of RC	https://www.youtube.com/watch?v=eRUJc0 Kc7mg&list=PL-du1gIra7HLVSrw- l_ZBPC1N_2daorSf&index=7
18	03.10.2023	Video 5: REDUCE preference for steel Tiffin box over disposable Tiffin box	Video prepared and uploaded in the YouTube Channel of RC	https://www.youtube.com/watch?v=bSJoz2 FVIVQ&list=PL-du1gIra7HLVSrw- 1_ZBPC1N_2daorSf&index=8
19	20.09.2023 21.09.2023 & 03.10.2023	Video 7: Water Saving Actions Video 8: Single Use Plastic Reducing Actions Video 9: Sustainable Food Systems Adopting Actions Video 10: Waste Reducing Actions (Swachhata Actions)	The Four Videos were recorded involving staff of RC and REC	The Four Videos were recorded and is under editing for merging voice and PPT for uploading in RC YouTube Channel. The link will be sent later
20	04.10.2023	Video 6: REPURPOSE plant in the glass pot	Video prepared and uploaded in the YouTube Channel of RC	https://www.youtube.com/watch?v=juGJ-pUCnv4&list=PL-du1gIra7HLVSrw-1_ZBPC1N_2daorSf&index=9
21	04.10.2023	Bio fuel for a sustainable future	Facebook live session planned on 22.09.2023 and held on 04.10.2023 Under Innovation club and Special Campaign 3.0 with Dr. Binod Parameswaran as Resource Person	The Facebook live Session was recorded and is under editing for uploading in RC YouTube Channel. The link will be sent later.

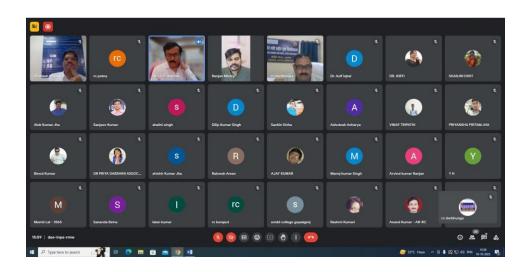
S.No	Date of activity conducted/planned	Topic	Activity	YouTube link
22	04.10.2023	5Rs for a sustainable living	Facebook live session planned on 21.09.2023 and held on 04.10.2023 Under Special Campaign 3.0 with Dr. Praseetha Unnikrishnan, AD as Resource Person	The Facebook live Session was recorded and is under editing for uploading in RC YouTube Channel. The link will be sent later.
24	07.10.2023	Planned roadside garden cleaning planned on 20.09.23 which will be executed on 07.10.2023. Present status in Video 5	Planned roadside garden cleaning planned on 20.09.23 which will be executed on 07.10.2023. Present status in Photo 5. Facebook live session planned on 21.09.2023 and will be held on 10.10.2023 Under Special Campaign 3.0 with Dr. Jalajakumari V T, ARD as	The Facebook live Session will be recorded and uploaded in RC YouTube Channel. The link for the Facebook live will be sent later.
25	13.10.2023	Facebook live session	Resource Person  Facebook live session planned on 21.09.2023 and will be held on 13.10.2023 Under Special Campaign 3.0 with Dr. S.Vijayaragava n, ARD as Resource Person	The Facebook live Session will be recorded and uploaded in RC YouTube Channel. The link for the Facebook live will be sent later.

S.No	Date of activity conducted/planned	Topic	Activity	YouTube link
26	Will be held before 14.10.2023	'Why millets in our diet'	Under preparation at Resource Person's end; Facebook live session planned on 21.09.2023 and will be held before 14.10.2023 Under Special Campaign 3.0	The Facebook live Session will be recorded and uploaded in RC YouTube Channel. The link for the Facebook live including the date of the event will be sent later.
27	Will be held before 14.10.2023	Integrating millets in Daily Diet – Why and How?	Under preparation at Resource Person's end; Facebook live session planned on 21.09.2023 and will be held before 14.10.2023 Under Special Campaign 3.0	The Facebook live Session will be recorded and uploaded in RC YouTube Channel. The link for the Facebook live including the date of the event will be sent later.
28	Will be held before 14.10.2023	Domestic waste disposal	Under preparation at Resource Person's end; Facebook live session planned on 21.09.2023 and will be held before 14.10.2023 Under Special Campaign 3.0	The Facebook live Session will be recorded and uploaded in RC YouTube Channel. The link for the Facebook live including the date of the event will be sent later.

It is submitted Photographs were taken without being geotagged. In future geotagged Photographs will be taken. Kindly consider the Photographs submitted now.

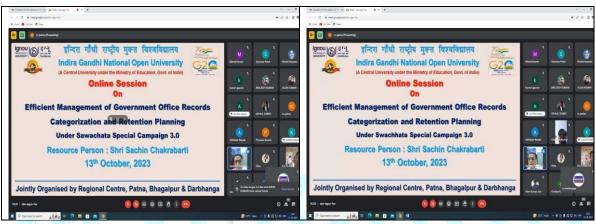
### **Darbhanga**

**1.** Institutions Innovation Council (IIC) of IGNOU National Centre for Innovations in Distance Education (NCIDE) and Innovation Clubs, Regional Centre, Patna & Darbhanga organized webinar on creating an Ecosystem for start-ups in Bihar: Role of students & Faculty in IGNOU on 10/10/2023.





2. Online session jointly organized by RC Patna, Bhagalpur and Darbhanga on 13/10/2023 on efficient management of government office records categorization and retention planning under swachhata special campaign 3.0. Shri Sachin Chakrabarti participated as a resource person in this session.



3. Induction Meeting organized by RC Darbhanga in offline mode on 14/10/2023 at Dr. Zakir Hussai Teachers Training College, Laheriasarai, Darbhanga for the learners admitted in January 2023 session for the BED Programme.





**4.** Online Session organized by IGNOU RC Patna, Bhagalpur and Darbhanga on 19/10/2023 on ECO-ethical approach to waste management in indian perspective. Dr. Satya Prakash Mehra was participated as a resource person in this session.



5. Institutions Innovation Council (IIC) of IGNOU National Centre for Innovations in Distance Education (NCIDE) and Innovation Clubs RC Patna, Bhagalpur and Darbhanga organized a panel discussion on struggle to triumph: The journey of my entrepreneurship on 20/10/2023.



**6.** Online webinar jointly organized by IGNOU RC Darbhanga, Patna and Bhagalpuron26/10/2023 on safe environment for sustainable future: vision 2047



**7.** online Orientation Programme jointly organized on 27/10/2023 by IGNOU RC Patna, Darbhanga and Bhagalpur for Academic Counsellors on Effective Online Teaching. Dr.

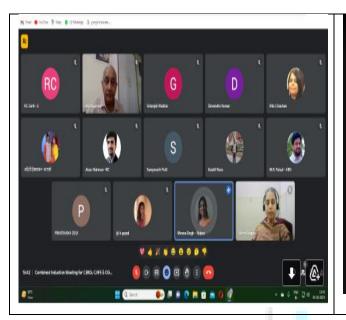
- Shalini, ARD, RC Patna participated in this programme as a Resource Person.
- **8.** Khadi Mahotsav celebrated by IGNOU RC Darbhanga on 27/10/2023. On this occasion, all staff members of RC Darbhanga participated in pledged and organized conversation on the importance of khadi among the staff members.





### Delhi 2

Details	Details Of the Induction Meeting Attended						
S. No	Lsc Code	Date	Time	Mode of Attending			
1	Induction Meeting for CBKG,	4/10/23	3.00 pm	Online			
	CAFE, CGAS by RC Delhi-2		onwards	NELETC.			
2	LSC-29062 for MCOM learners	11/10/23	7.00 pm	Online			
			onwards				
3	LSC-29062 for BCOMG	30/10/23	7.30 pm	Online			
	learners	LELL	onwards	LUCZ			





Deta	Details Of the Induction Meeting Attended							
S.	LSC code	Date	Time	Mode of				
No			(From -	Attending				
	/		To)	(Online/Offline)				
1	Acted as resource person in Induction Meeting	Oct.3rd,	03:PM	ONLINE				
	organised for Certificate in Spanish Language	2023	Onwards	21 (21.0)				
	& Culture (CSLC) and Certificate in Japanese							
	Language (CJL)							
	of July 2023 Session on 3rd October 2023 at	111571		CITV				
	03:00 PM, organized by Regional Centre							
	Delhi-2.							
2	Acted as a resource person in Induction	Oct.1st,	05:00	Online				
	Meeting organised for ABAFM, CHR,	2023	PM					
	PGDIOM, PGDIMM, PGDIHRM, PGDIFM		Onwards					
	Programmes of July 2023 session on 1 <sup>st</sup>							
	Oct.2023 organized at LSC-29045							
3	Acted as resource person in Induction Meeting	Oct.04th,	03:00	Online				
	organised for CBKG,CAFÉ and CGAS	2023	PM					
	Programmes of July 2023 Session on 4th		Onwards					
	October 2023, organized by Regional Centre							
	Delhi-2.							

Deta	Details of the Tee Viva- Voce Conducting/Monitoring					
S.	S. Programe Date Time (From Mode of					
No			- To)	Attending		
	(Online/Offline)					

1.	Coordinated and Monitored Viva Voce of	11 <sup>th</sup>	10:00-	Online
	PGDMH Programe at Regional Centre	Oct.2023	04:00 PM	
	Delhi-2			
2.	Coordinated and monitored Viva -voce of	25 <sup>th</sup>	10:00-	Online
	MAPC Program at Regional Centre Delhi-	Oct.2023	04:00 PM	
	2			
3.	Coordinated and monitored Viva -voce of	25 <sup>th</sup>	10:00-	Online
	BCA Program at Regional Centre Delhi-2	Oct.2023	04:00 PM	
4.	Coordinated and monitored Viva -voce of	25 <sup>th</sup>	10:00-	Online
	MCA Program at Regional Centre Delhi-2	Oct.2023	04:00 PM	
		- 41-		
5.	Coordinated and monitored Viva -voce of	26 <sup>th</sup>	10:00-	Online
	BCA Program at Regional Centre Delhi-2	Oct.2023	04:00 PM	
6.	Coordinated and monitored Viva -voce of	26 <sup>th</sup>	10:00-	Online
0.		Oct.2023	04:00 PM	Offinic
	MCA Program at Regional Centre Delhi-2	Oct.2023	04.00 I WI	
7.	Coordinated and monitored Viva -voce of	27 <sup>th</sup>	10:00-	Online
	BCA Program at Regional Centre Delhi-2	Oct.2023	04:00 PM	
8.	Coordinated and monitored Viva -voce of	27 <sup>th</sup>	10:00-	Online
	MCA Program at Regional Centre Delhi-2	Oct.2023	04:00 PM	
9	Coordinated and manitomed Vive wass of	28 <sup>th</sup>	10.00	Onlina
9	Coordinated and monitored Viva -voce of	_	10:00-	Online
	BCA Program at Regional Centre Delhi-2.	Oct.2023	04:00 PM	$D \vdash E \cdot C \mid$
		11	F 771	
				and the same of the

Opening LSC in AICTE approved professional institutions/institutes of national importance for offering IGNOU's MBA and MCA programs

Team of academics from Regional Centre Delhi 2 (Dr. Amit Srivastava and Dr. Rita Chauhan visited two campuses of the Delhi Skill and Entrepreneurship University (DSEU) and interacted with the Dr Pankaj Kumar Singh, Campus Director, DESU Wazirpur- I Campus and Dr Shruti Tripathi, Campus Director, Kasturba Campus towards exploring the possibility of establishment of the IGNOU LSCs in their premises on 4th . The campus director of both DSEU informed that they need to seek approval from Registrar/ Vice Chancellor of DSEU, Main Campus Delhi Skill and Entrepreneurship University located in Sector-9, Dwarka, New Delhi- 110077 to open IGNOU LSC in their campus or any other campus of DSEU. They assured that there might be possibility to establish IGNOU LSCs in all 21 campuses of DSEU located in four zones i.e. East Zone, North Zone, West Zone and South zone of Delhi.





National webinar on Innovation Ecosystem and opportunities for Students in India

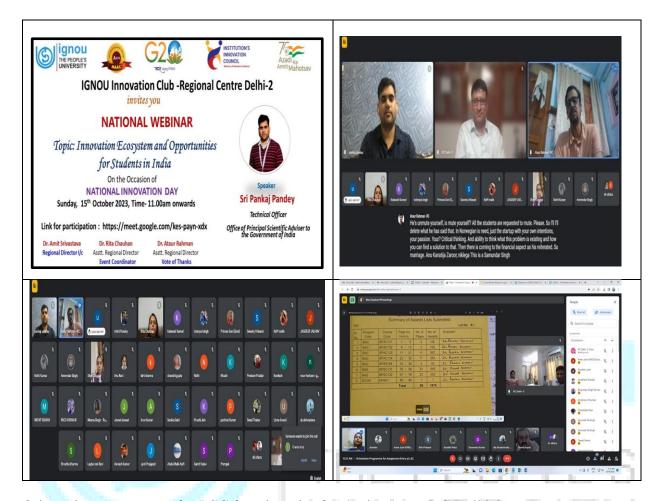
On the occasion of the birth anniversary of the visionary of Innovation India, Former President Dr APJ Abdul Kalam, Innovation Club - IGNOU Regional Centre Delhi 2 organised National webinarfor National Innovation Dayon 15th October 2023.

The webinar was started with a welcome address by Dr Rita Chauhan, Assistant Regional Director, RC Delhi 2 followed by the address of Dr Amit Kumar Srivastava, Regional Director (I/C), covering various aspects related to innovation & entrepreneurship.

Shri Pankaj Pandey, Technical Officer, Office of Principal Scientific Adviser to the Government of India, gave a talk on "Innovation Ecosystem and Opportunities for Students in India". During his session, he briefly explained the six elements of innovation and entrepreneurship, i.e., people, policy, finance, markets, culture, and infrastructure. He gave several successful examples of how innovative ideas can be converted to big companies with the help of entrepreneurship. He further elaborated specifically on opportunities available for Indian students.

Dr. Amit Kumar Srivastava, Regional Director (Incharge), RC Delhi-2, along with all academics, including Dr. Rita Chauhan (event coordinator), Dr. Ataur Rahman, Dr. Shyni Duggal, and Meena Singh, interacted with participants. The session was attended by around 145 participants, most of whom were IGNOU learners.

The webinar ended with a formal vote of thanks by Dr A Rahman, Assistant Regional Director, IGNOU RC Delhi 2



Orientation programme for LSC functionaries for Assignment- RC Delhi-2

RC Delhi-2 organised Orientation programme for LSC functionaries for Assignment entry at LSC level on 18th October 2023 in virtual mode. The programme was initiated with a welcome address by Dr Amit Kumar Srivastava, Regional Director (I/C), RC Delhi-2. Thereafter, Dr Rita Chauhan, Assistant Regional Director, RC Delhi 2 gave detailed presentation on stepwise procedure for Assignment awards entry and submission in ARSMS (Assignment Records Submission management System). All academics Dr. Shyni Duggal, Dr. Ataur Rahman, and Meena Singh, interacted with all LSC functionaries. The programme ended with appreciation to all for kind support and cooperation.

#### Guwahati

### Report of the Vigilance Awareness Week 2023

The Vigilance Awareness Week, 2023 began on 30th October, 2023 with the Hon'ble Vice Chancellor Prof. Nageshwar Rao, administering the Integrity Pledge for Citizens to the Employee of IGNOU through Google meeting at 11.00 AM in which all the staff of Guwahati Regional Centre participated and took the pledge, which was followed by a lecture by Pro Vice Chancellor Dr. Srikant Mohapatra, his life experiences allegation of corruption charges without any basis and how he overcome which was followed by other speakers . Dr. Ashok Choube, Registrar Administration, spoke on Professional Ethics in workplace, followed by other speakers like Director Academic Coordination Division and Director Regional Services Division on various issues and forms of corruption in work place. As part of the Vigilance Awareness Week, 2023, Guwahati Regional Centre also organized a lecture on "Preventive Vigilance Measures" on 31st October, 2023. The lecture was delivered by Dr. Rosie Kalita, APS, Superintendent of Police, Chief Minister's Special Vigilance Cell, Government of Assam. In her presentation she has explained exhaustively the different types of White-Collar Crimes viz., Bank Fraud, Black Marketing, Bribery, Embezzlement, Counterfeiting, Forgery, Tax Evasion, Money Laundering, Misappropriation of Govt. funds and Acquisition of Disproportionate Assets. She also explained about the Public Interest Disclosure and Protection of Informers Resolution (PIDPI).









स्वच्छ भारत विशेष अभियान-3.0

(गतिविधि दि.- 1/10/2023 प्रतिवेदन)

इम्रू क्षेत्रीय केंद्र जबलपुर द्वारा स्वच्छ भारत विशेष अभियान—3.0 के अंतर्गत दि.-1/10/2023 पर कर्मियों द्वारा प्रात: 10 बजे से विभिन्न कार्यकलाप किये गए. जैसे — सहायक क्षेत्रीय निदेशक डॉ. हरीश कुमार केवट एवं डॉ. विवेक श्रीवास्तव द्वारा अपने कक्ष की टेबल, खिड़की, वस्तुओं इत्यादि की सफाई. अन्य कर्मियों में श्री गोपालकृषण कार्यकारी सहायक द्वारा फाइलों का सुव्यवस्थिकरण, श्री दिलीप पाण्डेय व श्री अनुराग नीखरा द्वारा अलमारियों की सफाई, श्री नरेन्द्र यादव व श्री दिलीप वर्मा द्वारा कार्यालय के विभिन्न भागों की सफाई भी की गयी. इसके पश्चात् डॉ. सोमासी श्रीनिवास क्षेत्रीय निदेशक की अगुआई में कार्यालय के वाहन पार्किंग स्थल पर प्लास्टिक, पन्नी व विशेष रूप से गाजर घास को हटाये जाने का कार्य किया गया.









### **Jaipur**

Promotional activity at Poornima Group Jaipur on 21.10.2023

Dr. Mamta Bhatia, Sr. Regional Director attended the National Level Debate Competition-Poornima Manthan 2023 as a Chief Guest organized at Poornima Group Jaipur on 21.10.2023. Dr. Mamta Bhatia addressed all participants and faculty members of the College and also explained all students about IGNOU Skill oriented programmes, programme beneficial for them for career advancement, balikadurasthshikshayojna, IGNOU study material, assignments, evaluation scheme, admission procedure, recognition of degree and diplomas etc. Dr. Mamta Bhatia also addressed all faculty members to enroll in different programmes of IGNOU for further career growth.









2.Promotional activity at Govt. College Brahampuri, Jaipur on 17.10.2023
A promotional meeting was organized at Govt. College Brahampuri, Jaipur on 17.10.2023 by Regional Centre Jaipur for the July 2023 session. Dr. Mamta Bhatia, Sr. Regional Director addressed the Students & Staff Members of the College. She also briefed them about the activities of IGNOU Regional Centre Jaipur, the newly launched & Skill Oriented programs of IGNOU, IGNOU programmes beneficial for them, the Balika Durasth Shiksha Scheme of Govt. of Rajasthan. Dr. Sher Singh, Assistant Regional Director also addressed learners on assignments & projects evaluation scheme, examination process.

### 3. Placement Drive organized at RC Jaipur

A campus placement drive was organized by Regional Centre Jaipur in collaboration with Kotak Mahindra Bank Ltd. on 16.10.2023 at Conference Room, IGNOU Regional Centre, Jaipur. Information about the campus placement drive was given to Passout Graduates of the last three years and enrolled learners of the Master Degree programme through SMS, Emails, website, Facebook, Twitter, WhatsApp group etc. About 38 students showed their interest and responded through the Google Form created.

The interested candidates who visited IGNOU Regional Centre, Jaipur were initially briefed by Dr. Mamta Bhatia, Sr. Regional Director. Dr. Indu Ravi, Assistant Regional Director coordinated the activity. The interview was taken by Mr. RaghavKanoongo and one representative from Kotak Mahindra Bank Ltd. 25 no.of learners attended the interview.









## 4. Online Coordinators Meeting

An Online Meeting of Coordinators of Study Centres under the Regional Centre, Jaipur was organized on 16.10.2023. Dr. Mamta Bhatia, Sr. Regional Director, RC Jaipur welcomed all the coordinators and addressed about activities of RC Jaipur. Dr. Mamta Bhatia emphasized efforts for enhancement of Enrollment in IGNOU programs, extensive use of social media platforms for promotional activities of IGNOU Programmes, Balika Durasth Shiksha Scheme of Govt. of Rajasthan, and disposal of obsolete material.

Dr. Indu Ravi, Assistant Regional Director requested all the coordinators to evaluate the pending assignment and send the award sheet on monthly basis in a lot to the Regional Centre, Jaipur.

Dr. Sher Singh, Assistant Regional Director briefed about examination and various strategies for admission enhancement for July 2023 session.

Dr. Rammurti Meena, Assistant Regional Director also gave a brief report on the admission status of various LSCs for the July 2023 session and also guided them for organizing promotional activities in gram panchayat, local administration level and block level on month-to-month basis.

About 44 participants were present in the meeting. At the end of the meeting issues of the coordinators were discussed and resolved.





Shramdan Activity under Swachhata Hi Sewa Campaign Organized by IGNOU Regional Centre Jammu on 01.10.2023 where officers, staff, coordinators of our Learner Support Centres and students participated and made the event a grand success. The identified site which is adjacent to walkway track and being used by large number of peoples including young, old, teenage and kids for morning and evening walk, has been meticulously cleaned by the attendees and garbage collected in the area of approx 300-400 meters on the road side of the track. Following the segregation, the waste was properly disposed of with the help of the municipal garbage collection vehicle. In addition to waste collection, the participants also swept and cleaned the walking track, ensuring a thorough cleanup of the area. Dust on the footpath and walking track was wiped away, leaving the area visibly cleaner and more pleasant for everyone.

Deputy Mayor, Shri Baldev Singh Billoria was the special Guest and participated with his associates. During his address, he emphasized on the critical need for cleanliness in the city and in daily life and further elaborated the vision of Hon'ble PM Shri Narendra Modi Ji and dream of our father of Nation, Mahatama Gandhi for Swachh Bharat.

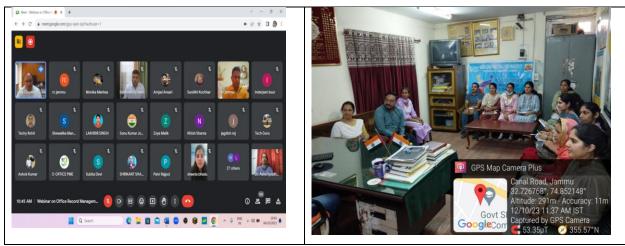
Dr Asha Upadhyay, Assistant Regional Director, IGNOU appreciated and thanks to Deputy Mayor Baldev Singh Ji for his presence, staff, students for active and enthusiastic participation and media person for the coverage of the event and making this event grand success.



Regional Centre Jammu organized a webinar on Office Record Management on 04.10.2023 in which Shri Jay Chanda, Joint Registrar, University of Delhi was the resource person.







IGNOU Regional Centre Jammu organized "Amrit Kalash Yatra" as a part of "Meri Matti Mera Desh". The event was carried out by collecting the mitti and rice in Amrit Kalash on 13 October 2023 in presence of Dr. Sandeep Gupta (Regional Director), Dr. Asha Upadhyay (Assistant Regional Director), Dr. Vikram Singh (Assistant Regional Director), Mr. Tejinder Pal Singh (Deputy Registrar), Mrs. Shweta Bhadu (Assistant Registrar), Mr. Dara Singh (Section Officer) and academic and administrative staff of the Regional Centre.

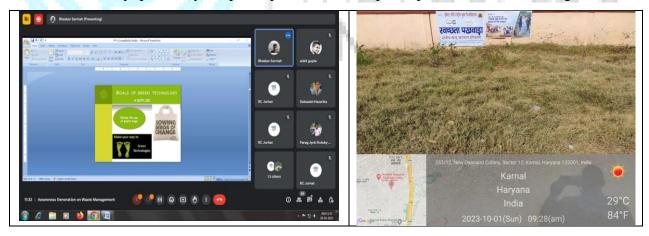


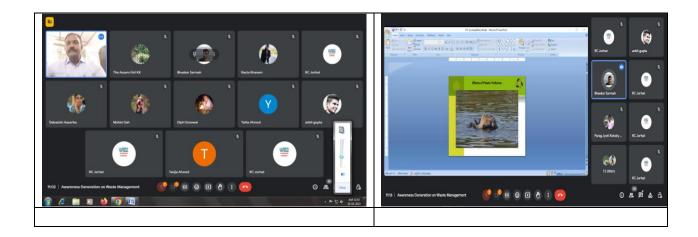
RC Jammu officials and staff taking pledge under the Vigilance Awareness Week on 31.10.2023.



### **Jorhat**

As a part of SWACHHATA – SPECIAL CAMPAIGN 3.0, IGNOU Regional Centres Jorhat, have organized a Webinar on "Awareness Generation on Waste Management" on 20<sup>th</sup> Oct, 2023. The webinar was started at 11.00 AM with the welcome address by Dr. Anil Ch. Borah, Senior Regional Director. Dr. Bhaskar Jyoti Sarmah, Assistant Professor, Dept. of Chemistry, Jorhat Institute of Science and Technology(JIST) was the resource person of the webinar and delivered a talk on the topic and made an online presentation on Clean Particles on Green and Sustainable Future followed by queries by the participants. About 25 participants attended the Google meet.

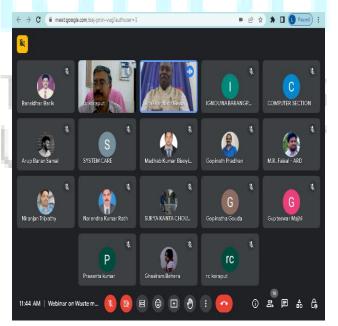




### **Koraput**

1. IGNOU Regional Centre Koraput organised a webinar on "Waste management for neat and clean premises and good environment" on 13<sup>th</sup> Oct 2023 from 11;30 A.M.to 01 PM. Dr Bhaskarnath Biswal, Principal Nabarangpur Collge was the Chief Speaker of the

At programme. the beginning Regional Director Dr B.Rajagopal has given opening address in the The Resource Person webinar. opined that Waste management is the managing of waste by disposal and recycling. Moreover, waste management needs proper techniques keeping in mind the environmental situations. For instance, there are various methods and techniques by which the waste is disposed of. Some



of them are Landfills, Recycling, Composting; etc. The resource person has specifically elaborated on waste management and its explicit necessities in present day context. He explained that there is a good probability that students from any educational background either science, arts or commerce will do well in this professional course as well. Dr Bansidhar Barik, ARD also shared about the important environmental problems facing

- cities in many developing countries. At last Shri Madhab Kumar Bisoyi proposed formal vote of thanks just after the question answer session. All the participants were actively participated in the programme
- 2. Coordinators Meeting conducted on 12-10-2023 at 4.30 pm to review the admission & Re-Registration status as well as the strategies of promotional meetings for July 2023 session. Further a detail discussion conducted regarding various dimensions of Monthly Monitoring Report and also academic counseling sessions. The link of the meeting is: https://meet.google.com/nqq-sgwv-mvg
- 3. Grievance Meeting conducted for the learners of MAEDU programme on 13-10-2023 at 3.30 pm. Around 50 learners participated in the meeting and clarified their doubts pertaining to submission of assignments, Term End examination, Study materials, Dissertation, selection of guide, preparation of proposals etc. The link of the meeting link: https://meet.google.com/kwj-adga-vjg.
- 4. Counselling cum Internship programme conducted for the learners of IGNOU B.Ed Programme 2023 for the learners of IGNOU Study Centre-2161 on 9<sup>th</sup> October, 2023 at 4.30 pm. Detail discussion conducted on different components of internship programme. An interactive session also conducted and clarified their doubts regarding different components of support services. The link of the meeting is: <a href="https://meet.google.com/xvs-otot-ngm">https://meet.google.com/xvs-otot-ngm</a>.
- 5. Orientation programme conducted for the learners of IGNOU B.Ed programme of 2<sup>nd</sup> year for workshop activities on 19<sup>th</sup> October, 2023 at 11.00 am. The programme –in-charge and staff of Study Centre also attended the programmes. Learners clarified their doubts pertaining to report writing and submission of reports pertaining to internship activities. The like of the programme is: https://meet.google.com/yhh-qawj-pdp

### **NOIDA**

Report of the Activities organized by Regional Centre NOIDA during

Vigilance Awareness Week - 2023

In compliance of the directions received from IGNOU HQs, a webinar was organized on the topic "Public Interest Disclosure and Protection of Informer Resolution, 2004 (PIDPI)" during the

campaign period as a precursor to Vigilance Awareness Week – 2023 by IGNOU Regional Centre, NOIDA on 11th October, 2023.

The programme was initiated with the welcome address and introduction of the Resource Person Dr. Mrityunjai Pandey, Principal, Innovative Institute of Law, Greater Noida by Dr. Amit Chaturvedi, Senior Regional Director, IGNOU RC Noida.

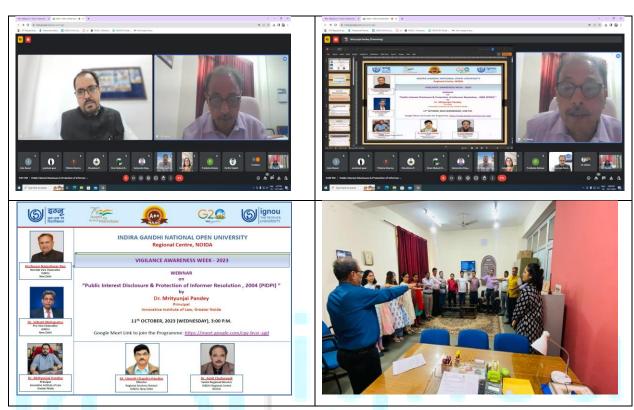
The resource person made a detailed presentation on the topic of the webinar wherein he explained about PIDPI resolution, its various provisions, correct procedure for filing a PIDPI complaint and th common pitfalls/mistakes made by the complainant while filing PIDPI complaints. He also explained the relevance of this resolution in the present times and responded to the queries of the participants.

Then, Dr. M. A. Laskar, Additional Director presented the concluding remarks about the presentation and the event and proposed vote of thanks. The programme was coordinated by Dr. Anjana, Assistant Regional Director.

The lecture was attended by a total of 66 participants including academics and all the staff members of RC NOIDA and from various Regional Centres, Coordinators and academic counselors from different study centres and learners. The programme was organized through the google meet platform and the recording of the lecture has been uploaded at the youtube channel of RC Noida under following URL:

https://www.youtube.com/watch?v=DrZisxehN2U

Further, the Vigilance Awareness Week was observed by IGNOU Regional Centre, Noida from 30<sup>th</sup> October, 2023 to 5<sup>th</sup> November, 2023. On the first day of the week, integrity pledge was administered to all the officials of the University by Hon'ble Vice Chancellor in virtual mode. It was followed by administration of oath to all the staff members of RC Noida by the Senior Regional Director, Dr. Amit Chaturvedi and they were motivated to follow the same in letter and spirit.



Awareness webinar on Record Management under Swachhata Special Campaign 3.0

Date: 30.10.2023 (3 p.m.)

In compliance of the directions received from IGNOU HQs, an awareness webinar was organized on the topic "Record Management under Swachhata Special Campaign 3.0" by IGNOU Regional Centre, NOIDA on 30<sup>th</sup> October, 2023. This webinar was organized by IGNOU Regional Centre, NOIDA as a part of the series of activities conducted under Swachhata – Special Campaign 3.0. The lecture was delivered by Sh. RAM PRASAD LAL, Retired Scientist-E, Finance Officer and Director (Budget & Planning), Antarctic Expedition Leader, India Meteorological Department, Ministry of Earth Sciences, Government of India.

The programme was initiated with the welcome address and introduction of the Resource Person by Dr. Amit Chaturvedi, Senior Regional Director, IGNOU RC Noida.

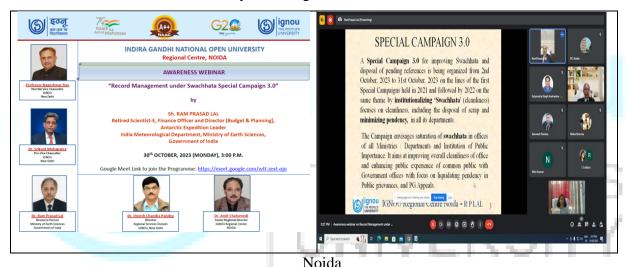
The resource person made a detailed presentation on the topic of the webinar wherein he explained about various aspects related to Record Management in Government Office with special emphasis on record movement process, e-file management system and electronic record creation.

Then, Dr. Siran Mukerji, Additional Director presented the concluding remarks focusing upon the physical and e-record management process with regard to IGNOU. The programme was coordinated by Dr. Anjana, Assistant Regional Director.

The lecture was attended by a total of 39 participants including academics and all the staff members of RC NOIDA and from various Regional Centres, Coordinators and academic counselors from different study centres and learners. The programme was organized through the google meet platform and the recording of the lecture has been uploaded at the youtube channel of RC Noida under following URL:

### https://youtu.be/xPe5sxu\_UvI

Select few screenshots of the activity are being shared as follows:



Report of Activities organized by Regional Centre NOIDA (RC) under Unnat Bharat Abhiyan

"Ministry of Human Resource Development has launched the *Unnat Bharat Abhiyan* Scheme on 11<sup>th</sup> November 2014, to bring transformational change in rural development process by leveraging knowledge institutions to contribute in building the architecture of an Inclusive India". IGNOU and its regional centres have a pivotal role top lay in addressing the development challenges of rural India through technological interventions for improving educational standards. As a part of the effort in this direction, RC NOIDA has initiated the following steps: Brief History of the Activities:-

• AVillagehasbeenidentified: VillageBhatianainDistrictHapur(U.P.).

- Recently avisitwasundertakentoBhatianaon20<sup>th</sup>October 2023byRCAcademics in order to determine possibilities of implementing various activities under this scheme in this village.
- A Consent Letter from Gram Pradhan was received to conduct IGNOU Activities in the village in the year 2015.
- An educational awareness camp at Bhatiana was organized on 20 October 2023 at 20<sup>th</sup>October 2023 at Purva Madhyamik Vidyalaya, Bhatiana, Hapurin which student has been trained to learn proper reading and writing Hindi and English language and literature in order to improve their communication skills and fluency of language to create a supportive learning environment. The students have also educated about their learning goals life skills plans to achieve the good marks and sound health.
- A campaign for Swachheta Hi Seva also organized and students have participated in the campaign.
- The students were also informed about the Plastic Free Village Campaign in the awareness camp.
- The IGNOU RC Noida staff asked the students to keep the village clean and plant more tree in around the village.

The UBA Campaign concluded with National Anthem.



Regional Director addressing the villagers during Education Camp



Educational awareness and distribution of stationary



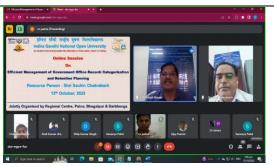
Education Camp at Village Bhatiana, District Hapur

### Patna, Darbhanga and Bhagalpur

Webinar On Eco-Ethical Approach to Waste Management in Indian Perspective

IGNOU Regional Centres Bhagalpur, Darbhanga and Patna jointly organized an online Webinar on ECO-ETHICAL APPROACH TO WASTE MANAGEMENT IN INDIAN PERSPECTIVE through Google meet at 3 pm on 19th of October 2023 under the Special Swachhata Campaign 3.0 of Govt of India. Dr. Satya Prakash Mehra, State Coordinator, CIFOR-ICRAF ASIA Continental Program, Centre for International Forestry Research and World Agroforestry, Rajasthan Agriculture Research Institute, SKNAU, JOBNER, Durgappura, Jaipur was the Resource Person on this occasion. He shared his insights and experiences mainly on the comprehensive agenda which covered key topics including waste reduction, recycling, waste to energy, and circular economy principles. Dr Deeksha Dave from School of SOITS joined the Webinar as a Special Invitee and addressed the participants. DR Shailini Dixit, ARD coordinated the activities for the webinar. The webinar was held online through Google Meet with the link https://meet.google.com/nao-emup-haa





Webinar - on "Safe Environment for Sustainable Future: Vision 2047

IGNOU Regional Centre, Darbhanga in collaboration with Regional Centre, Patna and Regional Centre, Bhagalpur organized an online webinar on "Safe Environment for Sustainable Future: Vision 2047" at 4:00 PM on 26th October, 2023 through Google Meet. Prof (Dr.) Anil K Gupta, Head, ECDRM, National Institute of Disaster Management, Govt. of India, New Delhi was the Resource Person on this occasion. All the students and academic counselors from across the region participated in this webinar. Total participants were almost 150 in number.

JOINING LINK: <a href="https://meet.google.com/vmz-zjrb-ihn">https://meet.google.com/vmz-zjrb-ihn</a>

E-Certificates were issued to all the participants who attended the webinar and submitted their attendance through Google form.



Organisation of Orientation Programme for Acadmeic Counsellors

An Online Orientation Programme for Academic Counsellors on Effective Online Teaching was jointly organised through Google Meetn (<a href="https://meet.google.com/tvf-jubb-rgh">https://meet.google.com/tvf-jubb-rgh</a> ) from 4 pm today(27.10.2023 by the Regional Centres Bhagalpur, Darbhnaga and Patna. Dr Shalini, ARD, Regional Centre, Patna was the Resource Person for this session and

shared her views regarding the different technical and theoretical aspects of online teaching and the startegies that one could use to make online teaching effective. More than 80 acadmeic counsellors from all the three Regional Centres participated in this programme.

Participation of Dr Abhilash Nayak, RD in the Gaon Ghar Programme of Doordarshan

The Regional Director Dr Abhilash Nayak participated in the Ghar Programme of Doordarshan and discussed the initiatives, achievements, programmes and facilities of the University and the regional Centre for the benefit of the rural people. The programme was reocrded on 8<sup>th</sup> Ocotber 2023 and was telecast on 13.10.2023.



Participation of Dr Shailini Dixit, ARD in International conference

Dr Shalini Dixit presented a paper on "Impact of Asoka in Dissemination of Buddhism in Historical context" at the Internaitonal Conference on *The Tenets of Buddha Dhamma and Global Well-being: Nature, Significance and Applicability* at Gautama Buddha University, 28<sup>th</sup>-30<sup>th</sup> October 2023, Greater Noida, U.P. India.

 $\underline{https://www.youtube.com/live/TaBHOAjcz88?si=RFysXwlixrpwVvHh}$ 



Taking the Oath for Meri Mitti, Mera Desh

On 27<sup>th</sup> of October 2023, all the staff of the Regional Centre and Regional Evaluation Centre took the soil of the place of sacrifice of Satmurti(The Seven Martyrs) and pledgeed to make India Self-Reliant by 2047, celebrate our heritage, strengthen unity and respect those who protect the country and perform the duties of a citizen. They also planted trees inside the premises to make the campus clean and green.



Taking the Pledge for the Promotion of Khadi Mahotsav

On 27<sup>th</sup> of October 2023, all the staff of the Regional Centre and Regional Evaluation Centre took the pledge to wear Khadi and promote the use of Khadi among their friends and colleagues.



Taking the Pledge on the National Unity Day

On 31<sup>st</sup> October 2023, all the staff of the regional Centre and Regional Evaluation Centre took the pledge to protect the unity and integrity of the country. Honourable Vice Chancellor adminsitered the oath to the staff.

#### Raipur

Report of the Vigilance Awareness Meeting organized at Regional Centre Raipur on 30.10.2023 As per the instructions of the RSD the Regional Centre Raipur and staff attend the online meeting at 10.50am and in this meeting Honorable Vice Chancellor Sir Prof. Nageshwar Rao administered the oath of affirmation to all the staff of the Regional Centres to be vigilant about corruption and not to allow corruption to be involved in any Regional Centre at the same time all the staff should be transparent and clean and make the society corruption free.





### Ranchi



LSC functionaries participated in the Shram Dan activities organized on 1<sup>st</sup> Oct 2023 under Swachhata Campaign 2023 at their respective LSCs.

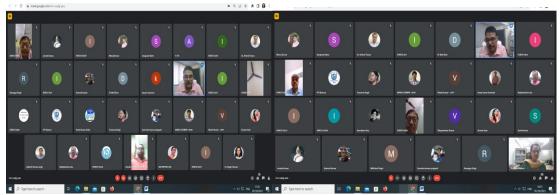
## Promotional meeting

Conducted an offline Promotional meeting on 02.10.2023 at Sekh Sahid B.Ed College, Ranchi.Total numbers of participants 65.




# Coordinators' Meeting (05.10.2023)

An Online Coordinators' Meeting was organized on 05.10.2023 by the RC.



Pledge of Vigilance Awareness Week (30.10.203)

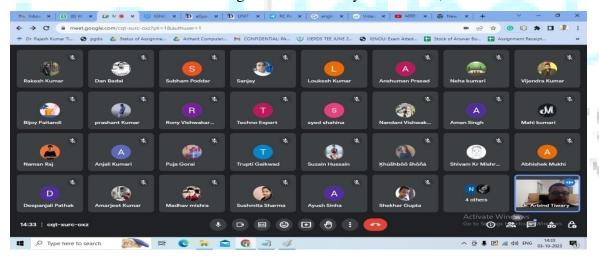


Pledge of National Unity Day (31.10.203)

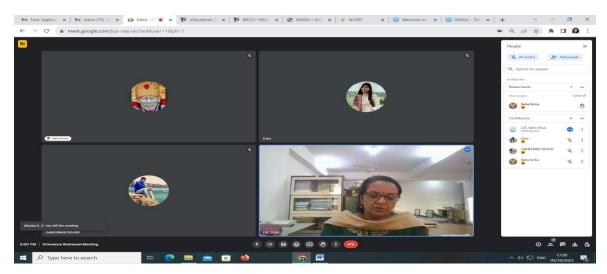


Conducted 05 Grievance Redressal Meetings Online

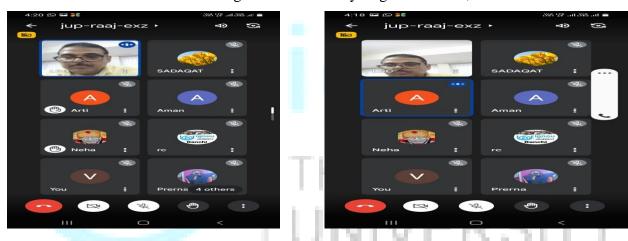
Online Grievance Redressal Meeting on 03.10.2023 by LSC 0534P, Ranchi



Online Grievance Redressal Meeting on 05.10.2023 by Regional Centre, Ranchi



Online Grievance Redressal Meeting on 12.10.2023 by Regional Centre, Ranchi



Online Grievance Redressal Meeting on 19.10.2023 by Regional Centre, Ranchi



Online Grievance Redressal Meeting on 29.10.2023 by LSC 0534P, Ranchi



Brainstorming Session on Online Academic Counselling (08.10.2023)



Virtual Talk on Mental Health: What we need to know (10.10.2023)



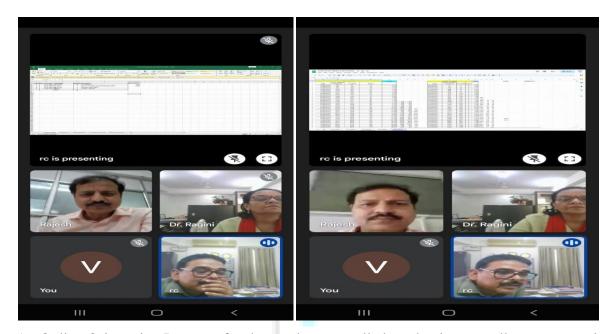
Virtual Talk - Sound Record Management Practices (11.10.2023)



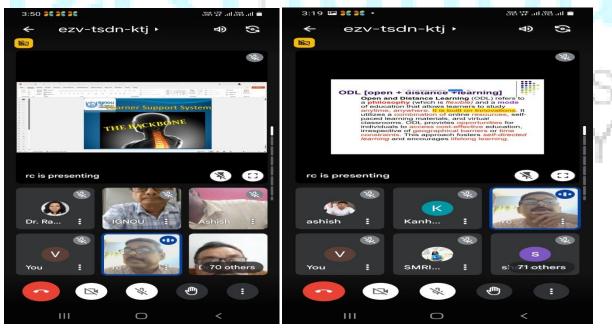
A Virtual Talk on National Innovation Day (15.10.2023)



meeting of the Local Purchase Committee organized on 17.10.2023 to finalize the reserve price for the e-waste, other waste-materials available at the RC which are to be disposed of during Special Campaign 3.0. In addition to this, the staff car is to be condemned for sale through MSTC.



An Online Orientation Program for the newly empanelled academic counsellorswas organized on 27th Oct 2023. 79 academic counsellors participated in it.



IGNOU Regional Centre, Ranchi participated in thethree-dayMultimedia/Photo exhibition awareness Program Organized by Central Bureau of Communication from 31.10.2023 to 02.11.2023



B.Ed Workshop at LSC 32051



### Srinagar

Theme of Webinar - Solid Waste Management: Issues and Challenges

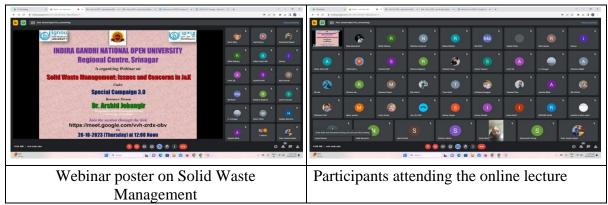
Date - 20.10.2023

Name of Resource Person - Dr. Arshid Hussain, Associate Professor, Deptt. of Env. Science,
University of Kashmir

No. of Participants - 138

Brief report-

The webinar was organized by the RC keeping in view the issues confronted regarding management of the solid waste generated by the offices and houses. The issues and the solution to tackle the solid waste in a scientific manner were discussed by the expert. The webinar was attended by huge number of IGNOU students and staff members from the RC. Q/A session was held at the end of the session which was duly address by the expert.



Theme of Webinar – Special session for the specially Abled Learners

Date - 30.10.2023

Name of Resource Person - Dr. Shahnawaz Ahmad Dar, RD Srinagar

No. of Participants - 67

Brief report-

A session was organized for the specially abled Learners enrolled under RC Srinagar in different programmes to aware them regarding the student support services available to them and the different activities conducted by the IGNOU & RC Srinagar

#### **Varanasi**

Report regarding Face-to-Face Induction meetings for July 2023 session at LSCs

For the Fresh students of July 2023 admission session face to face Induction meetings organized at LSCs under Regional Centre Varanasi. Academics of Regional Centre Varanasi attended these induction meetings. Regional Director Dr. U. N. Tripathi attended Induction meetings at Microtek College of Management, Varanasi (48012), Faculty of Social Science BHU Varanasi (48056). In these meetings Dr. U. N. Tripathi, Regional Director briefed all activities like assignment submission, counseling classes, examination, Re-registration, and SLM related information to the learners and also gave advised all students to follow the Social media accounts of IGNOU Headquarter and RC and also to visit Regional Centre website regularly for latest information.



IGNOU LSC(R) 48056, Faculty of Social Science, BHU, Varanasi on 08.10.2023



IGNOU LSC(R) 48012, Microtek College of Management, Varanasi on 14.10.2023



IGNOU LSC(R) 48022, Arya Mahila PG College, Chetganj, Varanasi on 28.10.2023



राष्ट्रीय मुक्त विश्वविद्यालय (इग्नू) के आर्य महिला पीजी कॉलेज स्थित अध्ययन केन्द्र में शनिवार को नव प्रवेशित छात्रों के परिचय सभा का आयोजन हुआ। इग्नृ क्षेत्रीय केन्द्र के सहायक निदेशक डा.संजय कुमार ने कहा कि इन्न् गुणवत्तापूर्ण शिक्षा उपलब्ध कराने का

आर्य महिला पीजी कॉलेज स्थित केन्द्र में नवप्रवेशी छात्रों की परिचय सभा

प्रमुख केन्द्र बन चुका है।

उन्होंने कहा कि इंग्नू के स्थापना वर्ष 1987 से ही दरस्थ शिक्षा को प्रोत्साहित करता आया है। केन्द्र के समन्वयक डा. कौशलेन्द्र सिंह ने कहा कि इन्नू के लचीले प्रवेश नियम, अंतर्राष्ट्रीय क्षेत्राधिकार, कार्यक्रमों के माड्यलर उपागम एवं आधुनिक शिक्षा पद्धति



कि जून और दिसम्बर माह में सत्रांत परीक्षा का आयोजन वर्ष में दो बार होता है। सत्रांत परीक्षा में बैठने से पूर्व निश्चित समयावधि के भीतर छात्रों को सत्तीय कार्य अपने अध्ययन केन्द्र में जमा कराना अनिवार्य है। कार्यक्रम की अध्यक्षता करते हुए कॉलेज की प्राचार्य प्रो.रचना दूबे ने बताया कि इन्नू अध्ययन केन्द्र जुड़ी सारी जानकारी साझा की।

प्रजित्हालय की नियमित लागां भी दान के छह माह के सर्टिफिकेट कोर्स में पंजीकृत होकर लाभावित हो रही है। कार्यक्रम में ही अध्ययन केन्द्र की काउंसलर डा. मीना सिंह, डा. विभा सिंह, डा. प्रिया यादव एवं डा चंचला सिंह ने छात्रों के साथ पाठ्यक्रमो से

## इग्नु की ऑनलाइन सुविधाओं के बाबत दी गयी जानकारियां

सभा के दौरान बताया कि गाँधी राष्ट्रीय मुक्त रिवविद्यालय (इन्न्) की महत्वपूर्ण ता इसकी लचीले प्रवेश नियम, ष्ट्रीय क्षेत्राधिकार, कार्यक्रमों

वद्यार्थियों को अपने सन्नीय कार्य को

मीना सिंह, डॉ. विभा सिंह, डॉ. प्रिया बादव और डॉ. चंचला सिंह ने पादवक्रमों के संबंध में सलाहकार कक्षाओं, मंत्रीय कार्य, संत्रात परीक्ष संबंधित जानकारियों को विस्तार से

केन्द्र से आस-पास के लान जुड़कर -लाभ उठा रहे हैं, यहाँ बहुत सारे रोजगार पाट्यक्रम चल खे है साथ ही हमारे महाविद्यालय की नियमित छात्राएँ भी इन्तू के छ माह के सर्टिफिकेट कार्यक्रमों में पंजीकृत पवापिया के उपने पाने पाने कि निर्माण छात्रीय है। दुन के मात्र के अपने अध्ययन केन्द्र पर जान करना ना टिफिक्ट कार्जकमें में पंजीकृत अनिवार्य होता है। उन्होंने इन्तू की होकर लाभान्तित हो रही है। कार्यक्रम ऑनलहुन मुविधाओं के बारे में का संचालन एवं धन्यवाद ज्ञापन डॉ.

# इग्नू के नव प्रवेशित छात्रों की परिचय सभा

गुणवत्नापूर्ण शिक्षा सुलभ कराना इग्नू का उद्देश्य





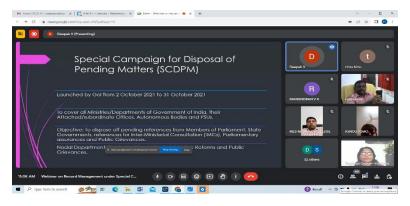


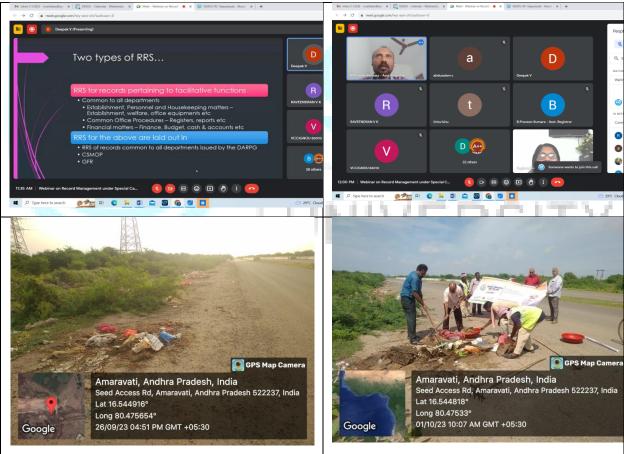
#### Vatakara

Report of the Webinar on Records Management held as part of activities of Special Campaign

The Regional Centre Vatakara organised a Webinar on Records Management under Special Campaign 3.0 on 11 October 2023, 11.00 am. The programme was scheduled as part of the activities planned by the Regional Centre in connection with the ongoing Special Campaign 3.0 in October 2023. The Webinar began with the address by Dr.Sindhu P Nair, Regional Director who welcomed the Resource person and participants and also briefed about the Special Campaign 3.0 and activities being under taken by the Regional Centre. The Resource person for the Webinar was Sh. Deepak Viswananthan, Senior Audit Officer, Indian Audit and Accounts Department, Govt. of India. The Resource person gave a very interesting and lucid presentation about the topic covering the various aspects of Records Management. He presented the objective of the Special Campaign for disposal of Pending matters launched by the Government of India as well as the activities envisaged under the Special campaign. The need for Records Management, the enabling

Act and the role of National Archives of India was also explained. The aspect of Record Retention Schedules and the types of Record Retention schedule, namely, pertaining to facilitative functions and substantive functions was also discussed.





Some of the participants also interacted and shared their views. The Vote of Thanks was proposed by Sh.Praveen Kumara, Deputy Registrar. The programme was attended by 46 participants including the staff of Regional Centre Vatakara, officials of other Regional Centres, Coordinators

of Learner Support Center Coordinators as well as other functionaries of the Learner Support Centres.







S.NO.	Name of Regional Center	Regular Staff Salary	Daily Wage payment	Security	Building Rent	Travel and hiring of taxi	Meeting/ workshop/Orientation Programme etc	Printing / Publicity	LSC/PSC/SSC Payments (Salary of Part Time functionaries)	LSC/PSC/SSC Payments (Counselling, Assignment Evaluation, Practical's etc)	Other Expenditure	Total Expenditure
1	Agartala	908570	156200	23664	0	0	0	0	593160	632834	125048	2439476
2	Ahmedabad	1345131	39588	84888	0	9408	0	0	517644	23100	83455	2103214
3	Aizwal	955980	157910	0	49500	0	0	0	620620	290017	52306	2126333
4	Aligarh	0	0	0	0	0	0	0	0	0	0	0
5	Angul	266143	2300	0	0	0	0	0	233310	260125	567194	1329072
6	Bangalore	2383463	113371	41252	264173	30217	0	3200	1726560	286050	182043	5030329
7	Bhagalpur	827461	88201	0	0	0	0	0	187575	89257	558888	1751382
8	Bhopal	2090361	229755	234054	0	0	0	0	328570	98391	1786395	4767526
9	Bhubaneswar	1858184	293675	174792	0	19791	54945	200	514910	254328	217227	3388052
10	Bijapur	442737	118773	0	0	1450	0	0	319000	73600	32635	988195
11	Chandigarh	2023428	74895	0	0	300	0	0	0	1700770	35323	3834716
12	Chennai	1359214	12142	69494	119794	5934	0	0	168710	0	90828	1826116
13	Cochin	1867520	0	229137	0	0	0	0	0	577596	619833	3294086
14	Darbhanga	516041	0	0	0	4400	0	15900	184890	172846	961129	1855206
15	Dehradun	1719868	99575	0	0	0	0	708	1010753	402562	102092	3335558
16	Delhi-1	2210033	1192958	0	0	39290	0	229605	1154989	2739938	3633269	11200082
17	Delhi-2	2961332	1108988	0	1062000	11082	0	0	1672709	11284436	17158556	35259103
18	Delhi-3	1399332	1241741	0	0	13437	0	0	1113121	52845	480926	4301402
19	Deoghar	759163	19935	51150	181418	576	0	584	0	74363	34256	1121445
20	Gangtok	693486	94462	33516	117000	8600	25340	600	369781	698781	698946	2740512
21	Guwahati	1350372	201878	87466	270000	2170	0	0	540710	295727	65590	2813913
22	Hyderabad	1818218	111658	55016	0	0	0	0	429937	15730	651358	3081917
23	Imphal	1027196	54020	0	0	0	0	0	255420	95610	804511	2236757
24	Itanagar	466244	536338	46254	0	11400	0	9150	126500	1003249	215887	2415022
25	Jabalpur	1307351	161662	129372	0	0	0	0	71960	482988	2425032	4578365
26	Jaipur	2086609	164199	171624	0	9985	0	40639	0	450688	246900	3170644
27	Jammu	856833	562333	115194	47310	28846	0	0	2351088	350597	64121	4376322
28	Jodhpur	0	0	0	0	0	0	0	0	0	0	0
29	Jorhat	622747	274677	0	0	0	2460	9463	1206527	296697	168509	2581080
30	Karnal	1201666	92016	142930	0	0	0	0	2601370	6188803	236107	10462892
31	Khanna	863028	223747	0	0	0	0	0	1814830	427920	747775	4077300
32	Kohima	726463	44202	0	0	3150	0	6341	417890	74806	890006	2162858
33	Kolkata	2272378	383146	0	0	3100	0	0	961876	587251	4672251	8880002
34	Koraput	1036203	145808	45483	5010	0	0	9555	0	167237	737596	2146892
35	Lucknow	2469841	157970	85584	0	29029	0	11400	1650060	1013271	954735	6371890
36	Madurai	1255102	62682	55991	0	10787	0	0	231080	0	143675	1759317
37	Mumbai	647210	0	0	292941	2800	0	0	1016560	181969	60034	2201514
38	Nagpur	1076712	0	51143	0	0	340	0	310676	1016609	1755954	4211434
39	NOIDA	2558885	508396	0	206450	9391	0	0	1234222	3861138	1845951	10224433
40	Panaji	784259	154092	135919	147828	1900	12000	0	0	22165	26426	1284589
41	Patna	2319994	91836	24102	0	7180	0	64224	963862	2968197	504483	6943878
42	Port Blair	861579	145483	0	9028	0	0	0	88210	15371	217322	1336993

43	Pune	1520787	122678	0	375226	0	0	0	0	256535	366131	2641357
44	Raghunathganj	0	0	0	0	0	0	0	0	0	0	0
45	Raipur	2292456	207872	58686	0	0	0	0	198672	1638183	819125	5214994
46	Rajkot	531816	137435	0	0	18550	0	0	157830	14598	411909	1272138
47	Ranchi	1529237	243243	101136	205900	3116	0	19798	1548309	411089	3115089	7176917
48	Saharsa	688380	162698	0	0	11294	0	0	953320	1032106	699331	3547129
49	Shillong	1616482	132686	62190	0	0	2290	0	0	194985	1961131	3969764
50	Shimla	989774	305978	50331	257316	13200	0	26422	1951856	837374	239194	4671445
51	Siliguri	633224	0	0	0	0	0	0	0	0	30205	663429
52	Srinagar	431887	432233	27781	600000	61667	0	17100	1406650	6621283	148426	9747027
53	Trivandrum	1038876	7136	0	154427	0	0	0	0	31229	518540	1750208
54	Varanasi	1051944	0	0	0	0	0	0	0	0	92814	1144758
55	Vatakara	589150	195080	0	29850	0	0	0	671858	647592	87596	2221126
56	Vijayawada	991690	118101	56888	0	0	0	0	225540	0	39306	1431525
57	Vishakhapatnam	743071	44266	0	95112	1793	0	0	122101	108638	66881	1181862
Total		68845111	11230018	2445037	4490283	373843	97375	464889	34225216	51021474	53450250	226643496

